
## Cavalier Football Yearbook 2005



## **Pigskin Preview**

# Another loaded team for Reed, Coldwater

By GARY R. RASBERRY grasberry@dailystandard.com

COLDWATER — Although sometimes it's hard to see through his calm stoic demeanor that has been his trademark, John Reed is excited about the upcoming season.

After all, the longtime Coldwater coach has seen his teams go 58-10 since 2000 and have had two 10-0 regular seasons to go with three Midwest Athletic Conference titles.

When asked about how he sums up how the Cavaliers are looking going into the season opener, a smile began to grow wide.

"I think what has helped us with the depth we have (88 players on the roster this season) is we're getting a great turnout in the offseason for lifting. If kids aren't in basketball, wrestling, or swimming (in the winter) or playing baseball or running track (in the spring), they're in the weight room,' said Reed, who has 103 wins as Coldwater coach, six short of the record 109 held by Paul Ponzuric. "The bar has been set so high, they better be in the weight room."

An experienced quarterback, talented receivers and one of the most stifling defenses in the state are back this season for Reed starting his 11th year as mentor of the Cavaliers' program.


#### **OFFENSE**

Steve Borger blossomed as

the season wore on last vear as the quarterback for the team. Replacing a long line of Hoyngs Kyle, first then Kevin and finally Alex Borger



Borger



### 2005 Coldwater Football


passed for 1.535 yards in the regular season and passed for another 768 yards in four postseason games.

Now, a little bigger, more experienced and stronger, Borger is better — not just on the field, but in the film room.

"The thing I'm most excited about is how he immersed himself in watching tape and trying to find ways to be a better quarterback," said Reed. "He will be an altogether different quarterback than he was last year simply because of his offseason preparation. He has done the thing all the other great quarterbacks before him have done. That's what people don't see."

The receiving game took a hit with All-District first teamer Craig Wellman graduating, but as has been the case, depth has shown brightly on that position. The Cavalier coaches believe they have nine or 10 players that could play the spot. The front runners to start

in the fourreceiver set are Brady Geier (6-0,164. Sr.), Justin Kahlig (5-8, 145, Sr.), Rvan Geier (6-1,171, Soph.), Matt Hoyng (5-9, 158, Jr.) and Devin



B. Geier

Swartzel (6-2, 180, Sr.). The tight end position will see Brian Brunswick (6-5, 185, Sr.) and

Gaston Pleiman (6-5, 194. Sr.) batting for time.

"It does create great competition, but it also creates defensive problems," said Reed "There's not



Kahlig

just one go-to guy. Whoever the four we'll have out there, those four have the ability to be a big playmaker. When Steve looks at the defense, he won't have to say 'Well, they took away my number-one receiver.' It just doesn't work that way in our offense." The Cavs

also worked more out of a traditional offense last season, emphasizing the running of Ross Homan (809 yards. 18 rushing touchdowns). The Cavaliers



Homan

will look to either Doug Kahlig (6-0, 174, Jr.) or Tyler Kunk (5-9, 182, So.) to take over the fullback spot, a key spot considering that the player is almost a sixth lineman in blocking schemes.

One line spot is set in stone with P a u l Matthewson (6-2, 234, Sr.) holding down the left tackle spot. Adam Berger (5-8, 183, Jr.) and Mike Rengers (6-5,



Matthewson

238, Jr.) are in the battle for right tackle position. Batting for a guard spot will be Tylor Muhlenkamp (6-1, 206, Jr.), Lucas Homan (6-1, 186, Jr.), Josh Pax (5-11, 220, Jr.) and Adam Geire (5-10, 182, Sr.). The center battle will feature Ryan Hoyng (6-1, 215, Jr.) and Gavin Bettinger (5-6, 205, Jr.) DEFENSE

The 4-4 defense outlined by Tim Hoyng has ranked among the best around northwest

See COLDWATER, page 5

## Coldwater

(Continued from page 4)

Ohio and has proven to be very versatile adjusting from Kenton's five-wide formations to the Versailles full-house backfield.

"Last year, we prepared for Kenton in their five-wide and they came out with two tight ends and tried to run the ball," said Reed. "After a period of adjustment, we were able to, because of the fact that we see so many different looks in the league itself, adjust. It's not going to throw us off."

The anchor of the defense continues to be Ohio State signee and All-Ohio linebacker, Ross Homan.

Homan (6-1, 235, Sr.), a twotime All-Ohioan at linebacker went over 200 tackles for the

s e c o n d straight year and forced many teams to try and focus all their energy finding him.

That in turn, allowed others to wreak their havoc, Cody Muhlenkamp (5-11, 177, Sr.) had over 100 tackles last season and iunior Joe Wermert (6-1, 185, Jr.) was solid as sophomore. Ryan

Geier will



Muhlenkamp



R. Geier



John Reed

11th year as Coldwater head coach

ı			5 1 1 1
	Year	Team	Record
	1995	Coldwater	10-3
	1996	Coldwater	7-3
	1997	Coldwater	8-3
	1998	Coldwater	11-3
-	1999	Coldwater	9-4
-	2000	Coldwater	12-3
	2001	Coldwater	11-3
I	2002	Coldwater	11-1
	2003	Coldwater	11-2
	2004	Coldwater	13-1
	Totals	= 1	103-26

6 MAC Titles (3 with Parkway, 3 with Coldwater
8 Playoff Appearances

look to replace Ryan Gerlach in the other o u t s i de backer spot of the 44 defense.

The front wall lost key players with t a c k l e s Aron Castle and Mark



Pleiman

Heinl and end Nick Rengers graduated. Pleiman and Brunswick will man the ends while Trent Post (5-6, 174, Sr.) will look to line up inside. Trent Dues (6-0, 247, Jr.) is among those in the running for the other spot at tackle.

While Wellman's defensive backfield play will be missed,

Brady Geier returns after picking off four passes in the regular season and will play a corner.

The unit will still be heavy on willing play-



**Brunswick** 

ers to handle wideout duties.

Matt Hoyng and Cory Klenke (6-0, 168, Fr.) are in the running for the safety spot with Trevor Stromblad (5-10, 151, Sr.) and Justin Kahlig at the other corner

SPECIAL TEAMS

The team will miss the punting of Rengers, who earned two first team All-District nods as one of the premier pinpoint punters in the area, averaging 36.7 yards a boot last season.

Brady Geier will handle the chores this season while Stromblad will handle the point-after, field goals and kickoff chores for a third straight season.

In addition to his defensive prowess, Homan is also an explosive special teams performer and he will be joined by Geier to help return kickoffs.

**OUTLOOK** 

Reed cannot wait for opening night.

"We're so tired of practicing and hitting one other," said Reed. "We can't wait to get out and play on Friday nights. I think we're way ahead, and I'm not comparing it to other years, but we're working on things already a lot of teams haven't had the chance to work on because

2005 Coldwater Roster Name 55 Cody Muhlenkamp Brady Geier 6-0 164 DB/WR 56 Lucas Homan 186 Mario de la Rosa 5-6 115 Adam Berger 57 5-8 183 Zach Kaup 5-11 161 DB/WR 57 Nathan Schmitz 5-10 154 E/WR 9 Matt Hoyng 5-9 158 DRAVR 11 Matt Gruss 6-0 201 T/C 10 Ryan Geier 6-1 171 OLBAYR Tylor Muhlenkamp OLB/G 6-1 206 Nick Eilerman 6-0 137 DB/WR Kurt Schlarman 5-11 162 F/T Trevor Stromblad 5-10 151 DB/OB Alex Dues 5-7 T/G 191 Justin Kahlin 5-8 145 DRMR 61 Trey Post 5-7 145 OLB/G 9 Jason Grieshop 5-6 122 FMR Gavin Bettinger 5-6 205 T/C Sam Slavik 6-2 174 OLB/OB 63 Ryan Hoyng 6-1 215 E/C Cory Klenke 6-0 168 DB/QB Kelvin Bruns 5-6 163 LB/G 10 Steve Borger 6-2 169 DRIOR Trent Post 174 T/G 12 5-6 Corey Kuether 5-5 109 DRAVE 65 Daniel Stalder 6-0 197 TЛ 9 Devin Swartzel 6-2 180 DBWR Adam Geire 182 12 5-10 OLB/G Justin Goubeaux 6-1 161 DB/OB 10 66 Trevor Robbins 6-0 202 T/G Brian Brunswick 6-5 185 F/TF 67 Jordyn Sweigart 5-8 225 Τ/Т 10 KC Glbbs 5-9 150 OLB/RB Adam Schrover 6-1 204 E/G 12 Tyler Kunk 5-9 182 OLB/RB 68 Craio Homan 5-11 222 T/T 9 Tyler Gray 5-10 145 DB/WR Scott Behm 5-11 233 E/G 12 Dusty Rutschilling 5-8 157 OLBAVE 70 Ray Brunswick 6-1 269 Т/Τ 9 23 Mitch Giere 5-7 117 **OLB/WR** Trent Dues 6-0 247 T/G 11 24 Joe Thomas 5-11 137 OLBAVR Grea Kleinhenz 5-11 190 T/G 10 Ross Homan 6-1 235 LB/RB Josh Pax 5-11 220 E/G Tony Harlamert 28 5-11 158 I R/RR Paul Matthewson 234 Т/Т 6-2 12 29 Joe Easterlin 5-7 138 LB/RB Jeremy Jansen 5-8 Т/Т 175 30 Trent Muhlenkamp 5-5 133 I R/RR Craia Hibner 5-11 170 E/G Zach Siefring 5-6 129 DB/WR Ross Forsthoefel 5-7 151 T/G 32 Dylan Gillis 5-7 144 LB/RB T/G 77/79Grea Roessner 5-6 169 33 Joe Wermert 6-1 185 LB/RB Kyle Ahrens 5-11 165 Т/Τ 10 34 Adam Homan 6-1 233 79 Justin Hoening 225 6-1 T/T 10 35 Brian Gaerke 5-10 132 DR/RR 79 Matt Wynk 5-9 236 T/G 35 Mark Steinbrunner 5-10 156 OLB/TE 12 80 Brad Wood 5-9 133 DB/WR 36 Justin Bruns 5.9 157 LR/RR Dan Pohl 40 Nathan Bruggeman 81 6-0 162 DBAVR 5-11 172 10 42 Doug Kahlig OLB/RB Gaston Pleiman 6-5 194 E/TE 12 6-0 174 11 Drew Bruggeman 5-7 116 43 Kyle Dues 6-0 177 LB/FB DBAVR 44 Brock Pleiman 179 OLB/TE Airek Rodriauez 6-1 161 OLBATE 6-0 45 Kameron McCarty 146 LB/FB Adam Hoying 170 LB/TE 48 Aaron Gilliland 185 84 Nick Selhorst 100 DB/WR 6-3 E/TE 5-3 50 Brar Miller 6-0 139 DB/C Kent Jansen 6-1 146 EWR 51 Spencer Heint 161 5-5 T/G 10 Dane Gaerke 5-10 147 DBAVA 52 Mike Rengers 6-5 238 T/T 11 Dean Howell 6-2 180 OLB/TE 53 Matt Pohl 6-0 206 T/T 12 Keith Schoenherr 6-1 180 T/G 54 Derric Bruns 5-11 219 T/G 89 Justin Gray 5-9 143 DB/WR

we've been here for 10 years and starting 11."

Reed gives plenty of credit to the other coaches — Hoyng, Randy Wright, Jason Hemmelgarn, Chip Otten, Jerry Kanney and Thad Forsthoefel.

"There are seven head coaches here," said Reed. "I have the title, but they have their own head coaching responsibilities, and I love it. They are so good at what they do. I don't have to worry what Randy is doing with the tackles. He's forgotten more about defensive tackles than I will know. I'm just really blessed."

### 2005 Schedule

FOOTBALL
August
26 Kenton
Spetember
2 Marion Local
9 at New Bremen

16 at Dublin Jerome

23 St. Henry

30 at Parkway

October

7 Minster14 at Versailles

21 Fort Recovery 29 at St. John's



#### 2005 Coldwater Cavalier Football

MAC Champions
Division IV AP Poll Champions
Division IV Region 14 Champions
Division IV State Champions





#### Offense:

- Ross Homan rushed for 1395 yards on 216 attempts for a 6.5 yards per carry average and 26 touchdowns.
- Steve Borger completed 166 of 241 passes (69%) for 2651 yards and 29 touchdowns with only 3 interceptions. His QB rating was 198.5 (NCAA calculation).
- 12 different receivers caught passes from Coldwater quarterbacks.
- Brady Geier had 49 receptions for 870 yards for 17.8 yards per catch and 14 touchdowns.

#### Defense:

- Coldwater allowed only 87 points this season.
- Coldwater held their five playoff opponents to 3 points and allowed only 547 total yards.
- Coldwater allowed 173 yards total offense per game this season.
- Coldwater shut out 6 of their 15 opponents.
- Coldwater owned a + 25 turnover margin.
- Eight Coldwater defenders intercepted 24 passes. Brady Geier had 11.

#### **Kicking Game:**

- Brady Geier averaged 36.4 yards per punt.
- Trevor Stromblad completed 5 of his 6 field goal attempts. Longest was 38 yards.
- Trevor Stromblad completed 74 of 78 PAT attempts. His best streak was 36 straight.
- Trevor Stromblad completed 100 kickoffs for an average of 50 yards (36 net) with 15 touchbacks.

#### Other Items of Interest:

- Coldwater won its first State Football Championship in its third try.
- This year's 15 wins are the most wins in a season for any Cavalier team, a record which at this time is very secure.
- Coldwater won the Midwest Athletic Conference for the second straight year, 14 overall since MAC football competition began in 1973.
- Coach Reed has won 7 MAC championships (4 at Coldwater, 3 at Rockford Parkway).
- 2005 Divison IV AP Poll Title is the third for the Cavaliers (2002, 2004, and 2005).
- 39-1 in the regular season during the past 4 years, 50-4 overall.
- Coach Reed is 118-26 in 11 seasons at Coldwater.



## **Game Stats**

Schedule - Results	15-0
Kenton	40-06
Marion Local	38-07
New Bremen	40-00
Dublin Jerome	28-03
St Henry	31-07
<pre>@ Parkway</pre>	70-00
Minster	48-07
	31-21
Ft Recovery	56-00
@ Delphos St. John	35-21
Regional Playoffs	
Elyria Catholic	28-06
Clear Fork	45-00
Huron	28-00
State Playoffs	
Lemon Monroe	35-00
Cardinal Mooney	33-09

#### Coldwater vs Kenton August 26, 2005 at Cavalier Stadium Final Statistics



 Score by Quarters
 1
 2
 3
 4
 Final
 Record

 Coldwater
 7
 17
 16
 0
 40
 1 - 0

 Kenton
 0
 6
 0
 0
 6
 0 - 1

		<u>Coldwater</u>	<u>Kenton</u>
	First Downs	13	10
	by Run	6	6
<u>×</u>	by Pass	5	4
Offensive	by Penalty	2	0
ě	Rushes - Yards	31-79	36-91
	Passes Comp - Att - Yds - Int	14-21-165-0	5-16-70-3
	Total Offensive Plays - Yards	52-244	52-161
	Punt Returns - Avg - Long	4-19-57	1-0-0
ij e	Kickoff Returns - Avg - Long	2-14-14	5-21-24
Kicking Game	Field Goals Made - Att - Long	1-1-31	0-0-0
	Punts - Average - Long	3-44-49	5-39-52
_ s	Interceptioned By	3	0
Turn- overs	Fumbles - Lost	1-0	2-1
⊢ ∘	Penalties - Yards	6-30	12-84

	Cole	dwa	ter					Kenton						
Rushing Ross Homan Steve Borger Justin Bruns Sam Slavik Tyler Kunk		Att 10 10 6 1 4	Yds 27 27 -1 9 17	TD 1 0 0 0	<b>Lg</b> 9 7 1 9	2.7 2.7 -0.2 9.0 4.3		Rushing Josh Klinger Rodney Ferrell Dailyn Campbell Trevor Beazley	Att 16 11 8 1	58 34 1	TD 0 0 0 0	<u>Lq</u> 13 10 8 -2	Avg 3.6 3.1 0.1 -2.0	
<u>Passing</u> Steve Borger Sam Slavik		16 5	2 Cmp	<u>Int</u> 0 0		<b>TD</b> 1 0	<u>Lng</u> 36 15	Passing Josh Klinger Dailyn Campbell Trevor Beazley	<u>Att</u> 3 12 1	4	<u>Int</u> 1 2 0	Yds 8 62 0	<u>TD</u> 0 0 0	<b>Lng</b> 8 23 0
Receiving Gaston Pleiman Justin Kahlig Devin Swartzel Ryan Geier Brady Geier Ross Homan Justin Kahlig		Cat 1 5 2 2 1 1 2	Yds 14 63 20 10 3 36 19	TD 0 0 0 0 0 1	14 22 12 6 3	12.6 10.0 5.0 3.0		Receiving Sean Kleinfelter Corey Manns Josh Klinger	<u>Cat</u> 1 3 1	8 51	TD 0 0 0		<b>Avg</b> 8.0 17.0 11.0	
<u>Punting</u> Brady Geier		<u>No</u> 3	<u>Yds</u> 132	<u>Avg</u> 44	<u>Lng</u> 49	<u>Blk</u> 0		Punting DJ Burris	<u>No</u> 5		<u>Avg</u> 38.6	<u>Lng</u> 52	<u>Blk</u> 0	
Punt Returns Brady Geier Justin Kahlig Ross Homan Kick Returns		No 2 1 1	Yds 61 0 15 Yds	<u>TD</u> 1 0 0 TD	<u>Lng</u> 57 0 15			Punt Returns Rodney Ferrell  Kick Returns	<u>No</u> 1 <u>No</u>	0	<u>TD</u> 0	Lng 0		
Ross Homan		2	27	0				Jesse Howard Josh Klinger	1	19	0	19 24		
<u>Team</u> Coldwater	Time Qtr Scoring Play  08:02 1st Justin Kahlig 15 yd pass from Steve Borger						າ Steve Borgເ					<b>Score</b> 7 - 0		
Kenton Coldwater Coldwater Coldwater	11:17 05:53 03:25 00:50	2nd Ross Homan 6 yd run 2nd Brady Geier 57 yd punt return						run failed Trevor Stromblad kick Trevor Stromblad kick	17-71 7-29 1-57 8-32				7 - 6 14 - 6 21 - 6 24 - 6	
Coldwater Coldwater Coldwater	08:01 06:40 05:35	3rd	Ross H	oman 3	36 yd pa	ass from	end-zone for s n Steve Borge ion return	•		1- 3-{ 1-:	57		26 - 6 33 - 6 40 - 6	

#### Coldwater vs Marion Local September 2, 2005 at Cavalier Stadium Final Statistics



 Score by Quarters
 1
 2
 3
 4
 Final
 Record

 Coldwater
 14
 21
 3
 0
 38
 2 - 0

 Marion Local
 0
 0
 7
 0
 7
 1 - 1

		<u>Coldwater</u>	<u> Marion Local</u>
	First Downs	17	13
	by Run	11	3
<u>×</u>	by Pass	5	9
Offensive	by Penalty	1	1
Õ	Rushes - Yards	41-229	28-101
	Passes Comp - Att - Yds - Int	9-22-118-0	12-29-149-4
	Total Offensive Plays - Yards	63-347	57-250
_	Punt Returns - Avg - Long	0-0-0	5-17-59
ri me	Kickoff Returns - Avg - Long	5-21-28	2-17-18
Kicking Game	Field Goals Made - Att - Long	1-1-24	0-0-0
	Punts - Average - Long	4-36-45	6-39-49
ı s	Interceptioned By	4	0
Turn- overs	Fumbles - Lost	2-1	2-2
- 0	Penalties - Yards	10-80	5-15

	Col	dwa	ter						Marion L	ocal				
Rushing		Att	Yds	TD	Lg	Avg		Rushing	Att	Yds	TD	Lg	Avg	
Ross Homan		16	138	1	39	8.6		Curtis Moeller	14	90	1	55	6.4	
Steve Borger		8	55	0	27	6.9		Greg Gehret	2	2	0	2	1.0	
Brady Geier		1	12	0	12	12.0		Chris Stucke	3	0	0	12	0.0	
Tony Harlamert		7	11	0	4	1.6		Mitch Thobe	1	2	0	2	2.0	
Tyler Kunk		3	15	0	10	5.0		Kevin Schlarman	5	16	0	6	3.2	
Justin Bruns		4	3	0	7	8.0		Zach Rosenbeck	2	-10	0	-4	-5.0	
Sam Slavik		2	-5	0	4	-2.5		Luke Homan	1	1	0	1	1.0	
<u>Passing</u>		<u>Att</u>	<u>Cmp</u>	<u>Int</u>	<u>Yds</u>	<u>TD</u>	Lng	Passing	<u>Att</u>	<u>Cmp</u>	<u>Int</u>	<u>Yds</u>	<u>TD</u>	<u>Lng</u>
Steve Borger		17	8	0	113	2	45	Chris Stucke	28	12	3	149	0	26
Sam Slavik		5	1	0	5	0	5	Zach Rosenbeck	1	0	1	0	0	0
Receiving		<u>Cat</u>	<u>Yds</u>	<u>TD</u>	<u>Lng</u>	<u>Avg</u>		Receiving	<u>Cat</u>	<u>Yds</u>	<u>TD</u>	<u>Lng</u>	<u>Avg</u>	
Brady Geier		2	22	1	13	11.0		Greg Gehret	2	21	0	14	10.5	
Joe Wermert		1	11	0	11	11.0		Ryan Stucke	2	6	0	6	3.0	
Matt Hoyng		2	14	0	9	7.0		Chris Wenning	2	33	0	17	16.5	
Ryan Geier		1	45	1	_	45.0		Mitch Thobe	3	66	0	26	22.0	
Justin Kahlig		2	20	0	12	10.0		Damon Bertke	2	19	0	10	9.5	
Ross Homan		1	6	0	6	6.0		Dan Moeller	1	4	0	4	4.0	
<u>Punting</u>		<u>No</u>	<u>Yds</u>	Avg	<u>Lng</u>	Blk		<u>Punting</u>	<u>No</u>	<u>Yds</u>	<u>Avg</u>	<u>Lng</u>	Blk	
Brady Geier		4	142	35.5	45	0		Curtis Moeller	6	233	38.8	49	0	
Punt Returns		No	<u>Yds</u>	<u>TD</u>	<u>Lng</u>			Punt Returns	<u>No</u>	<u>Yds</u>	<u>TD</u>	<u>Lng</u>		
Justin Kahlig		2	4	0	4									
Brady Geier		3	79	0	59									
Kick Returns		No	<u>Yds</u>	<u>TD</u>	<u>Lng</u>			Kick Returns	<u>No</u>	<u>Yds</u>	<u>TD</u>	<u>Lng</u>		
Brady Geier		1	18	0	18			Mitch Thobe	4	84	0	28		
Ross Homan		1	16	0	16			Chris Wenning	1	20	0	20		
_														
<u>Team</u>	<u>Time</u>		Scorin D					Conversion		Plays-		3	Score .	
Coldwater	03:26			loman 1	•		D	Trevor Stromblad kid		5-			7 - 0	
Coldwater	02:44		-				teve Borger	Trever Stromblad ki			30		14 - 0	
Coldwater	08:41		•				Steve Borger	Trever Stromblad ki			72		21 - 0	
Coldwater	07:46				•		on return	Trevor Stromblad kid			90		28 - 0	
Coldwater	3 1,1 1 1 1 1 1 1 1 1 1 1 1 1 1 1 1 1 1					Trevor Stromblad kid	CK		15		35 - 0			
Coldwater 02:19 3rd Trevor Stromblad 24 yd field goal				Don Fortkom		4- 4-	-7 70		38 - 0 38 - 7					
IVIATION LOCAL	Marion Local 00:49 3rd Curtis Moeller 1 yd run				Dan Fortkamp kick		4-	70		აგ - /				

#### Coldwater vs New Bremen September 9, 2005 at Cardinal Stadium Final Statistics



Score by Quarters	<u>1</u>	<u>2</u>	<u>3</u>	<u>4</u>	<u>Final</u>	Record
Coldwater	7	21	6	6	40	3 - 0
New Bremen	0	0	0	0	0	0 - 3

		<u>Coldwater</u>	New Bremen
	First Downs	24	7
	by Run	14	4
<u>×</u>	by Pass	8	2
Offensive	by Penalty	2	1
ğ	Rushes - Yards	40-328	36-72
	Passes Comp - Att - Yds - Int	8-18-149-1	3-13-11-1
	Total Offensive Plays - Yards	58-477	49-83
_	Punt Returns - Avg - Long	8-4-22	0-0-0
a ĝi	Kickoff Returns - Avg - Long	1-23-23	5-12-19
Kicking Game	Field Goals Made - Att - Long	0-0-0	0-0-0
	Punts - Average - Long	2-47-61	9-29-32
_ v	Interceptioned By	1	1
Turn- overs	Fumbles - Lost	2-1	2-0
- 0	Penalties - Yards	9-65	4-20

	Col	ldwater	Nev	v Bremen	
Rushing Steve Borger Ross Homan Joe Wermert Cory Klenke Tyler Kunk Tony Harlamert Justin Bruns Dusty Rutschilling Kyle Dues		Att         Yds         TD         Lg         Avg           11         98         2         21         8.9           8         114         2         43         14.3           3         19         0         12         6.3           2         -4         0         0         -2.0           3         15         0         14         5.0           8         65         0         19         8.1           1         5         0         5         5.0           2         10         0         7         5.0           2         6         1         3         3.0	Rushing Chris Grant Bryce Bergman Matt McCollum Brad Wendel Brennon Speckman Derrick Bruggeman Michael Davis	Att         Yds         TD           19         58         0           2         4         0           2         3         0           5         -16         0           6         12         0           1         -1         0           1         12         0	Lg Avg 23 3.1 9 2.0 2 1.5 2 -3.2 6 2.0 -1 -1.0 12 12.0
Passing Steve Borger Cory Klenke Dusty Rutschilling		Att Cmp         Int         Yds         TD         Lng           18         8         1         149         1         38           0         0         0         0         0         0           0         0         0         0         0         0	Passing Bryce Bergman Brad Wendel	Att Cmp Int 10 2 1 3 1 0	Yds         TD         Lng           5         0         8           6         0         6
Receiving Brady Geier Gaston Pleiman Ross Homan Ryan Geier		Cat         Yds         TD         Lng         Avg           3         60         0         38         20.0           1         5         0         5         5.0           3         69         1         28         23.0           1         15         0         15         15.0	Receiving Scott Steineman Chris Grant	Cat         Yds         TD           2         14         0           1         -3         0	<u>Lng</u> <u>Avg</u> 8 7.0 -3 -3.0
<u>Punting</u> Brady Geier		No Yds Avg Lng Blk 2 94 47 61 0	Punting Chris Grant Derrick Bruggeman	NoYdsAvg72103024723.5	Lng Blk 32 0 26 0
Punt Returns Brady Geier Justin Kahlig Matt Hoyng		No         Yds         TD         Lng           4         7         0         10           2         22         0         22           2         0         0         0	<u>Punt Returns</u>	No Yds TD	<u>Lng</u>
Kick Returns Brady Geier		No Yds TD Lng 1 23 0 23	Kick Returns Brian Garman Bryce Bergman Philip Niekamp	No         Yds         TD           3         43         0           1         13         0           1         6         0	<b>Lng</b> 19 13 6
Team Coldwater Coldwater Coldwater Coldwater Coldwater	Time 09:09 06:42 03:27 01:25 09:01	Otr Scoring Play  1st Steve Borger 16 yd run  2nd Ross Homan 2 yd run  2nd Steve Borger 21 yd run  2nd Ross Homan 28 yd pass from Steve Borger  3rd Ross Homan 1 yd run	kick failed	Plays-Yds 3-54 13-60 5-75 2-28 6-74	Score 7 - 0 14 - 0 21 - 0 28 - 0 34 - 0
Coldwater	01:41	4th Kyle Dues 3 yd run	kick failed	10-55	40 - 0

#### Coldwater vs Dublin Jerome September 16, 2005 at Dublin Jerome High School Final Statistics





Score by Quarters	<u>1</u>	<u>2</u>	<u>3</u>	<u>4</u>	<u>Final</u>	Record
Coldwater	0	14	7	7	28	4 - 0
Dublin Jerome	3	0	0	0	3	2 - 2

		<u>Coldwater</u>	<b>Dublin Jerome</b>
	First Downs	16	10
	by Run	11	9
<u>×</u>	by Pass	5	1
Offensive	by Penalty	0	0
Ö	Rushes - Yards	38-218	35-161
	Passes Comp - Att - Yds - Int	8-13-109-0	1-11-13-1
	Total Offensive Plays - Yards	51-327	46-174
	Punt Returns - Avg - Long	3-6-10	2-4-9
ĝ ĝ	Kickoff Returns - Avg - Long	2-61-75	4-24-43
Kicking Game	Field Goals Made - Att - Long	0-0-0	1-2-30
	Punts - Average - Long	2-34-39	5-37-43
± s	Interceptioned By	1	0
Turn- overs	Fumbles - Lost	0-0	0-0
- 0	Penalties - Yards	5-45	3-15

	Coldv	vater					Dublin Jerome						
Rushing Ross Homan Steve Borger Joe Wermert Tony Harlamert Tyler Kunk	<del>-</del>	18 101 10 56 4 22 5 36 1 3	1 1 0 0	<u>Lg</u> 16 18 8 24 3	Avg 5.6 5.6 5.5 7.2 3.0		Rushing Steven Simonetti Christopher Potts Kevin Jackson Richard Scheetz	Att 13 18 3 1	<u>Yds</u> 67 75 -2 21	TD 0 0 0	<u>Lg</u> 31 16 15 21	Avg 5.2 4.2 -0.7 21.0	
Passing Steve Borger		tt <u>Cmp</u> 13 8		<u>Yds</u> 109	<u>TD</u> 1	<u>Lng</u> 26	Passing Kevin Jackson	<u>Att</u> 11	<u>Cmp</u> 1	<u>Int</u> 1	<u>Yds</u> 13	<u>TD</u> 0	<u>Lng</u> 13
Receiving Brady Geier Justin Kahlig Gaston Pleiman Ross Homan	<u>c</u>	at Yds 3 35 1 5 3 48 1 21	1 0 0	Lng 14 5 26 21	11.7 5.0 16.0		Receiving Kody Carr	<u><b>Cat</b></u> 1	<u>Yds</u> 13	<u>TD</u> 0	<u>Lng</u> 13	<u>Avg</u> 13.0	
<u>Punting</u> Brady Geier	<u>N</u>	lo Yds 2 68		<u>Lng</u> 39	<b>Blk</b> 0		Punting Jacob Heaphy	<u>No</u> 5		<u>Avg</u> 36.8	<u>Lng</u> 43	<u>Blk</u> 0	
Punt Returns Brady Geier	<u>N</u>	lo <u>Yds</u> 3 17		<u>Lng</u> 10			Punt Returns Richard Scheetz	<u>No</u> 2	<u>Yds</u> 7	<b>TD</b> 0	<u>Lng</u> 9		
Kick Returns Brady Geier	<u> </u>	<u>lo</u> <u>Yds</u> 2 121		<b>Lng</b> 75			Kick Returns Keith Haws Christopher Potts Jeffrey Parker	<b>No</b> 1 1 2	<u>Yds</u> 43 11 41	1D 0 0 0	<b>Lng</b> 43 11 42		
<u>Team</u> Dublin Jerome	<u>Time</u> 08:19	Conversion				<b>Score</b> 0 - 3							
Coldwater Coldwater	Coldwater 05:29 2nd Gaston Pleiman 85 yd fumble return					Trevor Stromblad kick Trevor Stromblad kick				7 - 3 14 - 3			
Coldwater 07:50 3rd Ross Homan 5 yd run Coldwater 06:25 4th Steve Borger 3 yd run						Trevor Stromblad kick Trevor Stromblad kick					21 - 3 28 - 3		

#### Coldwater vs St. Henry September 23, 2005 at Cavalier Stadium Final Statistics





Score by Quarters	<u>1</u>	<u>2</u>	<u>3</u>	<u>4</u>	<u>Final</u>	Record
Coldwater	0	10	0	21	31	5 - 0
St. Henry	0	0	7	0	7	2 - 3

		<u>Coldwater</u>	St. Henry
	First Downs	19	13
	by Run	13	7
<u>×</u>	by Pass	6	6
Offensive	by Penalty	0	0
Ö	Rushes - Yards	43-231	25-108
	Passes Comp - Att - Yds - Int	9-17-148-0	8-22-107-2
	Total Offensive Plays - Yards	60-379	47-215
	Punt Returns - Avg - Long	3-1-3	1-7-7
ĝ ĝ	Kickoff Returns - Avg - Long	2-6-11	2-20-20
Kicking Game	Field Goals Made - Att - Long	1-1-24	0-0-0
	Punts - Average - Long	2-31-33	4-30-44
± s	Interceptioned By	2	0
Turn- overs	Fumbles - Lost	1-1	0-0
- 0	Penalties - Yards	3-20	2-10

С	oldwater		St. Henry
Rushing Ross Homan Steve Borger Tyler Kunk	Att         Yds         TD           22         125         3           15         65         0           6         41         0	28 5.7 A 12 4.3 C 21 6.8 F	Rushing         Att         Yds         TD         Lg         Avg           Andy Puthoff         14         72         0         12         5.1           Christopher Reichert         3         5         0         3         1.7           Kyle Bruggeman         7         32         0         9         4.6           Doug Griesdorn         1         -1         0         -1         -1.0
<u>Passing</u>	Att Cmp Int		Passing Att Cmp Int Yds TD Lng Doug Griesdorn 22 8 2 107 1 23
Steve Borger	17 9 0	148 0 44 [	Doug Griesdorn 22 8 2 107 1 23
Receiving Justin Kahlig Brady Geier Ross Homan Ryan Geier Devin Swartzel	Cat         Yds         TD           1         35         0           4         25         0           2         47         0           1         26         0           1         15         0	35 35.0 M 13 6.3 F 44 23.5 2 26 26.0	Receiving         Cat         Yds         TD         Lng         Avg           Matt Hemmelgarn         3         58         0         23         19.3           Ryan Hartke         2         18         0         13         9.0           Zack Thobe         3         31         1         14         10.3
<u>Punting</u> Brady Geier	No Yds Avg 2 61 30.5		PuntingNoYdsAvgLngBlkMitch Niekamp412030440
Punt Returns Brady Geier	No Yds TD 3 0		Punt ReturnsNoYdsTDLngRyan Hartke1707
Kick Returns Justin Bruns	No Yds TD 2 11 0		Kick ReturnsNoYdsTDLngJosh Werling240020

<u>Team</u>	<u>Time</u>	Qtr Scoring Play	Conversion	Plays-Yds	<u>Score</u>
Coldwater	11:15	2nd Trevor Stromblad 24 yd field goal		11-72	3 - 0
Coldwater	05:23	2nd Ross Homan 3 yd run	Trevor Stromblad kick	11-82	10 - 0
St. Henry	04:54	3rd Zack Thobe 14 yd pass from Doug Griesdorn	Jon Clune kick	8-74	10 - 7
Coldwater	10:44	4th Ross Homan 1 yd run	Trevor Stromblad kick	12-71	17 - 7
Coldwater	05:18	4th Ross Homan 3 yd run	Trevor Stromblad kick	7-49	24 - 7
Coldwater	01:24	4th Ryan Geier 28 yd interception return	Trevor Stromblad kick	1-28	31 - 7
Coldwater St. Henry Coldwater Coldwater	05:23 04:54 10:44 05:18	2nd Ross Homan 3 yd run 3rd Zack Thobe 14 yd pass from Doug Griesdorn 4th Ross Homan 1 yd run 4th Ross Homan 3 yd run	Jon Clune kick Trevor Stromblad kick Trevor Stromblad kick	11-82 8-74 12-71 7-49	10 - 0 10 - 7 17 - 7 24 - 7

#### Coldwater vs Parkway September 30, 2005 at Parkway High School Final Statistics



 Score by Quarters
 1
 2
 3
 4
 Final
 Record

 Coldwater
 35
 21
 7
 7
 70
 6 - 0

 Parkway
 0
 0
 0
 0
 0
 2 - 4

		<u>Coldwater</u>	<u>Parkway</u>
	First Downs	14	7
	by Run	5	5
ž.	by Pass	9	1
Offensive	by Penalty	0	1
Ö	Rushes - Yards	29-169	35-122
	Passes Comp - Att - Yds - Int	11-11-215-0	3-9-26-2
	Total Offensive Plays - Yards	40-384	44-148
_	Punt Returns - Avg - Long	41-0	113-0
jë E	Kickoff Returns - Avg - Long	1-12-12	8-14-17
Kicking Game	Field Goals Made - Att - Long	0-0-0	0-0-0
	Punts - Average - Long	2-37-38	6-32-38
٠ ×	Interceptioned By	2	0
Turn- overs	Fumbles - Lost	1-0	5-2
- 0	Penalties - Yards	7-57	6-33

	Col	dwa	ter						Parkw	ay				
Rushing Ross Homan Tony Harlamert Steve Borger		<u>Att</u> 4 4	38 25 15	<u>TD</u> 1 1 0	<b>Lg</b> 30 14 15	Avg 9.5 6.3 15.0		Rushing Jordan Thompson David Bell Andy Long	<u>Att</u> 8 3 12	27 4 25	<u>TD</u> 0 0	<u>Lg</u> 19 3 8	Avg 3.4 1.3 2.1	
Tyler Kunk Cory Klenke Justin Bruns Dusty Rutschilling		7 6 5 2	49 35 8 -1	0 1 1 0	40 18 7 0	7.0 5.8 1.6 -0.5		Brandon Cesar Josh Fisher	6	25 41	0	10 18	4.2 6.8	
Passing Steve Borger Cory Klenke Dusty Rutschilling		10 1 0	10 1 0	<u>Int</u> 0 0 0	<u>Yds</u> 191 24 0	<u>TD</u> 5 0	<b>Lng</b> 42 24 0	Passing David Bell Jordan Thompson	<u>Att</u> 7 2	3 0	<u>Int</u> 2 0	<u>Yds</u> 26 0	<u>TD</u> 0 0	<b>Lng</b> 16 0
Receiving Brady Geier Ryan Geier Gaston Pleiman Ross Homan Brian Brunswick Justin Kahlig Dean Howell		2 3 2 1 1 1	Yds 48 72 34 19 12 6 24	TD 1 2 0 1 1 0 0	30 19 12 6	Avg 24.0 24.0 17.0 19.0 12.0 6.0 24.0		Receiving Andy Long Nick Reigle Mark Snyder	<u>Cat</u> 1 1 1	<u>Yds</u> 16 6 4	1D 0 0 0	Lng 16 6 4	Avg 16.0 6.0 4.0	
Punting Brady Geier Mario de la Rosa		<u>No</u> 1 1	<u>Yds</u> 38 36	<b>Avg</b> 38 36	<u>Lng</u> 38 36	0 0		Punting Jordan Thompson	<u>No</u> 6	<u>Yds</u> 192	<u>Avg</u> 32	<u>Lng</u> 38	<u>Blk</u> 1	
Punt Returns Brady Geier Matt Hoyng		No 2 2	<u>Yds</u> -3 0	<b>TD</b> 0 0	<b>Lng</b> 0 0			Punt Returns Dallas Agner	<u>No</u> 1	<u>Yds</u> -13	<u>TD</u> 0	<u>Lng</u> -13		
Kick Returns Brady Geier		<u><b>No</b></u> 1	<u>Yds</u> 12	<u>TD</u> 0	<u>Lng</u> 12			Kick Returns Spencer Burden Dallas Agner Nick Reigle	<b>No</b> 6 2 0	<u>Yds</u> 76 33 0	<u>TD</u> 0 0 0	<b>Lng</b> 17 17 0		
<u>Team</u>	<u>Time</u>	Qtr	Scorin	g Play				Conversion		Plays-	<u>′ds</u>	<u> </u>	Score .	
Coldwater	11:08						Steve Borger			3-7			7 - 0	
Coldwater	08:24		•				teve Borger	Trevor Stromblad kick		3-			14 - 0	
Coldwater	06:46		Ross H		•			Trevor Stromblad kick		2-2			21 - 0	
Coldwater	04:52		-		•		n return	Trevor Stromblad kick		1-			28 - 0	
Coldwater	02:54		Ross H				O: D	Trevor Stromblad kick		1-			35 - 0	
Coldwater	11:26					•	rom Steve Bo	•		5-			42 - 0	
Coldwater Coldwater	09:06 05:22		•				Steve Borger			2-4 4-5			49 - 0 56 - 0	
			Tony H					Trevor Stromblad kick						
Coldwater	05:52		Cory KI		•	1		Trever Stremblad kick		3-2			63 - 0	
Coldwater	07:14	4th	Justin E	oruns 3	yu run			Trevor Stromblad kick		10-	J4		70 - 0	

## Coldwater vs Minster October 7, 2006 at Cavalier Stadium Final Statistics



Score by Quarters	<u>1</u>	<u>2</u>	<u>3</u>	<u>4</u>	<u>Final</u>	Record
Coldwater	14	14	13	7	48	7 - 0
Minster	0	0	0	7	7	3 - 4

		<u>Coldwater</u>	<u>Minster</u>
	First Downs	20	6
	by Run	13	6
<u>Š</u>	by Pass	7	0
Offensive	by Penalty	0	0
ğ	Rushes - Yards	42-170	32-160
	Passes Comp - Att - Yds - Int	13-15-267-0	1-6-3-1
	Total Offensive Plays - Yards	57-437	38-163
_	Punt Returns - Avg - Long	3-14-40	1-0-0
jë E	Kickoff Returns - Avg - Long	1-19-19	7-18-56
Kicking Game	Field Goals Made - Att - Long	0-0-0	0-0-0
	Punts - Average - Long	2-36-37	6-29-41
_ ν	Interceptioned By	1	0
Turn- overs	Fumbles - Lost	4-0	0-0
- 0	Penalties - Yards	7-75	3-15

	Col	dwater						Minste	er				
Rushing Ross Homan Steve Borger Tyler Kunk Ryan Geier Doug Kahlig Cory Klenke Tony Harlamert Kyle Dues		3 11 5	1 7 1 2 0 2 0 1 0 7 0	<u>Lg</u> 12 15 2 5 1 8 15	5.3 6.8 -1.0 -6.0 1.0 2.3 4.5 4.5		Rushing Andrew Meyer Aaron Heitbrink Michael McVety Jonathan Borges Troy Parks	Att 17 8 1 3 3	<u>Yds</u> 55 53 1 -2 53	TD 0 1 0 0	<u>Lg</u> 10 48 1 2 31	Avg 3.2 6.6 1.0 -0.7 17.7	
<u>Passing</u> Steve Borger Cory Klenke		Att Cm 15 1: 0		<u>Yds</u> 267 0	<u>TD</u> 4 0	<b>Lng</b> 39 0	<u>Passing</u> Aaron Heitbrink	<u>Att</u> 6	<u>Cmp</u> 1	<u>Int</u> 1	<u>Yds</u> 3	<u>TD</u> 0	<u>Lng</u> 3
Receiving Brady Geier Devin Swartzel Ross Homan Justin Kahlig Gaston Pleiman Brian Brunswick		2 5	3 3 7 0 7 1 9	36 39 9	Avg 22.5 29.3 3.5 28.5 9.0 16.0		Receiving Mark Dues	<u>Cat</u> 1	<u>Yds</u> 3	<u>TD</u> 0	<u>Lng</u> 3	<b>Avg</b> 3.0	
Punting Brady Geier Trevor Stromblad		No Yd 1 3 1 3	7 37	<u>Lng</u> 37 34	<b>Blk</b> 0 0		Punting Brendan Whitford Allan Heitbrink	<u><b>No</b></u> 5 1	<u>Yds</u> 140 33	<b>Avg</b> 28 33	<u>Lng</u> 41 33	Blk 0 1	
Punt Returns Brady Geier Justin Kahlig		No Yd 1 4 2		<u>Lng</u> 40 2			Punt Returns Troy Parks	<u><b>No</b></u> 1	<u>Yds</u> 0	<u>TD</u> 0	<u>Lng</u> 0		
Kick Returns Brady Geier		No Yd		<u>Lng</u> 19			Kick Returns Troy Parks Eric Gusching	<b><u>No</u></b> 6 1	<u>Yds</u> 126 0	<u>TD</u> 0 0	<u>Lng</u> 56 0		
<u>Team</u> Coldwater	<u>Time</u> 03:31	Qtr Scor		vd nass	from S	teve Borger	<u>Conversion</u> Trevor Stromblad kick		Plays-		<u> </u>	Score 7 - 0	
Coldwater	03.51					Steve Borger			4-			14 - 0	
Coldwater	10:48					Steve Borger			5-			21 - 0	
Coldwater	05:55					Steve Borger			6-			28 - 0	
Coldwater	09:23	3rd Steve	-			. 3	kick failed		5-			34 - 0	
Coldwater	03:44	3rd Ross	-	•			Trevor Stromblad kick		6-			41 - 0	
Coldwater	11:39	4th Tony		•	run		Trevor Stromblad kick		1-	15		48 - 0	
Minster	09:18	4th Aaro		•			Brendan Whitford kick		4-			48 - 7	
	220			,									

## Coldwater vs Versailles October 14, 2005 at Hole Field - Versailles Final Statistics



Versailles

Coldwater

Coldwater

Coldwater

Versailles

11:35

09:16

02:17

07:05

11:42

Score by Quarters	<u>1</u>	<u>2</u>	<u>3</u>	<u>4</u>	<u>Final</u>	Record
Coldwater	7	17	7	0	31	8 - 0
Versailles	7	7	0	7	21	7 - 1

		<u>Coldwater</u>	<u>Versailles</u>
	First Downs	17	20
	by Run	7	7
<u>×</u>	by Pass	9	12
Offensive	by Penalty	1	1
Ö	Rushes - Yards	32-118	40-134
	Passes Comp - Att - Yds - Int	11-15-250-0	18-31-270-1
	Total Offensive Plays - Yards	47-368	71-404
	Punt Returns - Avg - Long	1-0-0	0-0-0
jë e	Kickoff Returns - Avg - Long	5-19-24	3-26-35
Kicking Game	Field Goals Made - Att - Long	1-1-38	0-0-0
	Punts - Average - Long	4-28-41	2-42-54
٦. S	Interceptioned By	1	0
Turn- overs	Fumbles - Lost	0-0	1-1
- 0	Penalties - Yards	6-50	3-40

	Col	dwa	ter						Vers	aill	es				
Rushing		Att	Yds	TD	Lg	Avg		Rushing		Att	Yds	TD	<u>Lg</u>	Avg	
Ross Homan		20	129	0	36	6.5		Russ Beisner	'	9	27	0	7	3.0	
Steve Borger		12	-11	0	6	-0.9		Matt Murphy		11	40	1	16	3.6	
								Curtis Wourms		17	62	0	10	3.6	
								Tony McNeilan		3	5	1	2	1.7	
<u>Passing</u>		Att	Cmp	<u>Int</u>	Yds	TD	Lng	Passing		<u>Att</u>	Cmp	Int	Yds	<u>TD</u>	Lng
Steve Borger		15	11	0	250	4	62	Tony McNeilan		31	18	1	270	1	67
Receiving		Cat	<u>Yds</u>	<u>TD</u>	Lng	Avg		Receiving	(	Cat	Yds	<u>TD</u>	Lng	Avg	
Devin Swartzel		3	29	1	12	9.7		Stephen Winner	-	8	175	1	67	21.9	
Ross Homan		1	26	0	26	26.0		Matt Murphy		4	48	0	29	12.0	
Justin Kahlig		2	55	2	31	27.5		Curtis Wourms		4	21	0	12	5.3	
Brady Geier		4	102	1	62	25.5		Jordan Liette		2	26	0	23	13.0	
Ryan Geier		1	38	0	38	38.0									
<u>Punting</u>		No	<u>Yds</u>	Avg	Lng	Blk		Punting		<u>No</u>	Yds	Avg	Lng	Blk	
Brady Geier		4	111	27.8	41	0		Zac Richard		2	83	41.5	54	0	
Punt Returns		No	Yds	TD	Lng			Punt Returns		No	<u>Yds</u>	<u>TD</u>	Lng		
			,		,			Matt Murphy		1	0	0	0		
Kick Returns		No	Yds	TD	Lng			Kick Returns		No	Yds	TD	Lng		
Brady Geier		3	79	0	35			Josh Ward		5	94	0	24		
<u>Team</u>	<u>Time</u>	Qtr	Scorin	g Play				Conversion			Plays-	<u>Yds</u>	;	Score	
Coldwater	11:32	1st	Devin S	Swartze	l 8 yd p	ass from	m Steve Borge	er Trevor Stromblad kick	(		3-	56		7 - 0	
Versailles	03:39			1cNeilar	•			Zac Richard kick			17-			7 - 7	
Coldwater	11:52	2nd	Justin I	Kahlig 2	24 yd pa	ass from	Steve Borge	r Trevor Stromblad kick	(		8-	80		14 - 7	

Trevor Stromblad kick

Trevor Stromblad kick

Zac Richard kick

1-67

8-48

6-94

6-77

1-16

14 - 14

17 - 14

24 - 14

31 - 14

31 - 21

2nd Stephen Winner 67 yd pass from Tony McNeilan Zac Richard kick

2nd Trevor Stromblad 38 yd field goal

4th Matt Murphy 6 yd run

2nd Brady Geier 15 yd pass from Steve Borger

3rd Justin Kahlig 31 yd pass from Steve Borger

## Coldwater vs Ft. Recovery October 21, 2005 at Cavalier Stadium Final Statistics



Score by Quarters	<u>1</u>	<u>2</u>	<u>3</u>	<u>4</u>	<u>Final</u>	<b>Records</b>
Coldwater	28	14	7	7	56	9 - 0
Ft. Recovery	0	0	0	0	0	1 - 8

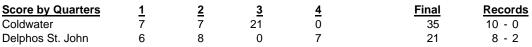
		<u>Coldwater</u>	Ft. Recovery
	First Downs	22	5
	by Run	19	3
<u>s</u>	by Pass	3	1
Offensive	by Penalty	0	1
₽	Rushes - Yards	40-436	28-105
	Passes Comp - Att - Yds - Int	6-13-125-1	4-15-37-1
	Total Offensive Plays - Yards	53-561	43-142
_	Punt Returns - Avg - Long	4-0-1	0-0-0
ğ.	Kickoff Returns - Avg - Long	1-26-26	7-12-24
Kicking	Field Goals Made - Att - Long	0-1-0	0-0-0
	Punts - Average - Long	0-0-0	7-28-37
± 9	, Interceptioned By	1	1
Turn-	Fumbles - Lost	2-0	2-1
- (	Penalties - Yards	5-35	0-0

	Cold	wa	ter						Ft. Reco	overy				
Rushing Ross Homan	•	Att	<u>Yds</u> 60	<u>TD</u>	<u>Lg</u> 31	<u>Avg</u> 12.0		Rushing Michael Trobridge	<u>Att</u> 13	<u>Yds</u> 41	<u>TD</u>	<u>Lg</u> 23	<u>Avg</u> 3.2	
Steve Borger		5 3	48	0	37			Toby Metzger	3	2	0	23 2	0.7	
Tony Harlamert		7	88	0	26	12.6		Matt Tobe	3 7		0	30	7.4	
Tyler Kunk		1	10	1	10	10.0		Tony Diller	2	-	0	0	0.0	
Sam Slavik		4	15	0	14	3.8		Alex Gehle	1	4	0	4	4.0	
Doug Kahlig		4	17	1	13	4.3		Matt Braun	2	-	0	5	3.0	
Justin Bruns		11	174	2	95	15.8		Matt Braun	2	O	U	3	3.0	
Kyle Dues		5	24	0	17	4.8								
<u>Passing</u>		Att	Cmp	<u>Int</u>	<u>Yds</u>	TD	Lnq	Passing	Att	Cmp	<u>Int</u>	<u>Yds</u>	TD	Lnq
Steve Borger		9	5	0	112	2	73	Toby Metzger	15	4	1	37	0	25
Sam Slavik		4	1	1	13	0	13	Bobby Rammel	0	0	0	0	0	0
Receiving	<u>(</u>	Cat	<u>Yds</u>	<u>TD</u>	Lng	<u>Avg</u>		Receiving	Cat		<u>TD</u>	<u>Lng</u>	<u>Avg</u>	
Ross Homan		1	73	1	73	73.0		Travis Van Skyock	2	31	0	25	15.5	
Brady Geier		2	26	1	13	13.0		Matt Tobe	1	3	0	3	3.0	
Devin Swartzel		1	8	0	8	8.0		Tony Diller	1	3	0	3	3.0	
Tyler Kunk		2	18	0	13	9.0								
<u>Punting</u>		<u>No</u>	<u>Yds</u>	<u>Avg</u>	<u>Lng</u>	<u>Blk</u>		Punting	<u>No</u>			<u>Lng</u>	<u>Blk</u>	
								Bobby Rammel	7	196	28	37	0	
Punt Returns	,	<u>No</u>	Yds	<u>TD</u>	<u>Lng</u>			Punt Returns	<u>No</u>	<u>Yds</u>	<u>TD</u>	<u>Lng</u>		
Brady Geier Justin Kahlig		2	0 1	0	0 1									
ŭ														
Kick Returns		<u>No</u>	<u>Yds</u>	<u>TD</u>	Lng			Kick Returns	<u>No</u>		<u>TD</u>	Lng		
Mark Steinbruner		1	26	0	26			Ross Overman	5	71	0	24		
								Wes Kahlig	1	3	0	3		
								Ben Tobe	1	12	0	12		
Team	Time	Otr	Scoring	g Play				Conversion		Plays-	/ds		Score	
Coldwater	10:28				3 vd pa	ass from	Steve Borger		lood	1-7			7 - 0	
Caldwater	07.50		Daga II					Traver Ctramble d bisk a		4			44 0	

<u>Team</u>	<u>Time</u>	Qtr Scoring Play	Conversion	Plays-Yds	<u>Score</u>
Coldwater	10:28	1st Ross Homan 73 yd pass from Steve Borger	Trevor Stromblad kick good	1-73	7 - 0
Coldwater	07:50	1st Ross Homan 11 yd run	Trevor Stromblad kick good	4-53	14 - 0
Coldwater	04:09	1st Brady Geier 13 yd pass from Steve Borger	Trevor Stromblad kick good	6-51	21 - 0
Coldwater	01:35	1st Ross Homan 31 yd run	Trevor Stromblad kick good	3-31	28 - 0
Coldwater	09:39	2nd Tyler Kunk 10 yd run	Trevor Stromblad kick good	1-90	35 - 0
Coldwater	02:07	2nd Doug Kahlig 1 yd run	Trevor Stromblad kick good	9-64	42 - 0
Coldwater	06:47	3rd Justin Bruns 2 yd run	Trevor Stromblad kick good	10-44	49 - 0
Coldwater	11:58	4th Justin Bruns 95 yd run	Kelvin Bruns kick good	3-95	56 - 0
Coldwater	06:47	3rd Justin Bruns 2 yd run	Trevor Stromblad kick good	10-44	49 - 0

#### Coldwater vs Delphos St. John October 29, 2005 at Stadium Park Final Statistics





		<u>Coldwater</u>	Delphos St. John
	First Downs	12	20
	by Run	5	16
<u>×</u>	by Pass	6	4
Offensive	by Penalty	1	0
Ď	Rushes - Yards	31-215	50-264
	Passes Comp - Att - Yds - Int	12-15-135-0	4-19-53-2
	Total Offensive Plays - Yards	46-350	69-317
	Punt Returns - Avg - Long	0-0-0	1-7-7
Sicking Game	Kickoff Returns - Avg - Long	4-23-59	6-21-34
Kicking Game	Field Goals Made - Att - Long	0-0-0	0-0-0
	Punts - Average - Long	5-35-40	4-33-54
_ ν	Interceptioned By	2	0
Turn- overs	Fumbles - Lost	0-0	1-0
- 0	Penalties - Yards	3-27	5-42

	Col	dwa	ter					Delphos St. John						
Rushing Tony Harlamert Ross Homan Steve Borger		Att 7 16 8	Yds 16 202 -3	TD 0 4 1	<b>Lg</b> 5 90 7	Avg 2.3 12.6 -0.4		Rushing Pat Kundert Andrew DeWitt Nick Johnson Curtis Laudick	Att 12 13 18 7	<u>Yds</u> 55 43 152 14	TD 0 0 2 0	<b>Lg</b> 12 10 42 4	Avg 4.6 3.3 8.4 2.0	
<u>Passing</u> Steve Borger		<u>Att</u> 15	<u>Cmp</u> 12	<u>Int</u> 0	<u>Yds</u> 135	<u>TD</u> 0		<u>Passing</u> Nick Johnson	<u><b>Att</b></u> 19	<u>Cmp</u> 4	<u>Int</u> 2	<u>Yds</u> 53	<u>TD</u> 1	<u>Lng</u> 19
Receiving Ross Homan Ryan Geier Devin Swartzel Gaston Pleiman Brian Brunswick Justin Kahlig Brady Geier		2 Cat 3 1 1 3 1 1 2	Yds 9 29 17 46 9 12 13	TD 0 0 0 0 0 0	25 9	Avg 3.0 29.0 17.0 15.3 9.0 12.0 6.5		Receiving Ryan Grothouse Blaine Odenweller Curtis Laudick	<u>Cat</u> 2 1 1	<u>Yds</u> 32 10 11	<u>TD</u> 0 0 1	<u>Lng</u> 19 10 11	Avg 16.0 10.0 11.0	
<u>Punting</u> Brady Geier		<u>No</u>	<u>Yds</u> 175	<u>Avg</u> 35	<u>Lng</u> 40	<u>Blk</u> 0		Punting Mike Grubenhoff	<u>No</u> 4	<u>Yds</u> 132	<u>Avg</u> 33	<u>Lng</u> 54	<u>Blk</u> 0	
Punt Returns		<u>No</u>	<u>Yds</u>	<u>TD</u>	<u>Lng</u>			Punt Returns Kory Hesseling	<u>No</u> 1	<u>Yds</u> 7	<u>TD</u>	<u>Lng</u> 7		
Kick Returns Ross Homan		<u><b>No</b></u> 4	<u>Yds</u> 92	<u>TD</u> 0	<u>Lng</u> 59			Kick Returns Blaine Odenweller Andrew DeWitt Curtis Laudick	No 3 1 2	<u>Yds</u> 66 34 25	TD 0 0 0	Lng 34 34 14		
Team Delphos St. John	<u>Time</u> 07:04	1st	Scorin Nick Jo	hnson	•			<u>Conversion</u> kick failed		<u>Plays-\</u> 12-	70		<u>Score</u> 0 - 6	
Coldwater	02:43		Steve E	•	•			Trevor Stromblad kick good		5-7			7 - 6	
Delphos St. John	05:44		Nick Jo		-			Nick Johnson run good		5-5			7 - 14	
Coldwater	04:00		Ross H		,			Trever Strembled kick good		5-6			14 - 14	
Coldwater Coldwater	10:22 03:53		Ross H		•			Trever Stromblad kick good		4-2 7-7			21 - 14 28 - 14	
Coldwater	03:53		Ross H		-			Trever Stromblad kick good		1-9			26 - 14 35 - 14	
	01:02		Ross H		•		m Nick Johnson	Trevor Stromblad kick good		13-			35 - 14 35 - 21	
Delphos St. John	08:15	4tN	Curus I	_audick	iiyap	วสรร เเด	m Nick Johnso	n Jay Geise kick good		13-	DQ		JD - ZT	



# Coldwater vs Elyria Catholic November 5, 2005 at Cavalier Stadium Division IV - Region 14 Quarterfinal - Final Statistics



Score by Quarters	<u>1</u>	<u>2</u>	<u>3</u>	<u>4</u>	<u>Final</u>	<u>Records</u>
Coldwater	7	7	7	7	28	11 - 0
Elyria Catholic	6	0	0	0	6	8 - 3

		<u>Coldwater</u>	Elyria Catholic
	First Downs	21	9
	by Run	11	6
<u>ĕ</u> .	by Pass	8	2
Offensive	by Penalty	2	1
ě	Rushes - Yards	38-167	33-112
	Passes Comp - Att - Yds - Int	18-23-191-1	4-8-33-1
	Total Offensive Plays - Yards	61-358	41-145
_	Punt Returns - Avg - Long	1-0-0	1-10-10
Kicking Game	Kickoff Returns - Avg - Long	2-28-40	5-16-32
Kicking Game	Field Goals Made - Att - Long	0-0-0	0-1-0
	Punts - Average - Long	2-46-50	3-44-59
v	Interceptioned By	1	1
Turn-	Fumbles - Lost	0-0	0-0
- 0	Penalties - Yards	2-20	8-63

	Col	dwa	ter					Elyr	ia Ca	tholi	С			
Rushing		Att	Yds	TD	Lg	Avg		Rushing	Att	Yds	TD	Lg	Avg	
Ross Homan		18	72	3	30	4.0		Ricardo Benson	4	24	0	14	6.0	
Steve Borger		9	53	1	23	5.9		Jock Taylor	6	13	0	4	2.2	
Tony Harlamert		7	39	0	10	5.6		Robert McFarland	8	19	0	9	2.4	
Tyler Kunk		2	6	0	4	3.0		Chase Mason	15	56	0	11	3.7	
Sam Slavik		2	-3	0	-1	-1.5								
<u>Passing</u>		Att	Cmp	<u>Int</u>	<u>Yds</u>	TD	Lng	Passing	Att	<u>Cmp</u>	<u>Int</u>	Yds	TD	Lng
Steve Borger		23	18	1	191	0	35	Robert McFarland	8	4	1	33	0	20
Sam Slavik		0	0	0	0	0	0							
Receiving		Cat	<u>Yds</u>	<u>TD</u>	<u>Lng</u>	<u>Avg</u>		Receiving	<u>Cat</u>	<u>Yds</u>	<u>TD</u>	<u>Lng</u>	<u>Avg</u>	
Ross Homan		5	31	0	25	6.2		Richie Baker	2	19	0	20	9.5	
Brady Geier		4	45	0	21	11.3		Jonathan Fitch	1	4	0	4	4.0	
Ryan Geier		7	72	0	19	10.3		Kyle Arroyo	1	10	0	10	10.0	
Devin Swartzel		1	8	0	8	8.0								
Justin Kahlig		1	35	0	35	35.0								
<u>Punting</u>		<u>No</u>	<u>Yds</u>	<u>Avg</u>	<u>Lng</u>	Blk		<u>Punting</u>	<u>No</u>		<u>Avg</u>		<u>Blk</u>	
Brady Geier		2	92	46	50	0		Robert McFarland	3	131	43.7	59	0	
Punt Returns		No	<u>Yds</u>	<u>TD</u>	<u>Lng</u>			Punt Returns	<u>No</u>	<u>Yds</u>	<u>TD</u>	<u>Lng</u>		
Justin Kahlig		1	0	0	0			Kyle Arroyo	1	10	0	10		
Kick Returns		<u>No</u>	<u>Yds</u>	<u>TD</u>	Lng			Kick Returns	<u>No</u>		TD	<u>Lng</u>		
Brady Geier		2	55	0	40			Ricardo Benson	2	58	0	32		
								Chuck Martin	1	0	0	0		
								Patrick Flanagan	1	0	0	0		
								Chase Mason	1	22	0	22		
Team	Time	Otr	Scorin	a Plav				Conversion		Plays-	/ds		Score	
Elyria Catholic	03:03				40 vd ii	ntercent	tion return	kick failed		1-14y3 1-4			0 - 6	
Coldwater	00:07		Ross H		•			Trevor Stromblad kick good		8-7			7 - 6	
Coldwater	02:02		Steve E		•			Trevor Stromblad kick good		12-			14 - 6	
Coldwater	01:23		Ross H	•	•			Trevor Stromblad kick good		10-			21 - 6	
Coldwater	06:31		Ross H		•			Trevor Stromblad kick good		10-			28 - 6	

#### Coldwater vs Bellville Clear Fork November 12, 2005 at Kenton Robinson Stadium Final Statistics



Score by Quarters	<u>1</u>	<u>2</u>	<u>3</u>	<u>4</u>	<u>Final</u>	Records
Coldwater	28	7	7	3	45	12 - 0
Bellville Clear Fork	0	0	0	0	0	8 - 4

			<u>Coldwater</u>	<u>Clear Fork</u>
		First Downs	16	7
		by Run	9	2
	ĕ.	by Pass	5	5
	Offensive	by Penalty	2	0
	ě	Rushes - Yards	34-130	35-16
		Passes Comp - Att - Yds - Int	9-11-144-0	5-9-46-1
		Total Offensive Plays - Yards	45-274	44-62
	_	Punt Returns - Avg - Long	7-12-33	0-0-0
	€ €	Kickoff Returns - Avg - Long	0-0-0	6-17-31
;	Kicking Game	Field Goals Made - Att - Long	1-1-23	0-0-0
_		Punts - Average - Long	1-26-26	8-31-41
	-i	Interceptioned By	1	0
	overs	Fumbles - Lost	2-0	3-0
'	- 0	Penalties - Yards	5-38	3-25

	Coldw	otor					Bellvill	lo Cl	oor F	ork			
	Coldw	ater					pellylli	e Cl	ear F	UFK			
Rushing Ross Homan Steve Borger Tyler Kunk Tony Harlamert Justin Bruns Sam Slavik	At 8	33 340 3 31 27 1	TD 2 1 0 1 0 0	<b>Lg</b> 6 15 14 8 1 0	Avg 4.1 6.7 5.2 2.5 1.0 -1.0		Rushing Chris Bailey Andy Bailey Uriah Landoll Nate Tackett Nik Weirich Jarad Hayes Joe Fraley Justin Fellure Landon Walker Mike Brown	Att 3 11 1 8 4 1 3 2 1	Yds 6 25 1 19 -26 2 -17 4 2	TD 0 0 0 0 0 0 0	Lg 3 5 1 6 4 2 4 6 2 0	2.0 2.3 1.0 2.4 -6.5 2.0 -5.7 2.0 0.0	
<u>Passing</u> Steve Borger Sam Slavik	<u>At</u> 10	_	<u>Int</u> 0 0	<u>Yds</u> 132 12	<b>TD</b> 2 0	<u>Lng</u> 33 12	Passing Nik Weirich Joe Fraley	<u>Att</u> 4 5	<u>Cmp</u> 1 4	<u>Int</u> 1 0	<b>Yds</b> 7 39	<u>TD</u> 0 0	<b>Lng</b> 7 18
Receiving Gaston Pleiman Justin Kahlig Ross Homan Brady Geier Brian Brunswick Tony Harlamert Devin Swartzel	Ca	19 33 30 30 45 7 -2	TD 0 1 0 1 0 0 0	30 24 7 -2	19.0 33.0 30.0 15.0 7.0		Receiving Colt Browne David Parrott Jeb Miller Seth Oyster Mike Brown	<u>Cat</u> 1 1 1 1	Yds 7 12 18 6 3	TD 0 0 0 0	Lng 7 12 18 6 3	Avg 7.0 12.0 18.0 6.0 3.0	
<u>Punting</u> Cory Klenke	<u>No</u>		<u><b>Avg</b></u> 26	<u>Lng</u> 26	<u>Blk</u> 0		Punting Jeb Miller	<u>No</u> 8	<u>Yds</u> 248	<u><b>Avg</b></u> 31	<u>Lng</u> 41	<u>Blk</u> 0	
Punt Returns Brady Geier Justin Kahlig Matt Hoyng	No.	33 33	<b>TD</b> 0 0 0	<u>Lng</u> 23 33 16			Punt Returns	<u>No</u>	<u>Yds</u>	<u>TD</u>	<u>Lng</u>		
Kick Returns	<u>No</u>	Yds	<u>TD</u>	<u>Lng</u>			Kick Returns Colt Browne David Parrott	<b>No</b> 5 1	Yds 81 22	<b>TD</b> 0 0	<u>Lng</u> 31 22		
Team T Coldwater Coldwater Coldwater Coldwater Coldwater Coldwater Coldwater Coldwater	07:00 1s 05:28 1s 03:15 1s 00:00 1s 03:13 2nd 07:27 3rd	t Ross H	Borger 5 Kahlig 3 Ioman 4 Geier 13 Ioman 5	3 yd pa yd run 3 yd pas yd run t 3 yd r	ss from ss from un	Steve Borger Steve Borger goal	Conversion Trevor Stromblad kick good		Plays-\\ 7-5 1-6 2- 3-3 9-5 4-2 15-	53 67 8 8 88 52		7 - 0 14 - 0 21 - 0 28 - 0 35 - 0 42 - 0 45 - 0	

#### **Coldwater vs Huron**



### November 19, 2005 at Findlay Donnell Stadium Division IV - Region 14 Regional Final - Final Statistics



Score by Quarters	<u>1</u>	<u>2</u>	<u>3</u>	<u>4</u>	<u>Final</u>	<b>Records</b>
Coldwater	0	21	0	7	28	13 - 0
Huron	0	0	0	0	0	11 - 2

		<u>Coldwater</u>	<u>Huron</u>
	First Downs	16	9
	by Run	4	7
<u>×</u>	by Pass	12	1
Offensive	by Penalty	0	1
ğ	Rushes - Yards	25-85	35-110
	Passes Comp - Att - Yds - Int	20-27-308-0	3-14-28-3
	Total Offensive Plays - Yards	52-393	49-138
	Punt Returns - Avg - Long	4-6-9	1-4-4
ij e	Kickoff Returns - Avg - Long	1-10-10	5-21-24
Kicking Game	Field Goals Made - Att - Long	0-0-0	0-0-0
	Punts - Average - Long	3-40-57	5-35-47
F.	Interceptioned By	3	0
Turn- overs	Fumbles - Lost	0-0	0-0
- 0	Penalties - Yards	8-81	1-5

	Col	dwa	ter					Huron						
Rushing		Att	Yds	TD	La	Avg		Rushing	Att	Yds	TD	<u>Lg</u>	Avg	
Ross Homan		14	52	1	9	3.7		Trevor Greenawalt	19	59	0	18	3.1	
Steve Borger		7	28	0	8	4.0		Calvin Black	3	6	0	5	2.0	
Tony Harlamert		2	9	0	5	4.5		Evan Deluca	1	2	0	2	2.0	
Sam Slavik		2	-4	0	-2	-2.0		Nick Basting	6	17	0	8	2.8	
								Tony Woods	6	26	0	9	4.3	
<u>Passing</u>		<u>Att</u>	Cmp	<u>Int</u>	<u>Yds</u>	<u>TD</u>	<u>Lng</u>	<u>Passing</u>	<u>Att</u>	Cmp	<u>Int</u>	<u>Yds</u>	<u>TD</u>	<u>Lng</u>
Steve Borger		27	20	0	308	3	84	Nick Basting	14	3	3	28	0	18
Receiving			<u>Yds</u>	TD	<u>Lng</u>			Receiving		<u>Yds</u>	<u>TD</u>	<u>Lng</u>	<u>Avg</u>	
Gaston Pleiman		1	11	0	11	11.0		Calvin Black	2	23	0	18	11.5	
Ross Homan		5	60	0	27	. — . •		Trevor Greenawalt	1	5	0	5	5.0	
Ryan Geier		1	8	0	8	8.0								
Brady Geier		7	181	2	-	25.9								
Justin Kahlig Devin Swartzel		2	23 15	1	10	11.5 5.0								
Brian Brunswick		ა 1	10	0	-	10.0								
BIIdii Biuliswick		ı	10	U	10	10.0								
<u>Punting</u>		<u>No</u>		<u>Avg</u>	Lng	<u>Blk</u>		<u>Punting</u>	<u>No</u>	<u>Yds</u>	<u>Avg</u>	<u>Lng</u>	<u>Blk</u>	
Brady Geier		3	121	40.3	57	0		Kirk Brown	5	177	35.4	47	0	
Punt Returns		No	<u>Yds</u>	TD	Lng			Punt Returns	<u>No</u>	<u>Yds</u>	<u>TD</u>	<u>Lng</u>		
Brady Geier		1	3	0	3			Calvin Black	1	4	0	4		
Justin Kahlig		3	19	0	9									
Kick Returns		<u>No</u>	<u>Yds</u>	<u>TD</u>	<u>Lng</u>			Kick Returns	<u>No</u>	<u>Yds</u>	<u>TD</u>	<u>Lng</u>		
Brady Geier		1	10	0	10			Calvin Black	2	43	0	23		
								Kirk Brown	3	62	0	24		
Toom	Time	04-	Scorin	a Dlav				Conversion		Plays-	/do		Score	
<u>Team</u> Coldwater	10:39				vd nac	s from '	Steve Borger			<u>-14ys-</u> 11-			7 - 0	
Coldwater	06:28			_			Steve Borger	=		3-9			14 - 0	
Coldwater	03:22		•		i yd run		Clove Borger	Trevor Stromblad kick good		3-6			21 - 0	
Coldwater	07:16				,		Steve Borger	Trevor Stromblad kick good		7-5			28 - 0	
Joidinator	37.10	701	J. auy	20101 3	, a pas		Doigoi	110701 Ollombiad Not good		1-0	- 1		20 0	

#### **Coldwater vs Lemon-Monroe**



## November 26, 2005 at Dayton Welcome Stadium Division IV State Semi-Finals - Final Statistics



Score by Quarters	<u>1</u>	<u>2</u>	<u>3</u>	<u>4</u>	<u>Final</u>	<b>Records</b>
Coldwater	7	7	7	14	35	14 - 0
Lemon-Monroe	0	0	0	0	0	12 - 2

		<u>Coldwater</u>	<b>Lemon-Monroe</b>
	First Downs	19	10
	by Run	11	1
<u>ķ</u>	by Pass	8	7
Offensive	by Penalty	0	2
Off	Rushes - Yards	42-153	2126
	Passes Comp - Att - Yds - Int	11-18-192-0	15-29-102-1
	Total Offensive Plays - Yards	60-345	50-76
_	Punt Returns - Avg - Long	6-15-42	3-2-7
Cicking Game	Kickoff Returns - Avg - Long	1-30-30	6-16-23
Kicking Game	Field Goals Made - Att - Long	0-0-0	0-1-0
	Punts - Average - Long	4-33-35	9-36-63
ı s	Interceptioned By	1	0
Turn- overs	Fumbles - Lost	3-2	1-0
- 0	Penalties - Yards	6-67	1-11

	Coldwater	Lemon-Monroe						
Rushing Steve Borger Ross Homan Tony Harlamert Tyler Kunk Sam Slavik	Att         Yds         TD         Lg         Avg           7         -25         0         8         -3.6           24         144         3         23         6.0           4         11         0         5         2.8           5         27         1         11         5.4           2         -4         0         -2         -2.0	Rushing         Att         Yds         TD         Lg         Avg           Tad Kilburn         1         3         0         3         3.0           Jared Ferguson         8         20         0         11         2.5           Tyler Osterman         11         -38         0         4         -3.5           Josh Herron         1         -11         0         -11         -11.0						
<u>Passing</u> Steve Borger Sam Slavik	Att         Cmp         Int         Yds         TD         Lng           18         11         0         192         1         43           0         0         0         0         0         0	Passing         Att Cmp         Int         Yds         TD         Lnc           Tad Kilburn         2         0         0         0         0         0         0           Tyler Osterman         27         15         1         102         0         26						
Receiving Ryan Geier Devin Swartzel Justin Kahlig Brady Geier Ross Homan	Cat         Yds         TD         Lng         Avg           2         15         0         9         7.5           1         13         0         13         13.0           3         62         0         33         20.7           3         70         1         43         23.3           2         32         0         25         16.0	Receiving         Cat         Yds         TD         Lng         Avg           Josh Herron         5         28         0         13         5.6           Braden McMonigle         3         42         0         26         14.0           Jared Ferguson         3         12         0         21         4.0           Shae Michael         3         13         0         11         4.3           Pat Harrington         1         7         0         7         7.0						
Punting Brady Geier	No         Yds         Avg         Lng         Blk           4         130         32.5         35         0	Punting         No         Yds         Avg         Lng         Blk           Tad Kilburn         2         61         30.5         31         0           Tyler Ott         7         265         37.9         63         0						
Punt Returns Brady Geier Justin Kahlig	No Yds TD Lng 2 32 0 32 4 58 0 42	Punt ReturnsNoYdsTDLngJosh Herron3707						
Kick Returns Brady Geier	No Yds TD Lng 30 30	Kick Returns         No         Yds         TD         Lng           Josh Herron         3         47         0         23           Tad Kilburn         1         14         0         14           Jared Ferguson         2         32         0         17						
Team Coldwater Coldwater	Time Qtr Scoring Play  04:46 1st Ross Homan 1 yd run  03:36 2nd Ross Homan 4 yd run	Conversion         Plays-Yds         Score           Trevor Stromblad kick good         13-52         7 - 0           Trevor Stromblad kick good         8-80         14 - 0						
Coldwater Coldwater Coldwater	05:53 3rd Brady Geier 43 yd pass from Steve Borg 11:53 4th Ross Homan 23 yd run 05:51 4th Tyler Kunk 11 yd run	er         Trevor Stromblad kick good         1-43         21 - 0           Trevor Stromblad kick good         4-56         28 - 0           Trevor Stromblad kick good         1-11         35 - 0						



### Coldwater vs Youngstown Mooney December 3, 2005 at Canton Fawcett Stadium **Division IV State Championship - Final Statistics**



Coldwater

Coldwater

11:54

07:53

3rd Ross Homan 15 yd run

3rd Brady Geier 43 yd pass from Steve Borger

Score by Quarters	<u>1</u>	<u>2</u>	<u>3</u>	<u>4</u>	<u>Final</u>	Records
Coldwater	13	7	13	0	33	15 - 0
Youngstown Mooney	3	6	0	0	9	12 - 3

		<u>Coldwater</u>	<u>Mooney</u>
	First Downs	12	9
	by Run	4	7
<u>ĕ</u> .	by Pass	8	2
Offensive	by Penalty	0	0
Ď	Rushes - Yards	30-84	42-97
	Passes Comp - Att - Yds - Int	13-18-208-1	4-8-29-0
	Total Offensive Plays - Yards	48-292	50-126
	Punt Returns - Avg - Long	5-8-24	0-0-0
ij e	Kickoff Returns - Avg - Long	3-16-23	6-16-41
Kicking Game	Field Goals Made - Att - Long	0-0-0	1-1-32
	Punts - Average - Long	4-37-46	7-33-41
ī	Interceptioned By	0	1
Turn- overs	Fumbles - Lost	0-0	4-3
- 0	Penalties - Yards	3-29	2-10

	Col	dwa	ter					Youngs	stowr	Mod	oney			
Rushing		Att	Yds	TD	<u>Lg</u>	Avg		Rushing	Att	Yds	<u>TD</u>	<u>Lg</u>	Avg	
Ross Homan		16	70	1	15	4.4		Nate Burney	33	136	0	18	4.1	
Steve Borger		10	9	0	11	0.9		Tony Brunetti	5	-44	0	1	-8.8	
Tony Harlamert		3	7	0	3	2.3		Pat Kelley	3	6	0	2	2.0	
Team		1	-2	0	-2			Dan McCarthy	1	-1	0	-1	-1.0	
<u>Passing</u>		<u>Att</u>	Cmp	<u>Int</u>	Yds	<u>TD</u>	<u>Lng</u>	Passing	Att	Cmp	<u>Int</u>	<u>Yds</u>	<u>TD</u>	Lng
Steve Borger		18	13	1	208	3	42	Tony Brunetti	8	4	0	29	0	16
Receiving		<u>Cat</u>	<u>Yds</u>	<u>TD</u>	<u>Lng</u>	<u>Avg</u>		Receiving	<u>Cat</u>		<u>TD</u>	<u>Lng</u>	<u>Avg</u>	
Brian Brunswick		1	6	0	6	6.0		Pat Kohowski	1	16	0	16	16.0	
Justin Kahlig		1	35	1	35	35.0		Dan McCarthy	1	15	0	15	15.0	
Ryan Geier		3	33	0	20			Desmond Marrow	1	2	0	2	2.0	
Brady Geier		5	105	2		21.0		Nate Burney	1	-4	0	-4	-4.0	
Ross Homan		2	22	0	-	11.0								
Devin Swartzel		1	7	0	7	7.0								
Punting		<u>No</u>		<u>Avg</u>		<u>Blk</u>		Punting	<u>No</u>	_		<u>Lng</u>	<u>Blk</u>	
Brady Geier		4	146	36.5	46	1		Will Kandray	7	230	32.9	41	0	
Punt Returns		No	Yds	<u>TD</u>	Lng			Punt Returns	No	Yds	TD	Lng		
Justin Kahlig		5	39	0	24									
Kick Returns		No	<u>Yds</u>	<u>TD</u>	<u>Lng</u>			Kick Returns	<u>No</u>	<u>Yds</u>	<u>TD</u>	<u>Lng</u>		
Ross Homan		2	37	0	23			Pat Kelley	1	16	0	16		
Brady Geier		1	12	0	12			Ken Coleman	2	54	0	41		
								Mike McGlone	2	10	0	8		
								Lou Salreno	1	16	0	16		
Team	Time	Qtr	Scorin	g Play				Conversion		Plays-	/ds		Score	
Coldwater	10:28				35 vd na	ass from	Steve Borge			6-6			6 - 0	
Youngstown Mooney	07:41			ndray 3			go			9-6			6 - 3	
Coldwater	03:08			•	•	•	e return	Trevor Stromblad kick good		1-6			13 - 3	
Youngstown Mooney	11:48				•		punt return	kick failed		1-3			13 - 9	
Coldwater	08:26						Steve Borger	Trevor Stromblad kick good		8-7	73		20 - 9	

Trevor Stromblad kick good

kick failed

1-15

4-65

27 - 9

33 - 9

## **Final Stats**



#### Coldwater Cavaliers 2005 Season Statistics

#### Midwest Athletic Conference Champs #1 in Final Division IV AP Poll Division IV Region 14 Champions Division IV State Champions

QB Rating

	Score Coldwo Oppon		174 205 25 27	121	<b>4</b> 86 21	<u>Total</u> 586 87	3	<b>Avg</b> 39.07 5.8
		C	oldwater	Oppone	ents	Sched	dule	
	First Downs		258		155	Kenton	W	40 - 6
	by Run		143		89	Marion Local	W	38 - 7
<u>×</u>	by Pass		104		57	New Bremen	W	40 - 0
Offensive	by Penalty		11		9	Dublin Jerome	W	28 - 3
Đ	Rushes - Yards	53	36 - 2812	511 - 1	627	St. Henry	W	31 - 7
	Passes Comp-Att-Yds-Int	172 - 257 -	2724 - 4	90 - 239 - 977	- 24	Parkway	W	70 - 0
	Total Offensive Plays - Yar	ds 79	93 - 5536	750 - 2	604	Minster	W	48 - 7
	Punt Returns - Avg - Long	57	- 8.5 - 59	13 - 2.2	- 10	Versailles	W	31 - 21
(icking Game	Kickoff Returns - Avg - Lon	ıg 26 -	22.6 - 75	82 - 17.4	- 56	Fort Recovery	W	56 - 0
Kicking Game	Field Goals Made - Att - Lo	ong	5 - 6 - 38	2 - 5	- 32	St. Johns	W	35 - 21
	Punts - Avg - Long - Block	40 - 36.	1 - 61 - 1	86 - 33.4 - 63	3 - 2	Elyria Catholic	W	28 - 6
ب 8	Interceptioned By		24		4	Clear Fork	W	45 - 0
Turn- overs	Fumbles - Lost		18 - 5	23	- 10	Huron	W	28 - 0
- 0	Penalties - Yards		85 - 719	58 -	388	Lemon Monroe	W	35 - 0
	Turnover Margin		+ 25			Cardinal Mooney	W	33 - 9

		- 1	01-4	
าเทต	แงเสเ	ıaı	Stati	istics

Rushing	<u>Att</u>	<u>Yds</u>	<u>TD</u>	<u>Lng</u>	Avg	<u>Passing</u>	<u>Att</u>	<u>Cmp</u>	<u>Int</u>	<u>Yds</u>	<u>TD</u>	NCAA	NFL
Steve Borger	121	482	7	37	4.0	Steve Borger	241	166	3	2651	29	198.5	140.2
Justin Bruns	28	190	3	95	6.8	Cory Klenke	1	1	0	24	0		
Kyle Dues	9	39	1	17	4.3	Dusty Rutschilling	0	0	0	0	0		
Brady Geier	1	12	0	12	12.0	Sam Slavik	15	5	1	49	0		
Ryan Geier	2	-12	0	5	-6.0								
Tony Harlamert	76	384	3	26	5.1	<u>Punting</u>	No	Yds	Avg	Lng	Blk		
Ross Homan	216	1395	26	90	6.5	Brady Geier	37	1347	36.4	61	1		
Doug Kahlig	5	18	1	13	3.6	Cory Klenke	1	26	26.0	26	0		
Cory Klenke	11	38	1	18	3.5	Mario de la Rosa	1	36	36.0	36	0		
Tyler Kunk	40	212	2	40	5.3	<u>Kickoffs</u>	No	<u>Yds</u>	Avg	Lng			
Dusty Rutschilling	4	9	0	7	2.3	Trevor Stromblad	100	5006	50.1	60			
Sam Slavik	15	6	0	14	0.4	Kelvin Bruns	2	82	41	47			
Joe Wermert	7	41	0	12	5.9	Field Goals	<u>Att</u>	<u>Cmp</u>	Avg	Lng	Blk		
Team	1	-2	0	-2	-2.0	Trevor Stromblad	6	5	28.7	38	0		
						Makes: 31, 24, 24, 38	3 & 23 y	ards. N	∕lissed:	32 yard	s		
Receiving	Cat	<u>Yds</u>	<u>TD</u>	Lng	Avg								
Brian Brunswick	6	60	1	16	10.0	<u>PATs</u>	<u>Att</u>	<u>Cmp</u>					
Brady Geier	49	870	14	84	17.8	Trevor Stromblad	78	74					
Ryan Geier	23	363	3	45	15.8								
Tony Harlamert	1	-2	0	-2	-2.0	<u>Interceptions</u>	<u>No</u>	<u>Yds</u>	<u>TD</u>	Avg			
Ross Homan	31	488	4	73	15.7	Brady Geier	11	122	1	11.1			
Matt Hoyng	2	14	0	9	7.0	Ryan Geier	4	35	1	8.75			
Dean Howell	1	24	0	24	24.0	Ross Homan	1	31	1	31			
Justin Kahlig	25	460	6	35	18.4	Matt Hoyng	1	51	0	51			
Tyler Kunk	2	18	0	13	9.0	Justin Kahlig	2	46	0	23			
Gaston Pleiman	13	186	0	30	14.3	Cory Klenke	1	0	0	0			
Devin Swartzel	18	232	1	39	12.9	Trevor Stromblad	2	79	0	39.5			
Joe Wermert	1	11	0	11	11.0	Joe Wermert	2	116	0	58			
Punt Returns	No	Yds	<u>TD</u>	Lng		Kick Returns		<u>No</u>	Yds	<u>TD</u>	Lng		
Brady Geier	28	272	1	59		Justin Bruns		2	11	0	11		
Ross Homan	1	15	0	0		Brady Geier		14	379	0	75		
Matt Hoyng	5	16	0	0		Ross Homan		9	172	0	59		
Justin Kahlig	23	179	0	0		Mark Steinbruner		1	26	0	26		

## **Other Items of Interest**

### THE OHIO HIGH SCHOOL ATHLETIC ASSOCIAITION 2005 STATE FOOTBALL BRACKET

PAGE 1 OF 2

State Semifinals State Finals DIVISION I 13-0 Hilliard Davidson 10 Sat., Nov. 26 - 7:00 p.m. Cincinnati St. Xavier 24 at Miami University Yager Stadium Click to view contact info 13-0 Cincinnati St. Xavier 17 Cincinnati St. Xavier Sat., December 3 - 7:00 p.m. **Division I State Champion** Canton Fawcett Stadium 12-0 Lakewood St. Edward 17 Sat., Nov. 26 - 1:00 p.m. at Univ. of Akron Rubber Bowl Click to view contact info Massillon Washington 17 21 12-1 Massillion Washington **DIVISION II** 13-0 Tallmadge 14 Fri., Nov. 25 - 7:30 p.m. Canfield 29 at Twinsburg Tiger Stadium Click to view contact info 13-0 Canfield 17 Fri., December 2 - 7:00 p.m. **Toledo Central Catholic** Massillon Paul Brown 12-1 Toledo Central Catholic Tiger Stadium **Division II State Champion** 24 Fri., Nov. 25 - 7:30 p.m. at Dublin Coffman H.S. Stadium Toledo Central Catholic 31 Click to view contact info 11-2 Dayton Carroll 21 **DIVISION III** 11-2 Akron Buchtel 24 Fri., Nov. 25 - 7:30 p.m. Steubenville at Canton Fawcett Stadium 28 Click to view contact info 13-0 Steubenville 35 Fri., December 2 - 11:00 a.m. Steubenville Massillon Paul Brown 7 **Division III State Champion** 12-1 Clyde Tiger Stadium Fri., Nov. 25 - 7:30 p.m. at Findlay Donnell Stadium Columbus St. Francis DeSales Click to view contact info Columbus St. Francis DeSales 16

## THE OHIO HIGH SCHOOL ATHLETIC ASSOCIAITION 2005 STATE FOOTBALL BRACKET

PAGE 2 OF 2

State Finals

State Semifinals

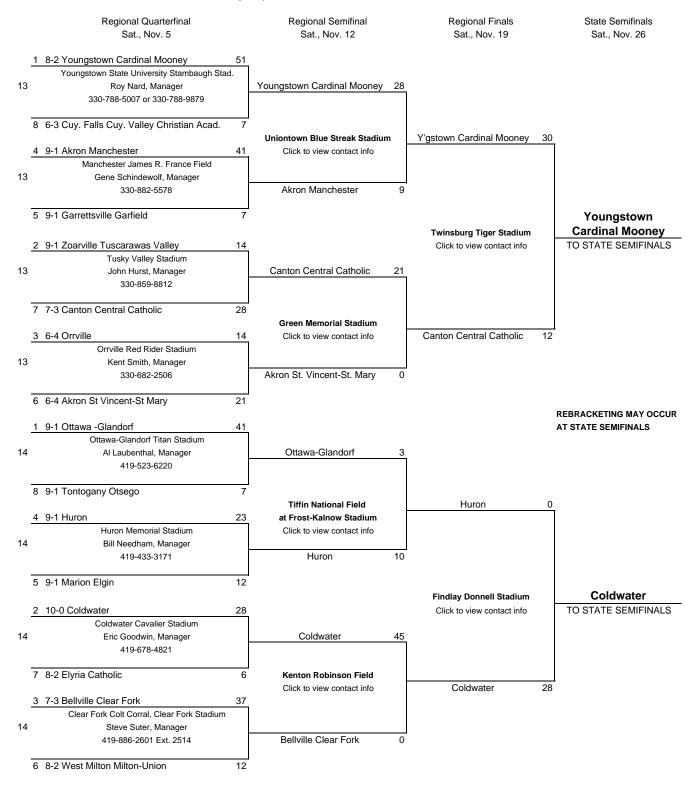
**DIVISION IV** 11-2 Youngstown Cardinal Mooney 20 Sat., Nov. 26 - 7:00 p.m. at Steubenville Harding Stadium Youngstown Cardinal Mooney Click to view contact info Coldwater 13-0 Bellaire 13 Sat., December 3 - 11:00 a.m. **Division IV State Champion** Canton Fawcett Stadium 13-0 Coldwater 35 Sat., Nov. 26 - 7:00 p.m. at Dayton Welcome Stadium Coldwater 33 Click to view contact info 12-1 Monroe Lemon-Monroe 0 **DIVISION V** 13-0 North Lima South Range 28 Fri., Nov. 25 - 7:30 p.m. Hamler Partick Henry at Fremont Ross Harmon Stadium Click to view contact info 13-0 Hamler Patrick Henry 48 Fri., December 2 - 3:00 p.m. **Hamler Patrick Henry** Canton Fawcett Stadium 11-2 Centerburg **Division V State Champion** Fri., Nov. 25 - 7:30 p.m. at Grove City Greyhound Stadium Cincinnati Hills Christian Academy Click to view contact info 13-0 Cincinnati Hills Christian Academy 23 **DIVISION VI** 10-3 Steubenville Catholic Central 36 Sat., Nov. 26 - 7:00 p.m. Steubenville Catholic Central at Centon Central Catholic H.S. Click to view contact info 10-3 Newark Catholic 35 Sat., December 3 - 3:00 p.m. **Delphos St. John's** Massillon Paul Brown **Division VI State Champion** 13-0 Bascom Hopewell-Loudon 7 Tiger Stadium Sat., Nov. 26 - 7:00 p.m. at Tiffin National Field at Frost-Kalnow Stad. Click to view contact info Delphos St. John's 28 11-2 Delphos St. John's 31

### OHIO HIGH SCHOOL ATHLETIC ASSOCIATION 2005 FOOTBALL TOURNAMENT

**DIVISION IV PAGE 1 OF 2** 

#### Click on site name to access site address, manager and media contact information.

All Games start at 7:00 PM unless listed differently. Top Team is home team.

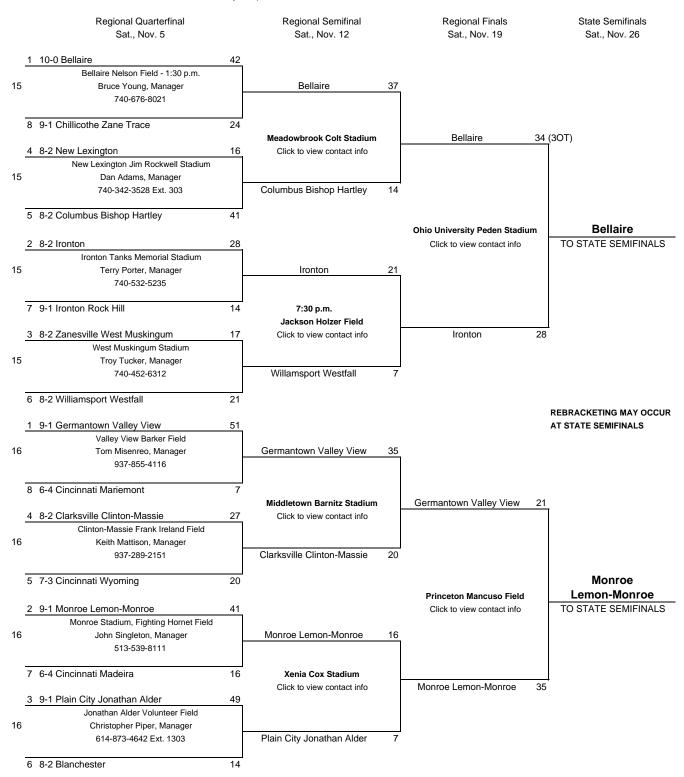


### OHIO HIGH SCHOOL ATHLETIC ASSOCIATION 2005 FOOTBALL TOURNAMENT

#### **DIVISION IV PAGE 2 OF 2**

#### Click on site name to access site address, manager and media contact information.

All Games start at 7:00 PM unless listed differently. Top Team is home team.



## FINAL OHSAA COMPUTER RANKINGS DIVISION - IV REGION - 14

_	LEVEL-1	LEVEL-2	AVERAGE	RANK	CITY	HIGH SCHOOL NAME	W	L
	45.5000	211.0000	25.6500	1	OTTAWA	OTTAWA-GLANDORF	9	1
	40.0000	205.0000	24.5000	2	COLDWATER	COLDWATER	10	0
	34.5000	185.5000	22.0000	3	BELLVILLE	CLEAR FORK	7	3
	41.0000	172.5000	21.3500	4	HURON	HURON	9	1
	37.5000	155.5000	19.3000	5	MARION	ELGIN	9	1
	35.5000	155.5000	19.1000	6	WEST MILTON	MILTON-UNION	8	2
	36.0000	144.5000	18.0500	7	ELYRIA	ELYRIA CATHOLIC	8	2
	41.0000	136.0000	17.8370	8	TONTOGANY	OTSEGO	9	1
	37.0000	128.0000	16.6290	9	ROSSFORD	ROSSFORD	7	3
	30.0000	124.0000	15.5250	10	WAUSEON	WAUSEON	7	3
	35.0000	117.5000	15.3680	11	PEMBERVILLE	EASTWOOD	8	2
	30.5000	91.0000	12.2410	12	WELLINGTON	WELLINGTON	7	3
	29.0000	93.0000	12.2000	13	CALEDONIA	RIVER VALLEY	7	3
	22.5000	85.5000	10.8000	14	MILAN	EDISON	5	5
	18.0000	90.0000	10.8000		OAK HARBOR	OAK HARBOR	4	6
	20.5000	81.0000	10.1500	16	BELLEFONTAINE	BENJAMIN LOGAN	5	5
	24.5000	68.5000	9.3000	17	SPARTA	HIGHLAND	6	4
	23.0000	62.5000	8.6130	18	LEWISTOWN	INDIAN LAKE	5	5
	17.5000	58.5000	7.7190	19	LA GRANGE	KEYSTONE	4	6
	21.0000	42.0000	6.9993	20	MILLBURY	LAKE	5	4
	18.5000	44.0000	6.2500	21	BUCYRUS	BUCYRUS	5	5
	13.5000	44.0000	5.7500	22	PORT CLINTON	PORT CLINTON	3	7
	15.5000	30.0000	4.5500	23	PAULDING	PAULDING	4	6
	13.5000	22.5000	3.6220	24	GENOA	GENOA AREA	3	7
	9.0000	23.0000	3.2000	25	UPPER SANDUSKY	UPPER SANDUSKY	2	8
	10.5000	18.5000	2.9000	26	MANSFIELD	ONTARIO	3	7
	4.5000	18.5000	2.3000	27	GALION	GALION	1	9
	8.0000	4.5000	1.2540	28	LORAIN	CLEARVIEW	2	8
	4.5000	0.0000	0.5000	29	ARCHBOLD	ARCHBOLD	1	8
	0.0000	0.0000	0.0000	30	LIMA	BATH	0	10
	0.0000	0.0000	0.0000		SWANTON	SWANTON	0	10

## **Other Items of Interest**

Win the Last Game December 2, 2005

For many of you it all started long before this season began. It started before the Monday after losing that heart wrenching game to Versailles.

Everyday in the weight room many of you remained true to the goals that you yourselves had established. Throughout the spring and summer months you were the ones willing not to just dream of being a **CHAMPION**, but to do the things it takes to be a **CHAMPION**.

You were the ones that made 2-a-days just another step in reaching your goals.

First came Crestview. I remember their coach coming and saying, "I'm sorry, but we can't take anymore, we're going home."

Next, it was Van Wert of the WBL. And before we knew it, it was upon us, and you were ready for the opportunity to realize the goals that you had established.

Marion Local, New Bremen, and a chance to play at Division 2 Dublin Jerome.

Back to the league with another "Big Game" with St. Henry.

Parkway, Minster, and finally the chance to play the Tigers with everything on the line. We played like **CHAMPIONS** in the next "Big Game."

The Fort led us to the opportunity to play for the **MAC CHAMPIONSHIP** vs. Delphos. After all the hard work, we knew we did not want to share this with anyone.

We were in the tourney at the #2 seed.

Elyria Catholic with no class, Clear Fork with no pass, Huron with great size, and Monroe even with help from grown men could not keep you from your appointed opportunity at Canton Fawcett Stadium. This was our goal. The ultimate goal - to have the opportunity to...

#### Win the Last Game

Obviously, there is no assurance at this point. But there is the opportunity. May we each be brave enough to knock on this door of opportunity, and if it doesn't open, may we each reach even deeper and kick the door down.

The opponent is worthy. It won't be easy. As a matter of fact it will be hard, but that's what will make being a **CHAMPION** even more satisfying.

Congratulations on all you've accomplished, but remember we came here to...

Win the Last Game!

Cavalier Pride!

It's In the Room.

Put it all together!

#### Coach makes bad call

By JOE SCALZO - Youngstown Vindicator Tuesday, November 29, 2005

Anyone who thought this week was going to be boring, think again.

Coldwater High coach John Reed, whose team will play Cardinal Mooney in Saturday's Division IV state final, was asked in a state-wide teleconference Monday how much better Mooney is with quarterback Derrell Johnson on the field.

It was an innocent question with a not-so-innocent answer.

"He brings another facet to their game," Reed said of Johnson, who transferred from Campbell High to Mooney last winter. "It was a great move to get him."

A reporter, picking up on the hint, asked Reed if he thought public schools such as Coldwater were at a disadvantage playing parochial schools such as Mooney.

"I don't think there's any question about that," Reed said. "The town of Coldwater has three or four thousand people and all the kids come from [the same school district].

"It's an un-level playing field. It's nice to be able to go to Campbell and pick out a quarterback. I can only imagine what an all-star team from Mercer County" — where Coldwater is located — "would look like. But that's just the way it is. There's nothing we can do about that."

Strange timing for complaint

From a journalistic standpoint, this is sort of like finding a \$50 bill on the ground. Especially since most coaches use the teleconference as a way to talk about how great their opponents are.

I just question the timing.

I'm not going to go into the public/private debate this week, nor am I going to argue that Reed is wrong to feel that way. But when you complain about parochial schools having an advantage five days before you're going to play in a state championship game, you're basically giving your team an excuse to lose.

And that bugs me.

"It is interesting timing," said Mooney coach P.J. Fecko. "The focus isn't on the game and that's puzzling to me."

Reed shared similar thoughts after his team lost to Ursuline in the 2000 state final, which was the last time the Cavaliers played in the state championship game.

"I think I made the comment back then that you could have an S-10 truck and it could be the best truck it can be, but if it meets a semi going the other way, the semi is going to win," Reed said. "We just have to hope that our speed and tenacity will level things out a little bit [on Saturday]."

Reed was no doubt exaggerating, but what makes those comments so puzzling is the fact that Coldwater enters Saturday's final as the state's top-ranked team.

"When people say things like that, they obviously don't know the facts," Fecko said. "Furthermore, with open enrollment, there's a lot of public schools in the same scenario. There are a lot of athletes around here going to different schools and I'm sure it's the same thing over there [on the northwest side of the state].

"In situations like these, people make assumptions without knowing what they're talking about. But that's what's beautiful about America. You can do that."

Staying away from debate

Regardless of where you stand on the public/private debate — and there's some pretty heated opinions on both sides — the setup isn't going to change this week. And if Coldwater loses this weekend, it's going to sound like sour grapes, which is why so many public school coaches prefer not to talk about it during the season — if at all.

"If you want to find an excuse not to be successful, you can find one," said Canfield coach Mike Pavlansky, whose team will play a parochial school, Toledo Central Catholic, in Friday's Division II state final. "Some years you're too small, too slow or too hurt. We just play the teams on our schedule that we're told to play.

"I don't think it's my place to tell parents where to send their kids."

Obviously, Reed has a pretty good team this year. Maybe his team is at a disadvantage — maybe — but at this point, it's a moot point. All Reed did was give his team an excuse for losing. (Along with some rather spicy bulletin board material for the Cardinals.)

A coach has to make a lot of good calls during the season to get his team to the state final. On Monday, Reed made a bad one.

#### Jays, Cavs hope to double MAC's glory

Lima News - From staff reports 12/03/2005

It's nothing new to the football die-hards in Massillon and Canton, but the Midwest Athletic Conference will be well represented today at the state finals.

Delphos St. John's and Coldwater will try to bring one-third of the state's six state championships to the Lima area. The Blue Jays are shooting for their fourth state title, the Cavaliers their first.

MAC coaches say winning a conference title can be harder than getting a state title.

To get through our league schedule and have an opportunity to play in Week 11 says a lot," Delphos St. John's head coach Todd Schulte said. "Every week you see playoff-caliber teams in Coldwater, Versailles, St. Henry won it last year and Marion Local, who has won a few state titles.

Every week you see high-caliber athletes and high-caliber coaches who go on to be very representative in the playoffs."

No. 1-ranked Coldwater (14-0), which won the MAC title for the second straight year, will meet defending champion Youngstown Mooney (12-2) in the Division IV final at 11 a.m. today at Canton's Fawcett Stadium. Delphos St. John's (12-2) and Steubenville Catholic Central (11-3) will face off in the Division VI final at 3 p.m. today at Massillon's Paul Brown Tiger Stadium.

MAC members have won 12 state titles. This is the fourth time two MAC teams have played in a state final in the same year. The conference has yet to double its treasure, though. Coldwater has suffered both of its state final losses in years when another conference member won it all.

In 1998, Delphos St. John's defeated Lancaster Fisher Catholic for the second of its three consecutive crowns in Division VI, while Coldwater suffered a 23-21 loss to Orrville in the Division IV final.

In 2000, Coldwater fell 49-37 to Youngstown Ursuline, but Marion Local won the Division VI title with a 54-0 drubbing of Mogadore.

The other year was 1999. St. Henry fell to Amanda-Clearcreek in the state final, but St. John's finished off its title run with a 42-10 victory over Norwalk St. Paul.

### **Division IV: Coldwater Wins Championship**

No. 1 Coldwater's granite-wall defense supplied one score and Steve Borger tossed three touchdown passes to lead the Cavaliers to a 33-9 victory Saturday over defending champion Youngstown Mooney in the Division IV state title game.

The Cavaliers (15-0) captured their first football championship in their third trip to the ultimate game.

They lost to Orrville 23-21 in the 1998 final and to Youngstown Ursuline 49-37 in 2000.

The victory also gave the Midwestern Athletic Conference at least one state champion for the third consecutive year and the 12th time in the last 17 years.

Coldwater has averaged almost 40 points a game this season, but the defense has set the tone. The Cavaliers shut out their last three playoff opponents and surrendered just 5.6 points a game for the year.

Mooney (12-3) netted only 126 yards on 50 plays, with three sacks for 43 yards in losses.

Fifth-ranked Mooney fell to 5-2 in state championship games.

With a win, the Cardinals could have moved into a tie for fourth place in football titles. Mooney was without starter Derrell Johnson, a first-team all-state at quarterback along with Coldwater's Steve Borger.

Johnson, who had leg injuries throughout the season, hurt his shin late in last week's 20-13 win over Bellaire in the semifinals.

Junior Tony Brunetti took his place in the starting lineup. Borger completed 12 of 17 passes for 209 yards with one interception.

His scoring throws covered 35 yards to Justin Kahlig and 22 and 42 yards to Brady Geier. Geier had 106 yards on four receptions.

Ross Homan, the Ohio State-bound linebacker and running back, rushed for 70 yards on 16 carries. He had a 15-yard touchdown on the first play of the third quarter that gave the Cavaliers some breathing room.



Nate Burney, a first-team All-Ohioan for Mooney, carried 33 times for 136 yards.

Coldwater led 20-9 after a crazy first half in which Borger threw two touchdown passes and the teams traded big plays on defense and special teams.

Borger hit Kahlig on a pinpoint spiral in the back of the end zone for a 35-yard score on the opening possession. Borger aimed his pass just over the outstretched arm of defender Dom Scarnecchia, with Kahlig leaping high to make the two-handed grab.

After Will Kandray kicked a 32-yard field goal for Mooney, the Cavaliers took a 14-3 lead when Brunetti was chased out of the pocket and hit by Ryan Geier.

The ball popped out, and defensive end Gaston Pleiman scooped it up and coasted 70 yards to the end zone, surrounded by a convoy of blockers.



Mooney countered with a surprise score of its own on the first play of the second quarter.

Dan McCarthy, brother of the quarterback from last year's state championship team, blocked Brady Geier's punt, then unloaded a huge block to spring Robert Walker for a 37-yard touchdown return. Borger showed his athleticism on his second scoring pass.

He took the snap at the left hash,

rolled all the way to the right hash, then threw back across his body to hit Geier, who was streaking along the goal line headed for the left corner.

Coldwater netted just 3 yards in the third quarter, but added two fourth-quarter scores to put the lead out of reach. Homan took a pitch and cut inside, scissoring between two tacklers for the score that pushed the lead to 27-9.

Borger later flipped a short pass into the right flat to Geier, who slipped a tackle and then raced untouched to close the scoring. Brunetti hit 4 of 8 passes for 29 yards but was harassed all day by the Coldwater defense.

The Cavaliers also forced four fumbles, recovering three to lock up the biggest win in school history.

# **Cavaliers knock down Mooney's giants**

By JIM NAVEAU Lima News 12/04/2005

CANTON — Youngstown Mooney's offensive line was big. But Coldwater's offensive line played bigger.

One of the concerns for Coldwater going into its Division IV state football championship game against Youngstown Mooney on Saturday was that the Cardinals offensive line averaged 285 pounds a man. Two of the linemen checked in at more than 300 pounds.

But by any measuring standard, Coldwater's smaller offensive line got the gold medal and Mooney settled for the silver.

Coldwater won the most important competition, outscoring the Cardinals 33-9 to win its first state football championship. The Cavaliers also had the edge in total yards, 293 to 126.

And, while Coldwater's defense teed off on Mooney's backfield for nine tackles for losses, the Cavs offensive linemen gave up only four plays for negative yardage.

Coldwater quarterback Steve Borger operated behind that line for 12 completions in 17 attempts for 209 yards and three touchdowns. He finished the season with 2,652 yards, 29 touchdown passes and only three interceptions.

It was just more of the same thing Coldwater has seen all season.

"He's an excellent athlete. He's come so far from last year. It's easy to block for a guy like that when you know if you give him enough time he's going to make a play," offensive tackle Paul Mathewson said.

And when Borger has time, good things happen, Coldwater coach John Reed said.

"You have to have a triggerman. If you're going to do the offense we do, you have to have a triggerman," Reed said. "I can remember four times where I had us in a bad play today and he got us into a good play."

Coldwater took Mooney's size as a challenge but not a daunting challenge, guard Josh Pax said. "You can't worry about their size. You just have to do the best you can do."

NUMBER SIX: Coldwater became the sixth Midwest Athletic Conference team to win a football state championship. All of them have come since 1989.

St. Henry has won five state football titles, Delphos St. John's has four, Marion Local has won two, Minster has one and one of Versailles' state titles came after it joined the MAC.

Coldwater's state title was the 11th in school history. It has five in baseball, three in girls track and two in girls basketball.

ONE TO SHARE: Coldwater has won 107 games and lost 23 the last 10 years but Saturday's title was its first state championship.

This year's players remembered the guys who came before them.

"It wasn't just for us, it was for all those teams in years past that got so close," Pax said.

ONE FOR THE PLAYERS: Reed said the credit for this state title belongs to the players. "When you don't have players, you're not a very good coach. When you've got players like this, you're a real good coach," he said.

SEEING IS BELIEVING: Reed said he wasn't sure injured Mooney quarterback Derrell Johnson wasn't going to play until the game began without him.

"We thought he was playing. We had no idea. When they came out for kickoff we still thought he would probably play," Reed said.

Johnson suffered an ankle injury in a state semifinal win over Bellaire last Saturday.

## Coldwater rocks Mooney, finally wins 'big one'

By JIM NAVEAU Lima News 12/04/2005

CANTON — An hour-and-a-half after Coldwater's 33-9 win over Youngstown Mooney in the Division IV football state championship game on Saturday, some of the Cavaliers lingered on the field in street clothes.

The score was still on the Fawcett Stadium scoreboard. The time clock was at zero.

A few players took turns cradling the state championship trophy. One put a kiss on it. Another dropped to a knee to try to pick a few blades of artificial grass from the playing surface.

Any state championship is something to celebrate and soak in. But maybe it was more so for Coldwater.

The No. 1-ranked Cavaliers (15-0) dominated one of the legendary programs in Ohio high school football to win the first football title in school history.

Their first trip home with the big trophy came after a decade of getting oh-so-close to winning it all.

The Cavaliers were state runner-up in 2000 and in 1998. Last year they were unbeaten until the state semifinals. They've won at least 11 games seven of the last eight seasons.

Coldwater coach John Reed had a one-word answer, "Yes," when a television reporter put a microphone in his face and asked him on the field after the game if this took a monkey off his back.

Later, he expanded on that thought. "The program's success speaks for itself," the veteran Coldwater coach said. "But when you're the head coach, they always say, 'You haven't won the big one.' There are no more big ones to win now."

Mooney (12-3) was the defending Division IV state champion and had a history of winning the big one, with five state championships in football.

But Coldwater grabbed the lead early and never let it go. Steve Borger's 35-yard touchdown pass to Justin Kahlig in the first two minutes of the game started the ball rolling.

Borger threw for 209 yards and three touchdowns, two of them to Brady Geier. Ross Homan rushed for 70 yards and a TD and the Cavaliers' defense held a fifth straight postseason opponent without an offensive touchdown.

Coldwater had 293 yards and limited Mooney to 126 yards overall. Mooney's only scores came on a 32-yard field goal by Will Kandray in the first quarter and a blocked punt for a touchdown on the first play of the second quarter.

Homan, an Ohio State recruit as a linebacker, called Mooney "the best team we faced."

But in a battle of speed versus strength, speed won, he said.

"We used speed to beat their size. We knew if we came into them they'd overpower us. We tried to get around them and make plays," Homan said.

The Cardinals played without quarterback Derrell Johnson, who rushed for 1,239 yards and threw for 499 yards this season.

That threw the burden of the offense onto running back Nate Burney, who gained more than 2,000 yards this year. Burney had 136 yards on 33 carries but his longest run was for 18 yards.

Coldwater's speed contained Burney, and the absence of Johnson because of an ankle injury made the Cardinals' offense much more predictable.

"We just made sure everybody knew how fast they were. We made sure everybody got to the ball. We wanted to prevent the long play," said Brady Geier, who played defensive back.

Johnson's replacement, Tony Brunetti, was a key player in one the game's key plays.

With Coldwater leading 6-3 late in the first quarter, Mooney had a first down on the Cavaliers' 7-yard line. One play later, Brunetti was hit by Ryan Geier as he rolled to his right and fumbled.

Defensive end Gaston Pleiman picked up the ball and ran 70 yards untouched for a touchdown to make it 13-3.

Pleiman said his eyes got "as big as that trophy," looking toward the state championship trophy, when he saw the ball come out.

"I didn't see it until late. Ryan came up with the sack and all of a sudden it just rolled out," he said. "I turned around twice and didn't see anybody. By that time I was just cruising my way to the end zone."

Mooney coach P.J. Fecko called that play "a big momentum swing."

"We were looking at points offensively and it turned around with them getting points," he said.

Mooney was still in the game at 13-9 when it blocked Brady Geier's punt and Robert Walker took it 37 yards for a touchdown to open the second quarter.

But Coldwater answered with a 22-yard touchdown pass from Borger to Brady Geier to go up 20-9 with eight minutes left in the first half. After Kahlig returned a punt to the Cardinals' 15-yard line, Homan sprinted 15 yards for a touchdown on the first play of the fourth quarter.

Coldwater closed out the scoring with a 42-yard scoring throw from Borger to Brady Geier with 7:53 left on the clock. Trevor Stromblad added his third extra point kick of the day for the 33-9 final.

Homan led Coldwater defensively with 12 tackles. Tyler Kunk and Brian Brunswick each had two tackles for losses.

Add it all up and it was time to celebrate.

"To be the best you have to beat the best. All year people have been talking about how Coldwater and Mooney are the two best teams in the division. I don't think I'd want it any other way," Brady Geier said.

Homan said, "We knew we had all the pieces of the puzzle. Putting them together was the big thing. We came so close last year. We knew next year (2005) would be our time."

Offensive lineman Paul Mathewson said, "It's such a rich tradtion. To finally bring back a state title to our town — words can't describe the feeling we're all feeling right now. It's a feeling only a certain amount of people get to experience and to be in that certain amount is great."

## **Coldwater joins MAC championship parade**

By GREG BILLING Dayton Daily News

**CANTON** - Welcome to the club, Coldwater.

After watching five other Midwest Athletic Conference schools win state football titles before them — and coming close several times themselves — Saturday was Coldwater's time. The Cavaliers capped a perfect 15-0 season by shutting down Youngstown Cardinal Mooney, 33-9, in the Division IV title game at Canton's Fawcett Stadium.

The win was the 13th state title for the MAC (with Delphos St. John's going for 14 in the D-VI final) and avenged a conference loss to Mooney (12-3) in last season's title game, a 28-6 win over Versailles.

Coldwater never trailed behind its smothering defense and big-play offense. But it also couldn't shake a Mooney team playing without its All-Ohio quarterback. Derrell Johnson, who accounted for 1,738 yards and 16 touchdowns combined running and passing in nine games, watched from the sidelines with a leg injury suffered in last week's semifinals.

"We thought he was playing. We had no idea," Coldwater coach John Reed said. "When they came out for kickoff we still thought he'd play. I'm sorry for him he didn't get to play."

While the Cavs' harassed back-up Tony Brunetti (4 of 8 passing 29 yards) with three sacks for minus-44 yards rushing, Coldwater QB Steve Borger enjoyed more time to survey the field. He completed 12 of 17 attempts for 209 yards and three touchdowns. He threw one interception, just his third in 15 games.

"It's easy to block for a guy like that," Coldwater lineman Paul Mathewson said of Borger. "When you know if you give him enough time, he's going to make the play."

Three of Coldwater's four offensive touchdowns came on drives of 1:38, 1:32 and six seconds. The fourth was a clock-draining 3:18. The Cavs also scored a defensive TD on Gaston Pleiman's 70-yard fumble return — a D-IV state title game record — after Ryan Geier sacked Brunetti.

Mooney (5-2 in state finals) entered the game never allowing more than seven points in a championship game. Coldwater needed just 1:32 to nearly match that. Receiving the opening kickoff, Borger led a six-play, 60-yard drive capped by Justin Kahlig's 35-yard TD catch. He fought defender Dom Scarnecchia for the ball as both fell backwards in the rear of the end zone. The extra-point missed.

"I knew I had to make a perfect pass," Borger said. "I just threw it in there and Justin had to make a heck of a catch. It was a great catch by Justin."

Borger's other TD passes found Brady Geier for 22 and 43 yards. The first one Borger rolled to the right, stopped and fired across his body to Geier streaking across the end zone. The second Geier

fought off a defender, picked up some blocks and sped into the corner. Borger also threw the lead block to help Ross Homan (16 carries for 70 yards) bounce outside for a 15-yard score in the fourth.

Mooney's only points came off a 32-yard field goal in the first quarter and a blocked punt in the second quarter. Coldwater outgained Mooney 293-126 in total offense.

"Very tough," Mooney fullback Pat Kelley said. "The toughest team we've played all year. Very physical."

## **Coldwater D utterly dominant**

By GREG BILLING Dayton Daily News

#### Cavs outscored playoff foes 169-15, did not allow an offensive TD in five games

**CANTON** - When Coldwater defensive end Gaston Pleiman picked up a fumble off the Fawcett Stadium turf and strolled 70 yards into the end zone Saturday, it provided an amazing stat from the Cavaliers' Division IV state championship season.

With that score — and holding Youngstown Cardinal Mooney's offense out of the end zone — Coldwater's defense outscored its five playoff opponents' offenses combined, 6-3. Mooney's field goal on Saturday was the first time since Week 10 the Cavs' defense has been scored on. Elyria Catholic's interception return and Mooney's blocked punt accounted for the only postseason TDs against a Coldwater team that outscored playoff opponents 169-15.

It was much of the same Saturday as Coldwater beat Mooney 33-9 to claim its first state football title in three appearances. Mooney, playing without multi-threat quarterback Derrell Johnson, became one-dimensional with the shifty running of Nate Burney. Burney was involved in 34 of Mooney's 50 plays (33 rushes for 136 yards; 1 reception for minus-4 yards).

With the Cavs putting up 33 points on the Cardinals, 20 points more than Mooney allows, the defense could focus on shutting them down.

"We used our speed to beat their size," Coldwater linebacker Ross Homan said of a Mooney offensive line that averaged 6-foot-3 and 286 pounds. "We tried to get around them to make the plays. They are the best team we've played so far. They are unbelievable."

Coldwater recovered three of four Mooney fumbles, sacked QB Tony Brunetti three times for minus-43 yards and allowed just four completions. The biggest sack came in the first quarter. Brunetti rolled out and was chased down by Ryan Geier. The ball popped free on the hit and Pleiman had an easy path to the end zone. His 70-yard TD set the record for longest fumble return in a D-IV title game, bettering the 35-yard return by Newark Licking Valley in 2001.

Pleiman's eyes lit up seeing the ball there for the taking.

"They got about as big as this trophy is," Pleiman said of the large gold championship trophy he hoisted in front of the Cavs' fans. "They were huge."

Homan, who intends to graduate from Coldwater early and enroll at Ohio State in January, led the Cavs with 12 tackles. Tyler Kunk, Brian Brunswick and Geier all registered sacks.

"The guys up front did a great job," said Coldwater linebacker Cody Muhlenkamp, who finished with five tackles and forced a fumble. "When they blow up (Mooney's offense) in the backfield like that it gives me, Ross and the other linebackers a lot of time to make tackles."

The juking Burney had his share of nice runs and bailed Mooney out several times. But Coldwater's team speed contained him often enough, especially after wearing down Mooney's line in the second half. Having Johnson would have helped. But it might not have made a difference on Saturday as Coldwater held Mooney to 15 points below its season average.

"I don't know. That's an impossible question to answer," Mooney coach P.J. Fecko said of how much impact Johnson would have had. "You can't play it that way."

## State crowns keep piling up for MAC

By ERIC FRANZ - For The Dayton Daily News

**MASSILLON** - The Midwest Athletic Conference added to its unrivaled tradition Saturday, claiming two state football titles. It was the first time in history the MAC won two titles in the same season, despite sending two teams to finals five previous times.

Coldwater defeated Youngstown Cardinal Mooney 33-9 in the Division IV championship, and Delphos St. John's beat Steubenville Central Catholic 28-0 in D-VI.

The D-IV title was the first in school history for Coldwater, while St. John's improved to 4-0 in state finals. The Blue Jays also won crowns in 1997-99.

Overall, the MAC has 13 state football titles. The conference has dominated D-VI, winning eight of 12 possible championships.

### Private vs. public

Five of the six state title games featured a public school against a private/parochial school (D-VI had two private schools). The public schools won three of the five matchups after going 1-2 in that situation last year.

#### Four for two

Both the MAC and Northwest Ohio Athletic League have four active coaches who own state titles. By virtue of Coldwater's win, Cavs coach John Reed joins St. Henry's Jeff Starkey (2004), Marion Local's Tim Goodwin (2000-01) and St. John's Todd Shulte as MAC coaches with crowns. Patrick Henry's D-V win on Friday enabled coach Bill Inselmann to join Liberty Center's Rex Lingruen (1997), Wauseon's Mark Emans (1993) and Archbold's John Downey (1988) as NWOAL coaches with titles. Had Versailles coach Al Hetrick not retired recently, the MAC would have five coaches (more than half the conference) with state titles heading into next year.

#### **Helping hand**

To simulate the athleticism of Cardinal Mooney dual threat quarterback Derrell Johnson this week in practice, Coldwater employed the services of a familiar face. University of Dayton starting quarterback and Coldwater grad Kevin Hoyng ran the Cavs' scout team. A junior at UD, Hoyng set the Flyers' total offense record this season with 2,547 yards. Johnson, a first-team All-Ohioan, didn't play Saturday due to an injury sustained in the state semifinals.

#### Flashback

Prior to the D-VI final, the Ohio News Network showcased past state performances on the big screen scoreboard at Paul Brown Tiger Stadium. One of the featured flashbacks was Chaminade-Julienne graduate Javon Ringer's performance in the 2002 D-II title game. Ringer, then a sophomore, rushed

for 251 yards and four TDs (still D-II finals records) in the Eagles' 41-26 win over Macedonia Nordonia. Ringer is a freshman at Michigan State.

#### Word of warning

After their D-IV final loss, Cardinal Mooney players were asked how hard it was to defend the state title. Last season the Cardinals beat Versailles in the D-IV championship.

"It's very hard," Mooney senior Pat Kelley said. "As soon as the season begins, you have a big target on your back and everyone is gunning for you. From scrimmages to the last game, everyone wants to knock you off."

Mooney was the lone defending state champion to make it back to the finals. Only four of last year's six winners made the playoffs.

#### MAC means what?

So what else do the letters MAC stand for? One vehicle from Coldwater proclaimed it means "Making Another Champion." Hard to argue with that.

### **Double duty**

A trio of St. John's players not only dressed for the D-VI title game, but performed in the marching band prior to kickoff. Decked out in shoulder pads and cleats, freshmen Nathan Papiot (trumpet), Zach Reindel (drums) and Andy Wieging (trumpet) joined the band in time to play the national anthem and fight song.

#### Tradition wins out over loss

By JOE SCALZO - Youngstown Vindicator Sunday, December 4, 2005

No Valley team has won back-to-back state championships.

CANTON — Five years ago, the Cardinal Mooney High football team suffered through the worst season in school history, going 1-9 with the lone victory coming because of a forfeit.

Over the next four seasons, the Cardinals returned to prominence, qualifying for the playoffs the past three years and advancing to back-to-back state championship games for the first time in school history.

"I guess you can say we brought Mooney back to where it was," said senior cornerback Desmond Marrow.

Unfortunately for the Cardinals, they finished one game short of where they wanted to be.

Playing without injured quarterback Derrell Johnson, the Cardinals were no match for the state's topranked team, falling to Coldwater 33-9 in Saturday's Division IV state final at Fawcett Stadium.

"These [seniors] have done a tremendous job of adding to the rich tradition at Cardinal Mooney," said Mooney coach P.J. Fecko. "What they've done over the past four years is something that will be remembered for a long time."

Looking back

The Cardinals (12-3), who defeated Versailles 28-6 in last year's Div. IV final, dropped to 5-2 all-time in state championship games.

Mooney won state championships in 1973, 1980, 1982, 1987 and 2004 and fell to Galion in the 1985 final.

No team in the Valley's history has won back-to-back state championships.

The Cavaliers (15-0), who compete in the Midwestern Athletic Conference, improved to 1-2 all-time in state championship games. They lost to Orrville in 1998 and Ursuline in 2000.

The MAC has produced 13 champions in the past 17 years.

"It's a great thrill," said Coldwater coach John Reed. "We've been so close so many times, and to finally win one is really special."

## Cardinals struggle in 33-9 loss

By TOM WILLIAMS - Youngstown Vindicator Sunday, December 4, 2005

CANTON — For the Mooney High football team, nothing proved harder than defending its state championship.

Minus the running threat created by an injury to quarterback Derrell Johnson, Mooney's offense struggled against a strong Coldwater defense in a 33-9 loss Saturday at Fawcett Stadium in the Division IV title contest.

"They are worthy champions, no question," said Mooney coach P.J. Fecko after the Cavaliers limited Mooney's offense to no touchdowns, 29 yards passing and 97 yards rushing.

Cardinals senior Desmond Marrow admitted that winning the championship a year ago generated added pressure.

"Everybody probably marked us on their schedules because everyone wants to beat us," Marrow said.

### Burney short of record

Senior Nate Burney rushed for 136 yards on 33 carries, finishing his career 26 yards short of Ted Bell's school record of 4,428.

Johnson's absence made a difference, Coldwater linebacker Ross Homan said.

"It was a little easier because with Johnson out there it's like having two running backs in the backfield," the Ohio State recruit said. "With the misdirection they can give, it could be Burney or Johnson. With Johnson out of there, we keyed on Burney and it made it a lot easier for us."

Just 92 seconds into the game, Mooney trailed 6-0 as the Cavaliers drove 60 yards on six plays.

#### Perfect pass play

In the end zone, Justin Kahlig reached over Mooney defender Dom Scarnecchia to pull down a high toss from quarterback Steve Borger for a 35-yard touchdown.

"I knew he had his guy burned a little bit — I had to make a perfect pass," Borger said. "Justin made a heckuva catch. He had to turn around and lay it out — it was a great adjustment."

The extra-point kick failed, keeping Coldwater's lead at 6-0.

Mooney responded with their own scoring drive capped by Will Kandray's 32-yard field goal.

Late in the first quarter, Mooney defender Robert Walker hit Borger as he was throwing and Jack Zizzo intercepted, returning the ball to the Coldwater 31.

### Costly fumble

Moments later came the play that knocked the wind out of the Cardinals' sails. Coldwater's Ryan Geier sacked quarterback Tony Brunetti for a 23-yard loss and the ball popped losse. Gaston Pleiman scooped up the ball and raced 70 yards for a 12-3 lead.

"That was a great momentum swing," Fecko said. "It was 6-3 and we were inside the 10 and we're looking at points and it turns around with them getting points. We could have made it 10-6 or 6-6."

### Blocked punt helped

Trailing 13-3 on the first play of the second quarter, Mooney defender Dan McCarthy blocked Brady Geier's punt. Walker returned the ball 36 yards for Mooney's touchdown. The extra point kick missed, keeping Coldwater ahead by four points.

On their next possession, the Cavaliers marched 73 yards on eight plays. Borger hit Geier on a crossing pattern in the end zone for a 20-9 lead.

The biggest play of the scoreless third quarter was a Geier punt that rolled to the Mooney 1.

Kandray's punt four plays later was returned by Kahlig to the Mooney 15.

Homan broke right and scored a 15-yard touchdown for a 27-9 lead with 11:54 to play.

"It's very hard," said Mooney linebacker Pat Kelley of playing a year after winning it all. "The season begins with a big target on your back — everyone is looking for you. It's hard to get to this point, but we're just glad to be here.

"They were probably the toughest team we were up against all year as far as blocking and down-andout physicalness," Kelley said. This yearbook is a culmination of items gathered during the season.

As with any work, errors though unintentional are possible.

Should you discover errors of consequence which would warrant correction please contact the author at chris.cron@thecrons.net.

Be sure to include the title of this document, the page number on which the error appears and a description of the error.

If the error is one of a factual nature, it would be appreciated if factual documentation were provided.