

2009 Coldwater Football

Inexperience could be a concern for Cavaliers

By GARY R. RASBERRY grasberry@dailystandard.com

After a 12-1 season and another Midwest Athletic Conference title, the Coldwater Cavaliers will look to some new players to continue the strong tradition.

The team graduated much of the offense and key defensive players, including two Division I football players and another playing Division I baseball.

"There's nothing you can do about lack of experience," said John Reed, who begins his 15th season as Cavaliers' mentor. "This is probably the most inexperienced team we've had in about five years. There's nothing you can do about that except practice, practice and practice to try and continue to get better to do those things we all take for granted when you have great skill level players.

"These guys have the skills. They just haven't developed it yet. Right now, that's what we're working toward," added Reed.

OFFENSE

While some programs that lose a quarterback like Cory Klenke, who threw for nearly 2,000 yards last season, to graduation might be worried, Coldwater will be just fine.

Keith Wenning, who has seen plenty of playing time

Keith Wenning, who has seen plenty of playing time the last two years behind center, will take over the starting chores this season. Wenning threw for 480 yards (23-of-43 and no interceptions) and rushed 22 times for 176 yards and three scores last season.

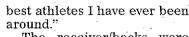
"He is like having a coach on the field. He thinks like

a coach," said Reed. "When's he's running one play, he's thinking how that impacts the next play we're going to run.

"He gives you a maturity level you're not used to

not used to having. Obviously mentally and physically, he's a strong, strong athlete. He's one of the

Wenning



The receiver/backs were also hit hard by graduation, especially with all-time points leader Tony Harlamert now a walk-on at Ohio State and receivers like Zach Kaup and Zach Siefring no longer with the team.

The only one with experience is Adam Rammel, who saw more time when Kaup and Siefring were nursing injuries. Rammel had 14 catches for 257

See CAVALIERS, page 5

Cavaliers

(Continued from page 4)

yards and five touchdowns last season.

"The other kids playing out there have not played (varsity) before," said Reed. "Those are new people: Kurt Schoenherr, Aaron Rammel, Ross Wermert, Colin Paynter, Drew Feltz and Craig Welsch. Those are kids who did not have significant playing time at those positions before."

At fullback, Jake Pohl, who rushed for 137 yards and two scores in late-game play a year ago, and Kurt Westerheide will split time. Brady Otten will also get time in the backfield when the Cays work a two-back set.

The offensive line will be completely new as all five starters got diplomas. Eric Lefeld, a tight end last year, will move in

and play right tackle with Abe Kremer slotted at left tackle. Nick Gilliland and Cody Homan will also look to see action at the tackle spots.



Lefeld

Steve Muhlenkamp and Kevin

Wynk will battle for the center spot while guard slots will feature a number of players: Adam Alig, Brandon Berger, Bryan Post and Josh Schlarman.

Look for the Cavs to rotate heavily on the line.

"We don't have the luxury to go two-platoon," said Reed. "A lot of those guys have to play on the defensive side of the ball." DEFENSE

The defense suffered key losses as well, with Division IV Co-Defensive Player of the Year

Schedule

August

28 Kenton

September

4 at Benjamin Logan 11 Versailles

18 at Marion Local

25 Anna

October

2 at Parkway

9 St. Henry

16 at St. John's

23 Minster

30 at New Bremen

Adam Homan (101 tackles) and Harlamert (nine interceptions) now at Ohio State.

Lefeld and Westerheide (71 combined tackles) return at end and tackle respectively. With Keith Uhlenhake at the other end, the rest of the spots on the front wall will be the same mix as for the offensive line spots. Ryan Seas and Gilliland will look to rotate at end.

Pohl, the leading returning tackler with 78 to go along with five sacks and Brady Otten will play the inside linebacker spots in the 4-4. Aaron Rammel, Brad Gilliland and Schoenherr will

rotate at line-backer on the outside along with Steve Muhlenkamp. Reese Klenke, currently out with injury, will lineup at linebacker as well when he is cleared to play.



"We're shifting kids and trying to get them

2009 Coldwater Football Roster

# Name	Pos.	Gr	Ht.	Wt	50 Brandon Berger	T/G	12	5-10	200
1 Eric Schmackers	OLB/RB	10	5-10	145	51 Adam Alig	T/G	12	6-1	217
2 Alex Stammen	OLB/WR	10	5-9	138	52 Ryan Seas	Е/Т	11	6-2	214
3 Aaron Rammel	DB/RB	11	6-0	187	53 Brad Sanning	T/G	12	5-8	186
4. Kurt Schoenherr	OLB/WR	11	5-11	174	54 Kyle Post	LB/G	11	6-1	198
5 Keith Wenning	OLB/QB	12	6-4	222	55 Steve Muhlenkamp	OLB/C	12	6-0	172
6 Adam Rammel	HB/WR	12	5-10	159	56 Cody Homan	T/T	11	6-5	215
7 Keith Uhlenhake	E/TE	12	6-5	200	57 Jacob Kramer	E/Γ	9	6-1	163
8 Ross Wermert	DB/RB	11	5-10	175	58 Zach Gerlach	E/G	10	5-7	151
9 Aaron Mestemaker	DB/WR	10	6-2	173	59 Abe Kramer	E/T	12	6-3	218
10 Alex Pax	DB/WR	10	5-8	133	60 Cody Madaj	T/G	9	5-5	178
11 Austin Bruns	DB/QB	9	6-3	180	62 Kyle Bergman	LB/T	10	6-0	153
12 Ethan Bettinger	DB/QB	-11	5-9	168	63 Bryan Post	E/G	12	6-1	193
14 Nate Kaup	DB/WR	11	5-11	157	64 Brad Buening	T/C	- 11	5-9	189
15 Kyle Bye	OLB/WR	10	5-9	128	65 Kyle Boeckman	T/G	9	5-7	181
16 Colin Paynter	DB/WR	12	6-0	175	66 Alan Kunk	T/G	9	5-8	155
17 Troy Muhlenkamp	DB/WR	9	5-6	129	67 Keith Buening	1/1	10	6-0	166
18 Troy Otten	DB/WR	10	5-8	144	68 Eric Lefeld	E/T	12	6-7	222
20 Andrew Feltz	DB/WR	11	6-1	172	69 Josh Schlarman	T/G	12	6-0	197
21 Reese Klenke	OLB/WR	11	6-2	174	70 Ryan Thobe	T/G	9	5-10	158
22 Jacob Pohl	LB/RB	12	5-10	177	71 Vincent Droesch	E/C	9	5-9	141
23 Jordan Chapin	OLB/RB	9	5-8	143	71 Kieth Sink	T/T	10	6-1	288
28 Christian Schramm	DB/WR	9	5-11	157	72 Nick Albers	E/T	9	6-0	173
29 Brent Collett	DB/WR	9	5-8	138	73 Nick Gilliland	E/T	11	6-4	187
30 Mitchell Feltz	DB/WR	9	5-6	135	74 Jesse Wendel	T/T	9	6-0	220
31 Brady Otten	LB/RB	12	5-8	195	75 Kevin Wynk	T/C	12	6-0	183
32 Isaac Dippold	LB/RB	10	5-8	152	76 Mark Brunet	E/C -	10	6-1	164
33 Zach Dickman	OLB/TE	9	6-0	202	77 Seth Meyer	T/G	12	5-8	160
34 Drew Klosterman	LB/RB	10	5-8	171	78 Mike Rios	LB/T	9	5-11	170
35 Derek Collett	LB/RB	9	5-9	147	79 Alex Grieshop	T/G	10	5-6	223
36 Jordon Harlamert	E/RB	9	5-10	185	80 Kyle Post	DB/WR	9	5-6	115
37 Brad Gilliland	OLB/TE	11	6-4	190	81 Craig Welsch	HB/WR	12	5-11	145
40 Jordan Klosterman	OLB/TE	10	6-1	155	82 Josh Forsthoefel	OLB/TE	9	5-8	144
42 Dustin Gillis	T/RB	11	5 -9	179	83 Josh Huber	DB/WR	9	5-8	137
43 Caleb Siefring	DB/RB	9	5-8	154	84 Howard Wagner	DB/WR	9	5-7	119
45 Justin McHenry	OB/RB	10	5-10	171	85 Trevor Koch	DB/WR	10	5-8	154
47 Kurt Westerheide	T/RB	12	6-1	210	86 Kalei Pfeifer	DB/WR	9	5-8 ⊍	136

into positions where they get on the field and be a help for us," said Reed.

SPECIAL TEAMS

The spot that the Cavaliers may miss most will be in the kicking game with the graduation of Mario de la Rosa, who graduated with the third-most career PAT's and fourth-most kicking points in OHSAA history.

Troy Otten will take over PAT chores with Kurt Schoenherr

handling kickoffs.

Wenning, who averaged 39.3 yards a punt last season, will handle those chores again.

OUTLOOK

When asked if he and the rest of the coaching staff have had to be a little more patient than past seasons, Reed chuckled.

"We're long on patience," said Reed. "It's a good point. I've seen our coaches realize that if you told some of the kids we had the past couple years something one time, that was it. ... Whereas, with these kids, you have to be patient. You have to keep teaching them.

"We don't have one player on this team that doesn't do their very best on every play. We have to remember, just because they can't execute when we want them to doesn't mean they're not trying. Patience is a key, no question."



2009 Coldwater Football Media Guide



For complete game stats, photos and video checkout

CAVFOOTBALL.COM

Coldwater Coaching Staff



John Reed - Head Coach

Coach Reed is a graduate of Upper Sandusky High School and South Western Oklahoma St. He earned a Masters degree at St. Francis College.

This is his 15 season at Coldwater where his record is 165-30. He has previously coached at Parkway. Upper Sandusky, Marion Harding and Lebanon High Schools. His career record is 286-126-1 He has 9 MAC championships (6 at Coldwater, 3 at Rockford Parkway) and 2 OHSAA State Championships in 2005 & 2007. In 2007 he was inducted into the Ohio High School Football Coaches Hall of Fame.



Tim Hoyng Coach Hoyng is a graduate of Coldwater High School and Wright State University (BS, MS) This is his 33rd season at Coldwater.

He is the Defensive Coordinator and also coaches the defensive

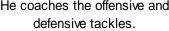


Randy Wright Coach Wright is a graduate of Huron High School. He attended Ohio Northern (BS) and Bowling Green State University (MS). This is his 25th season at Coldwater.



Jason Hemmemgarn Coach Hemmelgarn is graduate of Coldwater High School. He attended Bowling Green & the University of Dayton. This is his 11th season at Coldwater.

He coaches the offensive and defensive tackles.



He coaches the tight ends and defensive backs.



Jerry Kaney Coach Kanney is a graduate of Coldwater High School and Ohio Northern University. He has coached at Coldwater for 13 seasons.



Chip Otten Coach Otten is a graduate of Coldwater High School and Bowling Green State University. This is his 8th season at Coldwater.



Thad Forsthoefel Coach Forsthoefel is a graduate of Coldwater High School and Bowling Green State University. This is his 6th season at Coldwater.

Coldwater Cavalier Roster

<u>#</u>	<u>Name</u>	Positions	<u>Grade</u>	<u>Ht</u>	Wt	<u>#</u>	<u>Name</u>	Positions	<u>Grade</u>	<u>Ht</u>	<u>Wt</u>
1	Eric Schmackers	OLB/RB	10	5'10"	145	51	Adam Alig	T/G	12	6'1"	217
2	Alex Stammen	OLB/WR	10	5'9"	138	52	Ryan Seas	E/T	11	6'2"	214
3	Aaron Rammel	DB/RB	11	6'	187	53	Brad Sanning	T/G	12	5'8"	186
4	Kurt Schoenherr	OLB/WR	11	5'11"	174	54	Kyle Post	LB/G	11	6'1"	198
5	Keith Wenning	OLB/QB	12	6'4"	222	55	Steve Muhlenkamp	OLB/C	12	6'	172
6	Adam Rammel	HB/WR	12	5'10"	159	56	Cody Homan	T/T	11	6'5"	215
7	Keith Uhlenhake	E/TE	12	6'5"	200	57	Jacob Kramer	E/T	9	6'1"	163
8	Ross Wermert	DB/RB	11	5'10"	175	58	Zach Gerlach	E/G	10	5'7"	151
9	Aaron Mestemaker	DB/WR	10	6'2"	173	59	Abe Kramer	E/T	12	6'3"	218
10	Alex Pax	DB/WR	10	5'8"	133	60	Cody Madaj	T/G	9	5'5"	178
11	Austin Bruns	DB/QB	9	6'3"	180	61/6	Kieth Sink	T/T	10	6'1"	288
12	Ethan Bettinger	DB/QB	11	5'9"	168	62	Kyle Bergman	LB/T	10	6'	153
14	Nate Kaup	DB/WR	11	5'11"	157	63	Bryan Post	E/G	12	6'1"	193
15	Kyle Bye	OLB/WR	10	5'9"	128	64	Brad Buening	T/C	11	5'9"	189
16	Colin Paynter	DB/WR	12	6'	175	65	Kyle Boeckman	T/G	9	5'7"	181
17	Troy Muhlenkamp	DB/WR	9	5'6"	129	66	Alan Kunk	T/G	9	5'8"	155
18	Troy Otten	DB/WR	10	5'8"	144	67	Keith Buening	T/T	10	6'	186
20	Andrew Feltz	DB/WR	11	6'1"	172	68	Eric Lefeld	E/T	12	6'7"	222
21	Reese Klenke	OLB/WR	11	6'2"	174	69	Josh Schlarman	T/G	12	6'	197
22	Jacob Pohl	LB/RB	12	5'10"	177	70	Ryan Thobe	T/G	9	5'10"	158
23	Jordan Chapin	OLB/RB	9	5'8"	143	71	Vincent Droesch	E/C	9	5'9"	141
28	Christian Schramm	DB/WR	9	5'11"	157	72	Nick Albers	E/T	9	6'	173
29	Brent Collett	DB/WR	9	5'8"	138	73	Nick Gilliland	E/T	11	6'4"	187
30	Mitchell Feltz	DB/WR	9	5'6"	135	74	Jesse Wendel	T/T	9	6'	220
31	Brady Otten	LB/RB	12	5'8"	195	75	Kevin Wynk	T/C	12	6'	183
32	Isaac Dippold	LB/RB	10	5'8"	152	76	Mark Brunet	E/C	10	6'1"	164
33	Zach Dickman	OLB/TE	9	6'	202	77	Seth Meyer	T/G	12	5'8"	160
34	Drew Klosterman	LB/RB	10	5'8"	171	78	Mike Rios	LB/T	9	5'11"	170
35	Derek Collett	LB/RB	9	5'9"	147	79	Alex Grieshop	T/G	10	5'6"	223
36	Jordon Harlamert	E/RB	9	5'10"	185	80	Kyle Post	DB/WR	9	5'6"	115
37	Brad Gilliland	OLB/TE	11	6'4"	190	81	Craig Welsch	HB/WR	12	5'11"	145
40	Jordan Klosterman	OLB/TE	10	6'1"	155	82	Josh Forsthoefel	OLB/TE	9	5'8"	144
42		T/RB	11	5'9"	179	83	Josh Huber	DB/WR	9	5'8"	137
43	Caleb Siefring	DB/RB	9	5'8"	154	84	Howard Wagner	DB/WR	9	5'7"	119
45	-	OB/RB	10	5'10"			Trevor Koch	DB/WR	10	5'8"	154
47		T/RB	12	6'1"	210		Kalei Pfeifer	DB/WR	9	5'8"	136
50	Brandon Berger	T/G	12	5'10"							
	- 3 -			-							

Superintendent: Rich Seas Athletic Director: Eric Goodwin
HS Principal: Steve Keller Athletic Trainer: Diane Bruns

Coldwater Cavalier Phonetic Roster

<u>#</u>	<u>Name</u>	Pronunciation	<u>#</u>	<u>Name</u>	Pronunciation
1	Eric Schmackers	shma · kers	51	Adam Alig	ah ∙ lig
2	Alex Stammen	sta ·men	52	Ryan Seas	sieze
3	Aaron Rammel	ramm · ul	53	Brad Sanning	san · ning
4	Kurt Schoenherr	shane · hair	54	Kyle Post	post
5	Keith Wenning	when · ning	55	Steve Muhlenkamp	$\textbf{mul} \cdot \text{len} \cdot \text{camp}$
6	Adam Rammel	ramm · ul	56	Cody Homan	hoe ⋅ men
7	Keith Uhlenhake	you · len · hake	57	Jacob Kramer	cray · mer
8	Ross Wermert	were · mert	58	Zach Gerlach	gair · lock
9	Aaron Mestemaker	mess · te · may · ker	59	Abe Kramer	cray · mer
10	Alex Pax	pax	60	Cody Madaj	may ⋅ day
11	Austin Bruns	bruns	61/6	Kieth Sink	sink
12	Ethan Bettinger	bet · ting · er	62	Kyle Bergman	burg · men
14	Nate Kaup	cowp	63	Bryan Post	post
15	Kyle Bye	by	64	Brad Buening	ben · ing
16	Colin Paynter	pain · ter	65	Kyle Boeckman	beck · men
17	Troy Muhlenkamp	mul·len·camp	66	Alan Kunk	cunk
18	Troy Otten	ott · in	67	Keith Buening	ben · ing
20	Andrew Feltz	felts	68	Eric Lefeld	lay · feld
21	Reese Klenke	clin · key	69	Josh Schlarman	schlar · men
22	Jacob Pohl	pole	70	Ryan Thobe	toe ⋅ be
23	Jordan Chapin	cha · pin	71	Vincent Droesch	dresh
28	Christian Schramm	shram	72	Nick Albers	al · bers
29	Brent Collett	call · let	73	Nick Gilliland	gill · leh · land
30	Mitchell Feltz	felts	74	Jesse Wendel	when · dul
31	Brady Otten	ott · in	75	Kevin Wynk	wink
32	Isaac Dippold	dip · old	76	Mark Brunet	bur · net
33	Zach Dickman	dick · man	77	Seth Meyer	my ⋅ er
34	Drew Klosterman	clos · ter · men	78	Mike Rios	ree · ose
35	Derek Collett	call ⋅ let	79	Alex Grieshop	gree · shup
36	Jordon Harlamert	har · lah · mert	80	Kyle Post	post
37	Brad Gilliland	gill · leh · land	81	Craig Welsch	welsh
40	Jordan Klosterman	clos · ter · men	82	Josh Forsthoefel	$\textbf{for} \cdot \textbf{stof} \cdot \textbf{el}$
42	Dustin Gillis	gill · is	83	Josh Huber	hew ⋅ ber
43	Caleb Siefring	sea · fring	84	Howard Wagner	wag · ner
45	Justin McHenry	mik · henry	85	Trevor Koch	coke
47	Kurt Westerheide	wes · ter · hide · e	86	Kalei Pfeifer	fi · fer
50	Brandon Berger	bur · ger			

2009 Coldwater Cavalier Statistics

Game Results

W	29	-	26	
W	41	-	7	
W	25	-	14	
W	42	-	19	
W	27	-	13	
W	48	-	14	
W	17	-	0	
L	20	-	27	
W	35	-	0	
W	47	-	6	
W	41	-	0	
W	28	-	21	1 OT
W	47	-	41	4 OT
W	35	-	24	
L	25	-	55	
	W W W W W L W W	W 41 W 25 W 42 W 27 W 48 W 17 L 20 W 35 W 47 W 41 W 28 W 47 W 35	W 41 - W 25 - W 42 - W 27 - W 48 - W 17 - L 20 - W 35 - W 47 - W 41 - W 28 - W 47 - W 35 -	W 41 - 7 W 25 - 14 W 42 - 19 W 27 - 13 W 48 - 14 W 17 - 0 L 20 - 27 W 35 - 0 W 47 - 6 W 41 - 0 W 28 - 21 W 47 - 41 W 35 - 24

Team Statistics

Score by Quarters	<u>1</u>	<u>2</u>	<u>3</u>	<u>4</u>	<u> </u>	<u>Total</u>	<u>Avg</u>
Coldwater	152	192	68	62	33	507	33.8
Opponents	19	98	62	68	20	267	17.8

	Cold	water	Оррог	<u>nents</u>
Offensive	<u>Season</u>	<u>Average</u>	<u>Season</u>	<u>Average</u>
First Downs	272	18	212	14
Rushing	105	7	88	6
Passing	156	10	109	7
Penalty	11	1	15	1
Rushing Yards	1891	126	1585	106
Attempts	424	28	478	32
Average	4.5	4.5	3.3	3.3
Passing Yards	3704	247	2370	158
Completions	299	20	211	14
Attempts	438	29	394	26
Interceptions	14	0.9	14	0.9
Average per Att	8.5	8.5	6.0	6.0
Average per Comp	12.4	12.4	11.2	11.2
Total Offensive Yards	5595	373	3955	264
Total Plays	862	57	872	58
Average per Play	6.5	6.5	4.5	4.5
Turnovers				
Total Turnovers	25	2.1	25	2.3
Interceptions	14	0.9	14	0.9
Fumbles	17	1.1	22	1.5
Lost	11	0.7	11	0.7
Penalties	72	5	71	5
Yards	601	40	569	38

2009 Coldwater Cavalier Statistics

Individual Statistics

Rushing	<u>Att</u>	<u>Yds</u>	<u>TD</u>	<u>Lng</u>	Avg	<u>Punts</u>	<u>No</u>	Yds	Avg	<u>Lng</u>	Blk
1 Schmackers, Eric	3	8	0	3	2.7	5 Wenning, Keith	41	1581	38.6	61	0
3 Rammel, Aaron	69	315	7	68	4.6	33 Dickman, Zach	3	74	24.7	32	0
5 Wenning, Keith	193	1012	12	75	5.2	Totals	44	1655	37.6	61	0
6 Rammel, Adam	3	15	0	7	5.0						
8 Wermert, Ross	24	122	3	31	5.1	<u>Kickoffs</u>	<u>No</u>	Yds	<u>Avg</u>	Lng	
11 Bruns, Austin	1	3	0	3	3.0	4 Schoenherr, Kurt	39	1777	45.6	60	
12 Bettinger, Ethan	16	50	0	19	3.1	5 Wenning, Keith	45	2102	46.7	57	
17 Muhlenkamp, Troy	2	21	0	18	10.5	62 Bergman, Kyle	2	80	40	43	
21 Klenke, Reese	2	-3	0	-1	-1.5	Totals	86	3959	46	60	
22 Pohl, Jacob	20	111	2	28	5.6						
31 Otten, Brady	12	56	0	17	4.7	Punt Returns		No	Yds	<u>TD</u>	Lng
34 Klosterman, Drew	36	100	1	15	2.8	4 Schoenherr, Kurt		0	0	0	0
42 Gillis, Dustin	4	5	0	3	1.3	6 Rammel, Adam		9	34	0	26
47 Westerheide, Kurt	30	140	2	35	4.7	8 Wermert, Ross		22	189	0	44
Totals	415	1955	27	75	4.7	16 Paynter, Colin		3	25	0	16
						Totals		34	248	0	44
<u>Passing</u>	Att	Cmp	<u>Int</u>	Yds	TD						
5 Wenning, Keith	424	294	12	3629	40	Kick Returns		No	Yds	<u>TD</u>	Lng
6 Rammel, Adam	2	1	1	27	1	1 Schmackers, Eric		1	21	0	21
12 Bettinger, Ethan	10	3	1	25	0	3 Rammel, Aaron		10	226	1	94
16 Paynter, Colin	1	0	0	0	0	4 Schoenherr, Kurt		1	20	0	20
34 Klosterman, Drew	1	1	0	23	1	5 Wenning, Keith		1	5	0	5
Totals	438	299	14	3704	42	6 Rammel, Adam		5	76	0	19
						8 Wermert, Ross		11	214	1	95
Receiving	Cat	<u>Yds</u>	<u>TD</u>	<u>Lng</u>	<u>Avg</u>	16 Paynter, Colin		5	90	0	24
3 Rammel, Aaron	12	150	1	49	12.5	22 Pohl, Jacob		1	0	0	0
4 Schoenherr, Kurt	54	713	6	50	13.2	28 Schramm, Christian		1	20	0	20
5 Wenning, Keith	1	23	1	23	23.0	31 Otten, Brady		1	0	О	0
6 Rammel, Adam	82	925	14	57	11.3	34 Klosterman, Drew		2	13	0	8
8 Wermert, Ross	16	207	2	35	12.9	54 Post, Kyle		3	15	0	10
14 Kaup, Nate	1	3	0	3	3.0	55 Muhlenkamp, Steve		1	0	0	0
16 Paynter, Colin	37	550	3	85	14.9	Totals		43	700	2	95
20 Feltz, Andrew	8	122	1	35	15.3						
21 Klenke, Reese	61	834	10	46	13.7	<u>Interceptions</u>		No	Yds	TD	<u>Avg</u>
22 Pohl, Jacob	11	66	0	16	6.0	3 Rammel, Aaron		2	0	0	0.0
31 Otten, Brady	3	28	0	12	9.3	5 Wenning, Keith		2	22	0	11.0
47 Westerheide, Kurt	13	81	4	15	6.2	8 Wermert, Ross		1	19	0	19.0
81 Welsch, Craig	2	11	0	6	5.5	10 Pax, Alex		1	7	0	7.0
Totals	301	3713	42	85	12.3	16 Paynter, Colin		1	0	0	0.0
						20 Feltz, Andrew		1	57	1	57.0
	PA	Ts_	Fie	ld Go	als_	21 Klenke, Reese		3	12	0	4.0
<u>Kicking</u>	Att	Cmp	Att	Made	Lng	31 Otten, Brady		1	38	1	38.0
18 Otten, Troy	64	55	2	1	21	34 Klosterman, Drew		1	0	0	0.0
4 Schoenherr, Kurt	2	1				43 Siefring, Caleb		1	0	0	0.0
Totals	66	56	2	1	21	Totals		14	155	2	11.1

Individual Scoring

Name	TDs Run	TDs Rec	TDs Kick	TDs Punt	TDs INT	TDs Fum	PATs (2)	PATs (1)	FGs	Safety	Totals
Wenning, Keith	12	1					1				80
Rammel, Adam		12									72
Klenke, Reese		10				1	1				68
Rammel, Aaron	6	4	1								66
Otten, Troy								55	1		58
Schoenherr, Kurt		6						1			37
Wermert, Ross	3	2	1								36
Westerheide, Kurt	2	4									36
Paynter, Colin		3									18
Feltz, Andrew		1			1						12
Pohl, Jacob	2										12
Klosterman, Drew	1										6
Otten, Brady					1						6
											0
	Ī										0
Totals	26	43	2	0	2	1	2	56	1	0	507

2009 Coldwater Cavalier Statistics

Individual Defensive Statistics

As of Week 10

<u>Tackles</u>	1st Hit	2nd Hit	Total Tackles	For Loss	QB Sack	Caused Bad Pass	Broke-up Pass	Caused Fumble	Recovered Fumble	Blocked Kick
Jacob Pohl	87	57	144	7	4.5	2	1	3		
Brady Otten	52	55	107	4			2	1	1	
Keith Uhlenhake	60	42	102	16	11.5	2	1	1	1	
Kurt Westerheide	66	34	100	14	8.0	5	5	1		
Aaron Rammel	63	34	97	6	3.0	2	6	2		
Steve Muhlenkamp	41	24	65	4	4.5		1	1	2	
Eric Lefeld	39	19	58	8	3.0	5	1	1		
Ross Wermert	38	18	56	1			2	1		
Reese Klenke	33	20	53	1			5	1		
Adam Rammel	34	6	40				22	1		
Josh Schlarman	20	17	37	5	2.5		2		1	
Kyle Post	17	17	34		0.5	1	1		1	
Andrew Feltz	21	12	33				5			
Keith Wenning	21	9	30	1			1		1	
Colin Paynter	22	7	29				4		1	
Dustin Gillis	15	8	23	4	2.5					
Jordan Chapin	15	6	21							
Kurt Schoenherr	10	4	14			1				
Adam Alig	6	5	11	1	1.0	1				
Brad Sanning	3	7	10	1						
Brad Gilliland	6	3	9					1		
Ryan Seas	5	4	9	1						
Drew Klosterman	6	1	7	1	1.0				1	
Eric Schmackers	5	1	6							
Nick Gilliland	1	5	6							
Aaron Mestemaker	3	1	4				1			
Caleb Siefring	3	1	4							
Alex Pax	3		3				1			
Alex Stammen	1	2	3							
Cody Homan	2	1	3			1				
Craig Welsch	2	1	3							
Jordan Klosterman	1	1	2	1						
Keith Buening	1	1	2	1						
Mark Brunet	2		2							
Nate Kaup	1	1	2				1			
Zach Gerlach	1	1	2	1	1.0					
Brandon Berger		1	1							
Isaac Dippold		1	1							
Seth Meyer		1	1							
									1	

Coldwater Cavalier – Championships and Playoffs

Midwest Athletic Conference* Titles (16)
 1975, 1976, 1977, 1980, 1982, 1983, 1984, 1985,

1986, 1987, 2001, 2002, 2004, 2005, 2006, 2008

OHSAA State Champions
 2005 (D4), 2007 (D4)

OHSAA State Runner-Up
 1998, 2000, 2009

OHSAA State Semi Final Appearances (8) 1995, 1998, 2000, 2001, 2004, 2005, 2007, 2009

OHSAA Regional Final Appearances (10) 1995, 1998, 1999, 2000, 2001,

2003, 2004, 2005, 2007, 2009

OHSAA Playoff Appearances (15)
 1986, 1995, 1997 through 2009

OHSAA Playoff Appearance Record 37 - 13

Associated Press Poll Titles 2002, 2004, 2005, 2008

Record versus 2009 Opponents

Opponenent	Wins	Losses	Ties	%	Streak
Kenton	17	9	0	65%	W 8
Benjamin Logan	1	0	0	100%	W 1
Versailles	24	28	2	46%	W 5
Marion Local	30	23	4	57%	W 2
Anna	5	0	0	100%	W 4
Parkway	43	6	1	88%	W 21
St. Henry	27	10	1	73%	W 13
Delphos St. John	22	14	1	61%	L 1
Minster	43	12	0	78%	W 16
New Bremen	32	5	0	86%	W 12
Hamilton Badin	2	0	0	100%	W 2
Anna	5	0	0	100%	W 5
St. Henry	27	10	1	73%	W 14
Patrick Henry	1	0	0	100%	W 1
Youngstown Ursuline	0	2	0	0%	L 2
Totals	246	107	9	70%	

^{*} Midwest Athletic Conference competition began in 1973

Coldwater Cavalier Team Records

Game

Most Points Scored 76 - Lima Central Catholic 2002

Most Points Allowed 60 - Shawnee 1963

Most Points Combined 111 - Kettering Alter 2007 (59-52)

Most Points Scored in Victory 76 - Lima CC 2002 (76-7)

Most Points Scored in Defeat 39 - Brookville 1994 (39-49)

Widest Margin of Victory 70-0 - Parkway 2005 Widest Margin of Defeat 60-0 - Shawnee 1963

Season

Most Wins 15 in 2005

Most Losses 10 in 1971

Most Points Scored 650 in 15 games 2007

Most Points Scored Regular Season 417 in 10 games 2005

Most Points Allowed 293 in 10 games 1972

Most Points Allowed Regular Season 293 in 10 games 1972

Least Points Scored 6 in 2 games in 1936

Least Points Allowed 19 in 9 games in 1948

Most Average Points Scored 42.6 in 9 games in 1953

Most Average Points Allowed 29.3 in 10 games 1972

Least Average Points Scored 3.0 in 2 games in 1936

Least Average Points Allowed 2.1 in 9 games in 1948

Most Shutouts 6 in '48, '75, '87, 2005

Most Times Shutout 4 in '39, '45, '71

One Loss Seasons 8 - '36, '38, '47, '52, '53, '82, 2002, 2004

Undefeated Seasons 6 - '48, '54, 61, '76, '83, 2005

Streaks

Consecutive Wins 26 - 2005-2006

Consecutive Losses 15 - 1971-1972

Consecutive Winning Seasons 15 - 1995-2009

Consecutive Losing Seasons 5 - 1988-1991 & 1963-1967

Consecutive MAC Wins 30 - 2003-2006

Consecutive Home Wins 34 - 2001-2006

Consecutive Regular Season Wins 35 - 2003-2006

Consecutive Defensive Shutouts 5 - 1987

Consecutive Offensive Shutouts 4 - 1944-45

Coldwater Cavaliers in the OHSAA Record Book

INDIVIDUAL, SCORING

Touchdowns Scored, Career (minimum 80)

16 86 Tony Harlamert, Coldwater (2005-2008)

Passing Touchdowns, Game (minimum 6)

T9 7 Cory Klenke, Coldwater vs. Kettering Archbishop Alter (2007)

Passing Touchdowns, Season (minimum 30)

13 40 Keith Wenning, Coldwater (2009)

Receiving Touchdowns, Season (minimum 11)

T38 13 Ryan Geier, Coldwater (2007)T48 12 Brady Geier, Coldwater (2005)

INDIVIDUAL, RECEIVING

Most Receptions in a Game (minimum 14)

T30 14 Adam Rammel, Coldwater vs Youngstown Ursuline (12/04/2009)

Most Receptions in a Season (minimum 75)

T26 82 Adam Rammel, Coldwater (2009)

Most Consecutive Games with a Reception (minimum 10)

- 2 40 Tony Harlamert, Coldwater (2006-2008)
- T12 28 Matt Bruns, Coldwater (1999-2000)
- T35 17 Ryan Geier, Coldwater (2006-2007)
- T37 16 Brady Geier, Coldwater (2004-2005)
- T43 15 Ross Homan, Coldwater (2005)
- T56 13 Zach Kaup, Coldwater (2007)

Yards Receiving, Career (minimum 2,100)

37 2,197 Tony Harlamert, Coldwater (2005-2008)

INDIVIDUAL, KICKING

Consecutive Extra Point Kicks Made (minimum 55)

7 57 Mario de la Rosa, Coldwater (2007-2008)

Most Extra Point Kicks, Game (minimum 10)

T4 10 Trevor Strombald, Coldwater (2005)

Most Extra Point Kicks, Season (minimum 65)

- 2 82 Mario de la Rosa, Coldwater (2007)
- T5 76 Trevor Strombald, Coldwater (2005)
- T16 66 Mario de la Rosa, Coldwater (2008)

Most Extra Point Kicks, Career (minimum 120)

- 3 196 Mario de la Rosa, Coldwater (2006-2008)
- 12 163 Jeff Pax, Coldwater (1998-2001)
- 13 161 Trevor Strombald, Coldwater (2002-2005)

Most Points Kicked, Career (minimum 200)

- 4 235 Mario de la Rosa, Coldwater (2006-2008)
- 6 226 Jeff Pax, Coldwater (1998-2001)

Coldwater Cavaliers in the OHSAA Record Book

INDIVIDUAL, PASSING

Yards Passing, Game (minimum 400)

- T53 448 Kevin Hoyng, Coldwater vs. Kenton (08/24/2001)
- T62 431 Cory Klenke, Coldwater vs. Kettering Archbishop Alter (2007)
- T84 414 Kyle Hoyng, Coldwater vs. Youngstown Ursuline (12/01/2000)
 - 414 Keith Wenning, Coldwater vs. Youngstown Ursuline (12/04/2009)

Yards Passing, Season (minimum 2,500)

- 17 3629 Keith Wenning, Coldwater (2009)
- 35 3056 Kyle Hoyng, Coldwater (2000)
- T63 2709 Kevin Hoyng, Coldwater (2001)
- 73 2578 Cory Klenke, Coldwater (2008)

INDIVIDUAL DEFENSE

Most Interceptions, Season (minimum 10)

- T22 11 Cory Klenke, Coldwater (2007)
 - 11 Brady Geier, Coldwater (2005)

Most Interceptions, Career (minimum 15)

- T24 19 Cory Klenke, Coldwater (2005-2008)
 - 19 Tony Harlamert, Coldwater (2005-2008)
- T37 17 Brady Geier, Coldwater (2003-2005)

LONG PLAYS

Longest Touchdown Run (minimum 90 yds)

- T57 95 Justin Bruns, Coldwater vs. Ft. Recovery (2005)
- T124 90 Ross Homan, Coldwater vs. Delphos St. John's (10/29/2005)
- T110 90 Scott Heighland, Sherwood Fairview vs. Coldwater (09/03/1999)

Longest Pass Reception for a Touchdown (minimum 90 yds)

T60 90 Adam Rammel, Coldwater vs. Dayton Oakwood (11/07/2008)

Longest Interception Return for a Touchdown (minimum 90 yds)

- T11 102 Zach Siefring, Coldwater vs. Delphos St. John's (2008)
- T98 94 Joe Wermert, Coldwater vs. Minster (10/08/2004)
- T114 90 Joe Wermert, Coldwater vs. Maria Stein Marion Local (09/02/2005)

Longest Kickoff Returned for a Touchdown (minimum 95 yds.)

- T26 98 Tony Harlamert, Coldwater vs. Maria Stein Marion Local (09/12/2008)
- T52 95 Matt Bruns, Coldwater vs. Minster (1999)
- T48 95 Ross Wermert, Coldwater vs Maria Stein Marion Local (10/18/2009)

TEAM RECORDS

Most Points, Season (minimum 580)

- 5 652 Coldwater (2007 15 games)
- T19 586 Coldwater (2005 15 games)

COACHING

Most Coaching Wins, Ohio Only (minimum 200)

11 283 John Reed, Coldwater, Parkway, Marion Harding, Lebanon, U. Sandusky 283-126-1

Game Stats

Sch	nedul	le - R	esults	13-2
-	ICUU		Courto	102

Kenton	29-26
Benjamin Logan	41-07
Versailles	25-14
@ Marion Local	42-19
Anna	27-13
@ Parkway	48-14
St. Henry	17-00
@ Delphos St. John	20-27
Minster	35-00
New Bremen	47-06

Regional Playoffs

Hamilton Badin	41-00
Anna	28-21 1 OT
St. Henry	47-41 4 OT

State Playoffs

Patrick Henry	35-24
Youngstown Ursuline	25-55



By Chris Cron Coldwater Football Statistician

2009 Issue I

September I, 2009

Week I Scores:

Coldwater Outlasts Kenton in Marathon Matchup

The 2009 football campaign began on a cloudy sprinkle-filled evening at Cavalier Stadium and saw the Coldwater Cavaliers trade punches with the Kenton Wildcats before a packed house of enthusiastic fans.

The game took over three hours to complete but in the end Coldwater finally prevailed by scoring the go-ahead touchdown in the last 90 seconds of the game.

If one thought that the weather might extend the evening as it has a few times in recent memory, they'd be wrong. The game took so long because both team feature the pass. In fact they threw a combined 96 passes. And 21 penalties extended the evening as well

Coldwater wasted no time as they scored the first 22 points of the game. It had the look of recent Kenton matchups until Kenton took control of the game scoring midway through the second quarter to set the score at 22-6.

After the break Kenton continued to controlled the tempo and scored 20 unanswered points to take a 26-22 with eight minutes to play.

The teams continued to battle until Coldwater scored with 1:26 remaining to win the game 29-26.

Senior quarterback Keith Wenning was 22-34 for 239 yards and 3 touchdowns while rushing 23 times for 65 yards. Kurt Schoenheer lead the receiver corps with 6 catches for 76 yards and two TDs.

For Kenton, super sophomore Maty Mauk was 35-56 for 345 yards and three TDs. Andrew Tillman lead all receivers with 117 yards and one TD covering 41 yards.

It was the eighth straight win for the Cavaliers over the Wildcats. The Cavs lead the series 17-9.

Scoring Summary:

First Quarter
Coldwater Westerheide 14 yd
pass from Wenning, Otten
kick. Coldwater 7-0

Second Quarter
Schoenherr 21 yd pass from
Wenning, Wenning run. Coldwater 15-0

Rammel 5 yd run, Otten kick. Coldwater 21-0

Morrison 3 yd pass from , pass failed. Coldwater 22-6

Third Quarter
Morrison 14 yd pass from
Mauk, pass good. Coldwater

Tillman 41 yd pass from Mauk, run failed. Coldwater 22-20

Fourth Quarter
Mauk 12 yd run, pass failed.
Kenton 26-22

Schoenherr 29 yd pass from Wenning, Otten kick. Coldwater 29-22

Week 2 Features First Ever Meeting With Benjamin Logan High School

Next week, Coldwater completes the non-league portion of their schedule with a first ever trip to Logan Counties' Benjamin Logan High School for a match up with the Raiders

Ben Logan is coming of a 3-7 season as members of the Central Buckeye Conference. The Raiders moved up to Division III this season.

In their opener they lost a close game to Riverside 14-13. The Raiders led 13-0 at half time but could not hold off Riverside who won their first opener in four years.

For the Raiders, Landon McKirahan rushing was 8-58 and Jonathan Mobley had 55 yards on 13 carries. Dustin Bowers added 43 yards on the ground.

Historically, Coldwater is 50-18-5 and 12-2 under Coach Reed in week two action. Cavalier fans will recall week 2 in 2007 when the Marion Local Flyers drop Coldwater by a score of 35-14 for their only loss in a season that saw the Cavaliers win their second state title.

Anna 14 Sidney Lehman 3 26 Kenton Coldwater 29 Fort Recovery 48 Ansonia 52 Marion Local 20 Lima Shawnee 16 Minster 6 Fort Loramie 21 New Bremen 29 Covington 22 Parkway 6 Crestview 26 St. Henry 28 Marion Pleasant 7 Delphos St. John's 21 LCC 14 Versailles 33 Davton Oakwood 14

Week 2 Schedule

Ben Logan

Riverside

Anna Waynesfield-Goshen 13

14

Benjamin Logan Coldwater

Cardinal Stritch Fort Recovery

Mount Carmel (ON)
Marion Local

Catholic Central Minster

New Bremen Fort Loramie

Parkway Wayne Trace

St. Henry Eaton

Defiance Tinora Delphos St. John's

Versailles Graham Local



Coldwater vs Kenton

August 28, 2009 at Cavalier Stadium - Coldwater Final Statistics



Score by Quarters

	1	2	3	4	Final
Coldwater	7	15	0	7	29
Kenton	0	6	14	6	26

Team Statistics

		<u>Coldwater</u>	<u>Kenton</u>
	First Downs	22	26
	by Run	7	5
	by Pass	14	17
Offensive	by Penalty	1	4
	Rushes - Yards	35-86	13-34
	Passes Comp - Att - Yds - Int	22-39-239-2	36-57-345-2
	Total Offensive Plays - Yards	74-325	70-379
	Punt Returns - Avg - Long	0-0-0	3-13-19
Kicking Game	Kickoff Returns - Avg - Long	3-13-20	5-15-21
Nicking Game	Field Goals Made - Att - Long	0-0-0	0-0-0
	Punts - Average - Long	4-40-45	2-47-48
	Interceptioned By	2	2
Turnovers	Fumbles - Lost	3-2	5-3
	Penalties - Yards	8-105	13-173

<u>Team</u>	<u>Time</u>	Qtr	Scoring Play	<u>Conversion</u>	PL-Yds	Score
Coldwater	06:24	1	Kurt Westerheide 14 yd pass from Keith Wenning	Troy Otten kick good	9-68	7 - 0
Coldwater	10:02	2	Kurt Schoenherr 21 yd pass from Keith Wenning	Keith Wenning run good	8-80	15 - 0
Coldwater	08:03	2	Aaron Rammel 5 yd run	Troy Otten kick good	5-33	22 - 0
Kenton	06:23	2	Max Morrison 3 yd pass from Maty Mauk	Pass failed	9-64	22 - 6
Kenton	06:12	3	Max Morrison 14 yd pass from Maty Mauk	Pass completed	2-31	22 - 14
Kenton	05:54	3	Andrew Tillman 41 yd pass from Maty Mauk	Run failed	1-41	22 - 20
Kenton	08:01	4	Maty Mauk 12 yd run	Pass failed	3-36	22 - 26
Coldwater	01:26	4	Kurt Schoenherr 29 yd pass from Keith Wenning	Troy Otten kick good	12-75	29 - 26

Indiv	vidu	al St:	atietice	ċ

	Coldw	ater						Kent	on			
Rushing	Att	Yds	<u>TD</u>	Lg	Avg		Rushing	Att	Yds	TD	Lg	Avg
Keith Wenning	23	65	0	12	2.8		Maty Mauk	12	28	1	20	2.3
Kurt Westerheide	3	6	0	4	2.0		Team	1	6	0	6	6.0
Brady Otten	2	-6	0	0	-3.0							
Aaron Rammel	3	12	1	5	4.0							
Ross Wermert	3	10	0	10	3.3							
Team	1	-1	0	-1	-1.0							
Passing Keith Wenning Colin Paynter	<u>Att</u> 38 1	Cmp 22 0	<u>Int</u> 2 0	Yds 239 0	<u>TD</u> 3 0	<u>Lng</u> 34 0	<u>Passing</u> Maty Mauk	<u>Att</u> 56	Cmp 35	<u>Int</u> 2	<u>Yds</u> 345	TD Lng 3 44
Receiving Adam Rammel Kurt Schoenherr Ross Wermert Kurt Westerheide	Cat 5 6 5 3	Yds 62 76 42 29	TD 0 2 0 1	Lng 34 29 13 14	Avg 12.4 12.7 8.4 9.7		Receiving Andrew Tillman Dustin Howell Dan Lombardo Max Morrison	<u>Cat</u> 10 9 4	<u>Yds</u> 117 75 38 82	1 0 0 2	Lng 44 14 15 16	11.7 8.3 9.5 9.1
Colin Paynter	1	8	0	8	8.0		Bobby Handell	3	33	0	18	11.0
Aaron Rammel Craig Welsch	1 1	16 6	0	16 6	16.0 6.0							
Punting	<u>No</u>	Yds	Avg	Lng	<u>Blk</u>		Punting	<u>No</u>	<u>Yds</u>	Avg	Lng	<u>Blk</u>
Keith Wenning	4	159	39.8	45	0		Mark Fackler	2	94	47	48	0
<u>Kickoffs</u> Kurt Schoenherr	No 5		<u>Avg</u> 44.4	<u>Lng</u> 51	<u>Blk</u> 0		<u>Kickoffs</u> Mark Fackler	<u>No</u> 6		<u>Avg</u> 30.3	<u>Lng</u> 55	<u>Blk</u> 0
Punt Returns Ross Wermert Kurt Schoenherr	No 0 0	<u>Yds</u> 0 0	<u>TD</u> 0 0	Lng 0 0			Punt Returns Dustin Howell Max Morrison	No 2 1	<u>Yds</u> 19 19	<u>TD</u> 0 0	<u>Lng</u> 14 19	
Kick Returns Aaron Rammel Christian Schramm Kurt Schoenherr	No 1 1 1	<u>Yds</u> 0 20 20	<u>TD</u> 0 0 0	Lng 0 20 20			Kick Returns Max Morrison Dan Lombardo	No 2 3	<u>Yds</u> 38 39	<u>TD</u> 0 0	<u>Lng</u> 21 16	
Interceptions Keith Wenning	<u>No</u> 2	<u>Yds</u> 22	<u>TD</u> 0	Avg 11.0			Interceptions Mark Fackler Alex Kissling	No 1 1	<u>Yds</u> 0 32	0	Avg 0.0 32.0	



By Chris Cron Coldwater Football Statistician

2009 Issue 2

September 6, 2009

Coldwater Too Much For The Young Raiders

Coldwater's longest road trip for the 2009 regular season was a pleasant one as the Cavaliers had little trouble with the Benjamin Logan Raiders winning 41-7.

Senior signal caller Keith Wenning led the Cavs once again this week going 14 of 18 for 232 yards and three touchdowns. He added a fourth score on a 1 yard plunge. His passes were spread between six receivers including Colin Paynter (5-132), Kurt Schoenherr (3-36) and Andre Feltz (2-41).

Kurt Westerheide led all rushers on the evening netting 44 yards on just three carries and Ross Wermert provided the short yardage scoring 2 touchdowns on 4 rushes for nine total yards.

The Cavalier defense had a good evening as they held the Raider offense led by QB Dustin Bowers to just 11 yards of total offense in the first half and 80 total yards for the night. The defensive pressure also forced seven Raider fum-

bles, two of which the Cavs recovered.

The Raiders were definitely outmatched in this contest but give them credit as they fought hard for all four quarters. Bowers was helped off the field early in the first quarter after a shot to his knee and on the next series was doubled over backwards when he was sacked in the Raider backfield. But give the youngster credit. He as valiant in leading his charges against the superior talent from Coldwater. The Raiders finally cracked the scoreboard with five minutes left in the game for their only score.

Scoring Summary:

First Quarter

Ross Wermert 3 yd run Troy Otten kick good 5 plays 89 yds CW 7 BL 0

Kurt Westerheide 8 yd pass from Keith Wenning, Otten kick good 3 plays 48 yds CW 14 BL

Second Quarter

Aaron Rammel 8 yd pass from Keith Wenning, Otten kick good 5 plays 45 yds CW 21 BL 0

Keith Wenning I yd run Otten kick good 6 plays 50 yds CW 28 BL 0

Colin Paynter 30 yd pass from Keith Wenning, Otten kick good Iplay 30 yds CW 35 BL 0

Third Quarter

Ross Wermert 2 yd run, Otten kick failed 7 plays 70 yds CW 41 BL 0

Fourth Quarter

Aron Myers 15 yd run Logan Leis kick good 7 plays 38 yds CW 41 BL 7

Week 2 Scores:

W-Goshen	13
Coldwater	41
Benjamin Logan	7
Fort Recovery	56
Cardinal Stritch	7
Marion Local	61
Mount Carmel (ON)	14
Minster	32
Springfield CC	0
New Bremen	7
Fort Loramie	14
Parkway	12
Wayne Trace	32
St. Henry	44
Eaton	21
Delphos St. John's	48
Tinora	0
Versailles	28 21

Week 3 Schedule:

Anna Fort Recovery

Marion Local Parkway

Minster St. John's

New Bremen St. Henry

Versailles Coldwater

Shawnee Kenton

Benjamin Logan Mechanicsburg

MAC Schedule Opens With The Cavaliers Hosting Versailles

The members of the Midwest Athletic Conference begin league play in week three of the 2009 season after another successful non-league schedule.

The MAC was 15-5 in the first two weeks of the season, continuing a record of success in recent years.

Coldwater opens league play with a visit from Versailles Tigers.

The Tigers were successful in their first two games defeating Dayton Oakwood 33-14 and Graham Local 28-21. They are looking to get back to their historical winning ways under second year coach Bob Olwin.

Versailles has a 28-23-2 record versus Coldwater all time. Since entering the MAC though, Coldwater is 7-1 and have won the last five regular season matchups between these two storied programs.

The last time these two teams met when undefeated was in week 8 of 2005, a game Coldwater won 31-21.

Coldwater has won their last 16 MAC games and looks to start off on the right foot with a victory over Versailles this season.



Coldwater vs Ben Logan

September 4, 2009 at Ben Logan High School Final Statistics



Score by Quarters

	1	2	3	4	Final
Coldwater	14	21	6	0	41
Ben Logan	0	0	0	7	7

Team Statistics

		<u>Coldwater</u>	Ben Logan
	First Downs	17	7
	by Run	7	7
	by Pass	10	0
Offensive	by Penalty	0	0
	Rushes - Yards	26-136	49-76
	Passes Comp - Att - Yds - Int	15-20-249-1	1-2-4-1
	Total Offensive Plays - Yards	46-385	51-80
	Punt Returns - Avg - Long	4-10-18	1-15-15
Kicking Game	Kickoff Returns - Avg - Long	2-23-24	6-19-31
Ricking Game	Field Goals Made - Att - Long	0-0-0	0-0-0
	Punts - Average - Long	3-30-32	8-32-38
	Interceptioned By	1	0
Turnovers	Fumbles - Lost	2-2	7-2
	Penalties - Yards	0-0	3-21

<u>Team</u>	<u>Time</u>	<u>Qtr</u>	Scoring Play	Conversion	PL-Yds	Score
Coldwater	05:10	1	Ross Wermert 3 yd run	Troy Otten kick good	5-89	7 - 0
Coldwater	02:09	1	Kurt Westerheide 8 yd pass from Keith Wenning	Troy Otten kick good	3-48	14 - 0
Coldwater	10:05	2	Aaron Rammel 8 yd pass from Keith Wenning	Troy Otten kick good	5-45	21 - 0
Coldwater	06:28	2	Keith Wenning 1 yd run	Troy Otten kick good	6-50	28 - 0
Coldwater	03:11	2	Colin Paynter 30 yd pass from Keith Wenning	Troy Otten kick good	1-30	35 - 0
Coldwater	09:13	3	Ross Wermert 2 yd run	Troy Otten kick failed	7-70	41 - 0
Ben Logan	05:17	4	Aron Myers 15 yd run	Logan Leis kick good	7-38	41 - 7

Ind	divi	dua	Ctat	istics
ıma	IIVI	ดแล	เรเลเ	ISTICS

	Coldw	/ater					В	en Lo	ogan				
Rushing	Att	Yds	TD	Lg	Avg		Rushing	Att	Yds	TD	Lg	Avg	
Keith Wenning	4	17	1	14	4.3		Jonathon Mobley	6	7	0	3	1.2	
Ross Wermert	4	9	2	3	2.3		Landon McKirahan	6	11	0	13	1.8	
Jacob Pohl	1	14	0	14	14.0		Dustin Bowers	19	15	0	9	0.8	
Kurt Westerheide	3	44	0	35	14.7		Kris Korns	5	12	0	5	2.4	
Aaron Rammel	3	14	0	9	4.7		Caleb Titus	1	-4	0	-4	-4.0	
Ethan Bettinger	4	20	0	19	5.0		Tyler Codora	1	10	0	10	10.0	
Brady Otten	1	5	0	5	5.0		Aron Myers	7	40	1	15	5.7	
Eric Schmackers	3	8	0	3	2.7		Trent Rodenberger	2	4	0	8	2.0	
Dustin Gillis	3	5	0	3	1.7		Brent Weiss	1	-10	0	-10	####	
							Team	1	-9	0	-9	-9.0	
Passing	<u>Att</u>	Cmp	<u>Int</u>	<u>Yds</u>	<u>TD</u>	<u>Lng</u>	Passing	<u>Att</u>	<u>Cmp</u>	Int	<u>Yds</u>	TD	<u>Lng</u>
Keith Wenning	18	14	0	232	3	40	Dustin Bowers	2	<u> </u>	<u></u>	4	0	4
Ethan Bettinger	2	1	1	17	0	17	Dustiii Dowers	_		'	7	U	7
Ludii Bettingei	L	•	'	.,	Ü	17							
Receiving	<u>Cat</u>	<u>Yds</u>	<u>TD</u>	<u>Lng</u>	<u>Avg</u>		<u>Receiving</u>	<u>Cat</u>	<u>Yds</u>				
Colin Paynter	5	132	1	40	26.4		Joey DiLoreto	1	4	0	4	4.0	
Kurt Schoenherr	3	36	0	17	12.0								
Kurt Westerheide	1	8	1	8	8.0								
Ross Wermert	1	12	0	12	12.0								
Aaron Rammel	3	20	1	10	6.7								
Andrew Feltz	2	41	0	35	20.5								
<u>Punting</u> Keith Wenning Zach Dickman	<u>No</u> 2 1	<u>Yds</u> 63 26	<u>Avg</u> 31.5 26	<u>Lng</u> 32 26	<u>Blk</u> 0 0		<u>Punting</u> Caleb Titus Layne Harpest	No 6 2	<u>Yds</u> 190 62	<u>Avg</u> 31.7 31	<u>Lng</u> 38 31	<u>Blk</u> 0 0	
IZ' a la a ff	NI -	W-L-			DII			N 1 -	M -1-	•	•	D.II.	
Kickoffs Kurt Schoenherr	<u>No</u> 7	329	<u>Avg</u> 47	<u>Lng</u>	<u>Blk</u> 0		<u>Kickoffs</u> Logan Leis	<u>No</u> 2	<u>Yds</u> 107	Avg 53.5	<u>Lng</u> 54	<u>Blk</u> 0	
							•						
Punt Returns Ross Wermert	<u>No</u> 4	<u>Yds</u> 40	TD 0	<u>Lng</u> 18			<u>Punt Returns</u> Landon McKirahan	<u>No</u> 1	<u>Yds</u> 15	TD 0	<u>Lng</u> 15		
Kick Returns	<u>No</u>	<u>Yds</u>		<u>Lng</u>			Kick Returns	<u>No</u>	<u>Yds</u>		<u>Lng</u>		
Colin Paynter	1	24	0	24			Landon McKirahan	3	72	0	31		
Eric Schmackers	1	21	0	21			Tyler Codora	2	40	0	20		
							Joey DiLoreto	1	4	0	4		
Interceptions Alex Pax	<u>No</u> 1	<u>Yds</u> 7	<u>TD</u>	<u>Avg</u> 7.0			Interceptions	<u>No</u>	<u>Yds</u>	<u>TD</u>	<u>Avg</u>		



By Chris Cron Coldwater Football Statistician

2009 Issue 3

September 14, 2009

Cavaliers Start Fast Then Hang Tough

Coldwater scored on their first two offensive plays and then fought tooth and nail the rest of the way to hold off a much improved Versailles Tigers squad 25-14.

Kurt Westerheide scored on a 24 yard scamper on the Cavs first play from scrimmage and Keith Wenning executed a quarterback draw for 75 yards on their next play just three minutes later to put the Tigers in a 12-0 hole with six minutes gone in the first quarter.

Wenning had is best game as a varsity starter with 296

yards of total offense. Keith was 17 of 25 passing for 176 yards and one touchdown while netting 120 yards on 17 carries.

Colin Paynter had six catches and Kurt Schoenheer grabbed five passes. Reese Klenke made his first start since breaking a collar bone in the preseason catching three passes including a 39 yard touchdown pass. Aaron Rammel tallied Coldwater's last touchdown on a 12 yard run in the third.

The Tigers are a much improved team in their sec-

ond season running the spread offense. QB Derek Langenkamp as he was in on all but one of Versailles offensive plays as he ran the ball 25 times and threw a total of 47 passes, completing 25 for 227 yards and 2 touchdowns including a 40 yarder to Mitchell Campbell.

Both teams combined for 656 yards of total offense.

Week 3 Scores:

Anna	56
Fort Recovery	28
Marion Local	42
Parkway	0
Minster	6
St. John's	48
New Bremen	0
St. Henry	42
Versailles	14
Coldwater	25
Shawnee	28
Kenton	19
Benjamin Logan	13
Mechanicsburg	49

Week 4 Schedule:

Coldwater Marion Local

Fort Recovery Minster

Parkway Anna

St. Henry Versailles

St. John's New Bremen

Ottawa-Glandorf Kenton

Bellefontaine Ben Logan

Flyers Next Up for Coldwater

Next week the Cavaliers will travel to Booster Field for their annual match-up with the Flyers of Marion Local. These two teams have locked up in some classic battles and this meeting will be no different.

Both teams come in at 3-0. Marion has wins against Shawnee and Mount Carmel of Ontario, Canada and last week they drubbed Parkway 42-0

The Cavaliers have had the upper hand against the Flyers as they lead the series 29-23-4 and are 7-3 in their last 10 meetings.

Last season Coldwater won 33-14 after Marion started the game intercepting two Kory Klenke passes for touchdowns in the first quarter but the Cavs dominated the rest of the evening scoring 33 unanswered points. Coldwater will need a strong effort this week to be successful against an always tough Flyer team.

Midwest Athletic Conference Standings

Standings	LW	LL	ow	OL	S
Anna	ı	0	3	0	3W
Coldwater	1	0	3	0	3W
Marion Local	1	0	3	0	3W
St. Henry	1	0	3	0	3W
St. John's	1	0	3	0	3W
Versailles	0	1	2	1	IL
Fort Recovery	0	I	ı	2	2L
Minster	0	1	ı	2	IL
New Bremen	0	1	ı	2	2L
Parkway	0	ı	0	3	3L

Non-League	W	L	s
Kenton	2	ı	2W
Ben Logan	0	3	3L



Coldwater vs Versailles

September 11, 2009 at Cavalier Stadium - Coldwater Final Statistics



Score by Quarters

	1	2	3	4	Final
Coldwater	12	6	7	0	25
Versailles	0	7	7	0	14

Team Statistics

		<u>Coldwater</u>	<u>Versailles</u>
	First Downs	16	18
	by Run	8	6
	by Pass	7	10
Offensive	by Penalty	1	2
	Rushes - Yards	34-211	26-42
	Passes Comp - Att - Yds - Int	17-25-176-1	25-47-227-0
	Total Offensive Plays - Yards	59-387	73-269
	Punt Returns - Avg - Long	3-4-9	1-4-4
Kicking Game	Kickoff Returns - Avg - Long	3-17-23	5-14-23
Ricking Gaine	Field Goals Made - Att - Long	0-0-0	0-0-0
	Punts - Average - Long	3-47-52	5-26-33
	Interceptioned By	0	1
Turnovers	Fumbles - Lost	2-1	0-0
	Penalties - Yards	5-54	1-15

<u>Team</u>	<u>Time</u>	Qtr	Scoring Play	Conversion	PL-Yds	Score
Coldwater	08:55	1	Kurt Westerheide 24 yd run	Kurt Schoenherr kick failed	1-24	6 - 0
Coldwater	06:06	1	Keith Wenning 75 yd run	Pass failed	1-75	12 - 0
Versailles	05:58	2	Aaron McNeilan 26 yd pass from Derek Langenkamp	Damian Winner kick good	12-83	12 - 7
Coldwater	42.2	2	Reese Klenke 39 yd pass from Keith Wenning	Pass failed	1-39	18 - 7
Coldwater	07:52	3	Aaron Rammel 12 yd run	Kurt Schoenherr kick good	9-67	25 - 7
Versailles	04:09	3	Mitchell Campbell 40 yd pass from Derek Langenkamp	Damian Winner kick good	9-87	25 - 14

Individual Statistics

	Coldv	vater			······································	iddai	V. V	ersa	illes				
Rushing	Att		TD	Lg	Avg		Rushing	Att	Yds	TD	La	Avg	
Kurt Westerheide	5	25	1	24	5.0		Derek Langenkamp	25	56	0	<u> 17</u>	2.2	
Keith Wenning	17	120	1	75	7.1		Damian Winner	1	-14	0	-14	####	
Aaron Rammel	5	18	1	12	3.6								
Jacob Pohl	4	33	0	28	8.3								
Ross Wermert	2	16	0	9	8.0								
Team	1	-1	0	-1	-1.0								
<u>Passing</u>	Att			<u>Yds</u>	<u>TD</u>		<u>Passing</u>	<u>Att</u>	<u>Cmp</u>		<u>Yds</u>		<u>Lng</u>
Keith Wenning	25	17	1	176	1	39	Derek Langenkamp	47	25	0	227	2	40
Receiving Reese Klenke Colin Paynter Andrew Feltz Kurt Schoenherr Ross Wermert Craig Welsch	Cat 3 6 1 5 1	Yds 48 41 15 50 17 5	TD 1 0 0 0 0	Lng 39 17 15 32 17 5	Avg 16.0 6.8 15.0 10.0 17.0 5.0		Receiving Mitchell Campbell Aaron McNeilan Jordan Luthman Damian Winner Jordan Monnin Adam Reed	Cat 12 5 2 4 1	Yds 135 43 -6 24 3 28	TD 1 1 0 0 0	Lng 40 26 0 9 3 28	Avg 11.3 8.6 -3.0 6.0 3.0 28.0	
<u>Punting</u> Keith Wenning	<u>No</u> 3	142	<u>Avg</u> 47.3	52	<u>Blk</u> 0		<u>Punting</u> Damian Winner	<u>No</u> 5	<u>Yds</u> 132	<u>Avg</u> 26.4	33	<u>Blk</u> 0	
<u>Kickoffs</u>		<u>Yds</u>			<u>Blk</u>		Kickoffs		<u>Yds</u>				
Kurt Schoenherr	5	220	44	51	0		Damian Winner	3	131	43.7	50	0	
Punt Returns Ross Wermert Colin Paynter	No 2 1	<u>Yds</u> 4 9	<u>TD</u> 0 0	Lng 4 9			Punt Returns Derek Langenkamp	<u>No</u> 1	<u>Yds</u> 4	<u>TD</u> 0	<u>Lng</u> 4		
							10.1.5						
Kick Returns	No.		<u>TD</u>	<u>Lng</u>			Kick Returns	<u>No</u>	Yds	<u>TD</u>	Lng		
Aaron Rammel	1	10	0	10			Aaron McNeilan	1	18	0	18		
Colin Paynter	1	19	0	19			Number 47	1	7 17	0	7 17		
Ross Wermert	1	23	0	23			Jordan Monnin Zach Miller	1 2	17 26	0	17		
							∠aun willei	2	∠0	U	23		
<u>Interceptions</u>	<u>No</u>	<u>Yds</u>	<u>TD</u>	<u>Avg</u>			Interceptions Derek Langenkamp	<u>No</u> 1	<u>Yds</u> 0	TD 0	Avg 0.0		



By Chris Cron
Coldwater Football Statistician

2009 Issue 4

September 21, 2009

Coldwater Offense Dominates Marion Local

Friday saw a battle between two highly ranked teams as Coldwater (#1 in D5) traveled to Maria Stein and defeated Marion Local (#2 in D6) by a score of 42 to 19.

The Cavaliers accepted the opening kickoff and drove 75 yards in 13 plays. The offense dominated the Flyers defense averaging 6 yard per play in amassing 359 yards of total offense plus another 116 yards in the kicking game.

The highlight of the night may have been Ross Wermert's 95 yard kickoff return with 8 seconds left in

the first quarter. Or maybe it was another stellar performance by senior quarterback Keith Wenning who was 22 of 26 passing for 214 yard and three touchdowns. Or could it be Adam Rammel who caught 11 of those passes for 105 yards and two TDs.

Needless to say, when Coldwater hits the field everyone gets involved as Coach Reed spreads the offense and football. Seven Cavs carried the ball and 5 caught the ball.

The Flyers were not without some outstanding plays either but it was only momentary and not sustained. A 61 yard pass, a 30 yard run and another 75 yard pass accounted for the three Flyer touchdowns

Take away those 165 yards and the Coldwater defense gave up only 132 yards the rest of the evening.

The victory keeps Coldwater at the top of the MAC with Anna, St. Henry and St. Johns. They also lead Region 20 after four weeks with St. Henry and Anna right behind.

Week 4 Scores:

Coldwater	42
Marion Local	19
Fort Recovery	13
Minster	6
Parkway	6
Anna	48
St. Henry	40
Versailles	19
St. John's	70
New Bremen	6
Ottawa-Glandorf	10
Kenton	26
Bellefontaine	40
Ben Logan	14

Week 5 Schedule:

Anna Coldwater

Marion Local St. Henry

New Bremen Minster

Parkway Fort Recovery

Versailles St. John's

Kenton Elida

Ben Logan Tippecanoe

Rockets Looking to Ground the Cavaliers

The Anna Rockets make their second visit to Cavalier Stadium since joining the MAC. They are undefeated and looking to knock off one of the other three unbeaten MAC teams.

The Cavaliers are 3-0 versus Anna and none of the games have been close. The average margin of victory for the Cavs is 22. Last season they traveled to Anna hand hung a 23-0 shut out on the Rockets.

But this is a new season and Anna has been maturing quite nicely since jumping to the MAC. The Rockets are returning a number of starters from last year's 9-2 team. This match up will be their toughest test so far but one has to think that they will be ready to face the Cavaliers.

Other games to watch include Marion at St. Henry and Versailles at St. Johns.

Midwest Athletic Conference Standings

Standings	LW	LL	OW	OL	S
Anna	2	0	4	0	4W
Coldwater	2	0	4	0	4W
St. Henry	2	0	4	0	4W
St. John's	2	0	4	0	4W
Marion Local	1	1	3	1	1L
Fort Recovery	1	1	2	2	1W
Versailles	0	2	2	2	2L
Minster	0	2	1	3	2L
New Bremen	0	2	1	3	3L
Parkway	0	2	0	4	4L

Non-League	w	L	s
Kenton	3	1	3W
Ben Logan	0	4	4L

Region 20 - Top Ten

- 1 Coldwater
- 2 St Henry
- 3 Bishop Ready
- 4 Anna
- 5 North Union
- 6 Badin
- 7 West Liberty-Salem
- 8 East Clinton
- 9 Columbus Academy
- 10 Miami East



Coldwater vs Marion Local

September 18, 2009 at Booster Stadium - Maria Stein Final Statistics



Score by Quarters

	1	2	3	4	Final
Coldwater	21	7	7	7	42
Marion Local	6	7	0	6	19

Team Statistics

		<u>Coldwater</u>	Marion Local
	First Downs	16	8
	by Run	8	4
	by Pass	8	4
Offensive	by Penalty	0	0
	Rushes - Yards	32-145	28-172
	Passes Comp - Att - Yds - Int	22-26-214-0	6-15-125-0
	Total Offensive Plays - Yards	58-359	43-297
	Punt Returns - Avg - Long	3-0-0	2-7-7
Kicking Game	Kickoff Returns - Avg - Long	4-29-95	7-17-21
Ricking Gaine	Field Goals Made - Att - Long	0-0-0	0-0-0
	Punts - Average - Long	5-30-46	6-34-57
	Interceptioned By	0	0
Turnovers	Fumbles - Lost	0-0	1-1
	Penalties - Yards	3-25	2-24

<u>Team</u>	<u>Time</u>	Qtr	Scoring Play	<u>Conversion</u>	PL-Yds	Score
Coldwater	06:08	1	Adam Rammel 10 yd pass from Keith Wenning	Troy Otten kick good	13-75	7 - 0
Coldwater	01:21	1	Kurt Westerheide 1 yd run	Troy Otten kick good	7-47	14 - 0
Marion Local	00:21	1	Jared Prenger 61 yd pass from Ryan Mescher	Mitch Bergman kick failed	2-62	14 - 6
Coldwater	80:00	1	Ross Wermert 95 yd kickoff return	Troy Otten kick good	1-95	21 - 6
Marion Local	04:44	2	Niles Keller 30 yd run	Mitch Bergman kick good	7-85	21 - 13
Coldwater	01:39	2	Adam Rammel 35 yd pass from Keith Wenning	Troy Otten kick good	7-53	28 - 13
Coldwater	06:26	3	Kurt Schoenherr 8 yd pass from Keith Wenning	Troy Otten kick good	8-71	35 - 13
Coldwater	04:21	4	Ross Wermert 31 yd run	Troy Otten kick good	3-42	42 - 13
Marion Local	04:03	4	Niles Keller 74 yd run	Mitch Bergman kick failed	1-26	42 - 19

Inc	livi	اديية	Stat	istics
1110	11 V I	ппа	і этат	18116:8

	Coldv	vater					М	arion	Local				
Rushing	Att	Yds	TD	Lg	Avg		Rushing	Att	Yds	TD	Lg	Avg	
Keith Wenning	15	53	0	18	3.5		Niles Keller	15	149	2	74	9.9	
Jacob Pohl	3	23	0	12	7.7		Alex Post	7	20	0	6	2.9	
Kurt Westerheide	6	8	1	6	1.3		Chris Kemper	1	2	0	2	2.0	
Brady Otten	1	3	0	3	3.0		Ryan Mescher	1	-7	0	-7	-7.0	
Aaron Rammel	3	18	0	11	6.0		Jake Heitkamp	3	6	0	3	2.0	
Ross Wermert	1	31	1	31	31.0		Aaron Post	1	2	0	2	2.0	
Drew Klosterman	3	9	0	5	3.0								
<u>Passing</u> Keith Wenning	<u>Att</u> 26	<u>Cmp</u> 22	<u>Int</u> 0	<u>Yds</u> 214	<u>TD</u> 3	<u>Lng</u> 42	<u>Passing</u> Ryan Mescher	<u>Att</u> 15	<u>Стр</u> 6	<u>Int</u> 0	<u>Yds</u> 125	<u>TD</u> 1	<u>Lng</u> 61
Receiving Kurt Schoenherr Adam Rammel Colin Paynter Kurt Westerheide Reese Klenke	<u>Cat</u> 4 11 4 1 3	<u>Yds</u> 33 105 57 0 19	TD 1 2 0 0	Lng 15 35 42 0 14	Avg 8.3 9.5 14.3 0.0 6.3		Receiving Jared Prenger Austin Berning Adam Schulze Niles Keller	<u>Cat</u> 2 2 1 1	<u>Yds</u> 87 24 22 -8	TD 1 0 0	20 22		
<u>Punting</u> Keith Wenning Zach Dickman	No 4 1	<u>Yds</u> 136 16	Avg 34 16	Lng 46 16	Blk 0 0		<u>Punting</u> Niles Keller	<u>No</u> 6	<u>Yds</u> 203	<u>Avg</u> 33.8	Lng 57	<u>Blk</u> 0	
Kickoffs Kurt Schoenherr	<u>No</u> 7	<u>Yds</u> 329	<u>Avg</u> 47	<u>Lng</u> 50	<u>Blk</u> 0		<u>Kickoffs</u> Logan Albers	<u>No</u> 4	<u>Yds</u> 159	<u>Avg</u> 39.8	<u>Lng</u> 55	<u>Blk</u> 0	
Punt Returns Adam Rammel Ross Wermert Colin Paynter	No 1 1 1	<u>Yds</u> 0 0 0	TD 0 0 0	Lng 0 0 0			Punt Returns Adam Schulze	<u>No</u> 2	<u>Yds</u> 13	<u>TD</u> 0	<u>Lng</u> 7		
Kick Returns Ross Wermert Josh Schlarman Keith Wenning	No 2 1 1	<u>Yds</u> 111 0 5	TD 1 0 0	Lng 95 0 5			Kick Returns Adam Schulze Niles Keller Alex Post	No 4 2 1	<u>Yds</u> 68 41 12	TD 0 0 0	Lng 21 21 12		
<u>Interceptions</u>	<u>No</u>	<u>Yds</u>	<u>TD</u>	<u>Avg</u>			Interceptions	<u>No</u>	<u>Yds</u>	<u>TD</u>	<u>Avg</u>		



By Chris Cron
Coldwater Football Statistician

2009 Issue 5

September 28, 2009

Cavaliers Win Battle of Unbeatens

The Coldwater Cavaliers maintained a share of the MAC lead with a 27-13 victory over the Anna Rockets.

The game saw two contrasting styles as the Cav-Gun offense struck quickly and often while the Rockets grinding style of short yardage offense could not maintain a scoring pace good enough to win.

Coldwater scored four times on drives of 13, 62, 92 & 80 yards on a total of 15 plays. Anna's two scoring drives required 13 plays.

Both teams compiled 324

yards of total offense. Coldwater ran 42 plays and Anna ran 63.

The Coldwater defense did s good job of bending but not breaking as they stopped a 18 play, 85 yard drive which took 8:48 off the second quarter clock on their own four yard line.

The Rammel boys were the stars of the evening as Aaron scored on runs of 40 and 68 yards while Adam caught a 10 yard TD pass from Keith Wenning. Colin Paynter had the biggest gainer of the night as he took a Wenning pass 85

yards to the house a minute and a half before the break.

Wenning finished the night II of 19 for 160 yards and 2 scores. Paynter caught 2 passes for 93 yards and Aaron Rammel ran 112 yards on 6 carries.

With the victory Coldwater moves to 5-0 on the season and share the MAC lead with St. Henry and St. Johns. In Region 20 the Cavs maintain first place ahead of St. Henry who is second. Anna dropped to seventh with the loss.

Week 4 Scores:

Anna	13
Coldwater	27
Marion Local	3
St. Henry	10
New Bremen	27
Minster	9
Parkway	9
Fort Recovery	21
Versailles	14
St. John's	21
Kenton	44
Elida	20
Ben Logan	13
Tippecanoe	27

Week 5 Schedule:

Coldwater Parkway

Fort Recovery New Bremen

Minster Versailles

St. Henry Anna

St. John's Marion Local

Bath Kenton

Urbana Ben Logan

Parkways Next Up for Coldwater

This week the Cavaliers travel north on 118 for a matchup with the Panthers of Parkway High School.

The boys from Rockford are having a tough go so far as they stand at 0-5. A visit from the Cavs is probably not something they are looking forward to but this is MAC football and teams always come prepared with their best effort.

The Cavaliers will be highly favored but will have to fight the urge to look forward to next weeks "Backyard Battle" with St. Henry.

Coldwater owns a 42-6-1 record versus the Panthers and has won their last 20 meetings. Last years score was 51-6.

Other big games to watch will be St. Henry's visit to Anna and St. John's visit to Marion Local.

Midwest Athletic Conference Standings

Standings	LVV	LL	OW	OL	3
Coldwater	3	0	5	0	5W
St. Henry	3	0	5	0	5W
St. John's	3	0	5	0	5W
Anna	3	U	J	U	344
	2	1	4	1	1L
Fort Recovery	2	1	3	2	2W
Marion Local	1	2	3	2	2L
New Bremen	·	_	· ·	_	
	1	2	2	3	1W
Versailles	0	3	2	3	3L
Minster	0	3	1	4	3L
Dorland	U	3	'	4	3L
Parkway	0	3	0	5	5L

Non-League	W	L	S
Kenton	4	1	4W
Ben Logan	0	5	5L

Region 20 - Top Ten

- 1 Coldwater
- 2 St Henry
- 3 Bishop Ready
- 4 North Union
- 5 Miami East
- 6 West Liberty-Salem
- 7 Anna
- 8 West Jefferson
- 9 Columbus Academy
- 10 East Clinton



Coldwater vs Anna

September 25, 2009 at Cavalier Stadium - Coldwater Final Statistics



Score by Quarters

	1	2	3	4	Final
Coldwater	6	14	0	7	27
Anna	0	6	7	0	13

Team Statistics

		Coldwater	<u>Anna</u>
	First Downs	11	19
	by Run	6	9
	by Pass	4	9
Offensive	by Penalty	1	1
	Rushes - Yards	23-164	36-182
	Passes Comp - Att - Yds - Int	11-19-160-1	12-27-142-1
	Total Offensive Plays - Yards	42-324	63-324
	Punt Returns - Avg - Long	1-7-7	1-0-0
Kicking Game	Kickoff Returns - Avg - Long	3-18-22	4-10-17
Nicking Game	Field Goals Made - Att - Long	0-0-0	0-0-0
	Punts - Average - Long	2-48-55	3-37-45
	Interceptioned By	1	1
Turnovers	Fumbles - Lost	0-0	0-0
	Penalties - Yards	2-20	6-30

<u>Team</u>	<u>Time</u>	Qtr	Scoring Play	Conversion	PL-Yds	Score
Coldwater	10:21	1	Adam Rammel 10 yd pass from Keith Wenning	Troy Otten kick failed	2-13	6 - 0
Coldwater	11:52	2	Aaron Rammel 40 yd run	Troy Otten kick good	6-62	13 - 0
Coldwater	01:36	2	Colin Paynter 85 yd pass from Keith Wenning	Troy Otten kick good	3-92	20 - 0
Anna	00:21	2	Charles Williams 5 yd pass from Wes Hunsucker	Eric Terwilliger kick failed	5-75	20 - 6
Anna	03:12	3	Alex Fogt 7 yd pass from Wes Hunsucker	Eric Terwilliger kick good	9-64	20 - 13
Coldwater	02:35	4	Aaron Rammel 68 vd run	Troy Otten kick good	4-80	27 - 13

Indiv	vidus	ıl Stat	ietice

	Coldw	vater						Anr	na			
Rushing	<u>Att</u>	Yds	<u>TD</u>	Lg	Avg		Rushing	<u>Att</u>	Yds	TD	Lg	Avg
Keith Wenning	10	49	0	18	4.9		Kameron Knight	18	69	0	57	3.8
Aaron Rammel	6	112	2	68	18.7		Jason Christman	5	26	0	15	5.2
Ross Wermert	2	7	0	4	3.5		Eddie Saunders	4	33	0	30	8.3
Kurt Westerheide	1	1	0	1	1.0		Wes Hunsucker	6	40	0	15	6.7
Jacob Pohl	1	0	0	0	0.0		Dan Stewart	2	16	0	11	8.0
Team	3	-5	0	-1	-1.7		Cole Furgason	1	-2	0	-2	-2.0
<u>Passing</u> Keith Wenning	<u>Att</u> 19	<u>Cmp</u> 11	<u>Int</u> 1	<u>Yds</u> 160	<u>TD</u> 2	<u>Lng</u> 85	<u>Passing</u> Wes Hunsucker Cole Furgason	<u>Att</u> 26 1	Cmp 12 0	<u>Int</u> 1 0	<u>Yds</u> 142 0	TD Lng 2 20 0 0
Receiving Adam Rammel Colin Paynter Jacob Pohl Reese Klenke	Cat 3 2 2 4	<u>Yds</u> 22 93 8 37	TD 1 1 0 0	<u>Lng</u> 10 85 6 16	Avg 7.3 46.5 4.0 9.3		Receiving Derek Billing Kameron Knight Charles Williams Alex Fogt Dan Stewart	<u>Cat</u> 7 1 1 2 1	<u>Yds</u> 88 19 5 16 14	TD 0 0 1 1	20 19 5 9	Avg 12.6 19.0 5.0 8.0 14.0
Punting Keith Wenning Kickoffs Kurt Schoenherr	<u>No</u> 2 <u>No</u> 5	95	Avg 47.5 Avg 49	55	<u>Bik</u> 0		Punting Alex Hohlbein Kickoffs Cody Bensman	<u>No</u> 3 <u>No</u> 3		Avg 37.3 Avg 49.7	<u>Lng</u> 45 <u>Lng</u> 52	<u>Blk</u> 0 <u>Blk</u> 0
Nuit Schoennen	3	243	49	00	U		Cody Densinan	3	143	43.7	32	U
Punt Returns Ross Wermert	<u>No</u> 1	<u>Yds</u> 7	TD 0	<u>Lng</u> 7			Punt Returns Dan Stewart	<u>No</u> 1	Yds 0	<u>TD</u> 0	Lng 0	
Kick Returns Adam Rammel Colin Paynter	No 2 1	<u>Yds</u> 32 22	TD 0 0	<u>Lng</u> 19 22			Kick Returns Kameron Knight Cole Furgason	<u>No</u> 2 2	<u>Yds</u> 18 23	TD 0 0	<u>Lng</u> 10 17	
Interceptions Aaron Rammel	<u>No</u> 1	<u>Yds</u> 0	<u>TD</u> 0	Avg 0.0			Interceptions Dan Stewart	<u>No</u> 1	Yds 0	<u>TD</u> 0	<u>Avg</u> 0.0	



By Chris Cron Coldwater Football Statistician

2009 Issue 6

October 7, 2009

Cavaliers Defeat the Panthers

The Coldwater Cavaliers continued their two decade dominance of the Parkway Panthers as they defeated the gold and black 48-14.

As has been their pattern so far this season the Cavs started off hot scoring 34 points before the halfway point of the second quarter. Adam Rammel has the beset night if his career as he snagged 5 passes for 139 yards and four touchdowns on receptions of 14, 57, 49 & 9 yards.

Colin Paynter grabbed another for a 47 yard score.
Andrew Feltz had the de-

fensive play of the night as he returned an interception 57 yards for a touchdown.

Quarterback Keith Wenning had another big night too as he threw for 313 yards on 18 of 23 passes and five touchdowns.

The second half saw a lot of second and third string players get playing time as both teams score 14 points including Drew Klosterman scoring the Cavs final touchdown on an 8 yard tote with 4 minutes remaining.

The Panthers collected 219

yards of total offense but only had 84 total yards in the first half against the first team D.

As we said last week, on paper the Panthers may not have matched up well with Coldwater but in the MAC everyone comes to play and play hard. The Panthers are young and the future looks bright for them.

Time for "The Backyard Battle"

Coldwater and St. Henry. It is about 5 miles from the gates of Cavalier Stadium to the gates of the Wally Post Athletic complex in St. Henry.

Many of the players know each other as friends and some are members of the same family. Their two communities have a lot in common including successful athletic traditions.

But all that will be laid aside for about 3 hours on Friday night as the Redskins bring their 5-1 record to Coldwater who stand at 6-0 for the 37th renewal of what has become known as "The Backyard Battle".

St. Henry was tripped up last

week by Anna 14-0 and they need a win to put themselves back into the MAC title race.

Not only will the Redskins need to rise up from their first loss of the season but they will be looking to defeat the Cavaliers for the first time since 1997, a streak of 12 wins for Coldwater.

In their last five meetings the Redskins have only scored 3 touchdowns. The Cavaliers lead the series 25-10-1 including last seasons 34-7 win.

This season the Skins bring a lot of talent and experience so this game should be fun to watch. And be sure to bring a buck or two as the 50-50 should be lucrative as well!

Team Statistical Leaders

Rushing Yards	Car	Yds
Wenning, Keith	69	304
Rammel, Aaron	23	186
Westerheide, Kurt	21	95
Wermert, Ross	12	73
Pohl, Jacob	9	70
-		
Receiving	Cat	Yds
Paynter, Colin	21	389
Rammel, Adam	24	328
Schoenherr, Kurt	24	278
Klenke, Reese	12	120
Wermert, Ross	7	71
Passing		
Wenning, Keith		
104-149-1334 yds 17	TD, 4	INT
Cassina		Dec
Scoring		Pts

Scoring	Pts
Rammel, Aaron	42
Rammel, Adam	30
Wermert, Ross	24
Otten, Troy	23
Schoenherr, Kurt	19

Week 6 Scores:

Coldwater	48
Parkway	14
Fort Recovery	18
New Bremen	34
Minster	15
Versailles	54
St. Henry	0
Anna	14
St. John's	35
Marion Local	14
Bath	62
Kenton	0
Urbana	14
Ben Logan	0

Week 7 Schedule:

Minster @ Anna New Bremen @ Marion Local St. Henry @ Coldwater St. John's @ Parkway Versailles @ Fort Recovery Kenton @ Celina Ben Logan @ Graham

MAC Standings

Team	eam MAC OA ST				
Coldwater	4-0	6-0	6W		
St. John's	4-0	6-0	6W		
St. Henry	3-1	5-1	1L		
Anna	3-1	5-1	1W		
Fort Recovery	2-2	3-3	1L		
New Bremen	2-2	3-3	2W		
Marion Local	1-3	3-3	3L		
Versailles	1-3	3-3	1W		
Minster	0-4	1-5	4L		
Parkway	0-4	0-6	6L		
Non-League					
Kenton	5-1	5W			

Region 20 - Top Ten

0-6 6L

- 1 Coldwater
- 2 St Henry
- 3 North Union
- 4 Bishop Ready
- 5 Anna

Ben Logan

- 6 Miami East
- 7 West Jefferson
- 8 West Liberty-Salem9 Columbus Academy
- 10 Mechanicsburg



Coldwater vs Parkway

October 2, 2009 at Parkway High School - Rockford Final Statistics



Score by Quarters

	1	2	3	4	Final
Coldwater	21	13	7	7	48
Parkway	0	0	7	7	14

Team Statistics

		<u>Coldwater</u>	<u>Parkway</u>
	First Downs	14	15
	by Run	3	3
	by Pass	11	11
Offensive	by Penalty	0	1
	Rushes - Yards	20-37	31-53
	Passes Comp - Att - Yds - Int	19-27-318-0	20-31-166-3
	Total Offensive Plays - Yards	47-355	62-219
	Punt Returns - Avg - Long	1-3-3	0-0-0
Kicking Game	Kickoff Returns - Avg - Long	3-12-18	7-15-22
Ricking Gaine	Field Goals Made - Att - Long	0-0-0	0-0-0
	Punts - Average - Long	3-46-61	6-28-35
	Interceptioned By	3	0
Turnovers	Fumbles - Lost	2-1	0-0
	Penalties - Yards	5-37	2-3

Scoring Summary

<u>Team</u>	<u>Time</u>	<u>Qtr</u>	Scoring Play	Conversion	PL-Yds	Score
Coldwater	08:37	1	Adam Rammel 14 yd pass from Keith Wenning	Troy Otten kick good	8-53	7 - 0
Coldwater	07:12	1	Colin Paynter 47 yd pass from Keith Wenning	Troy Otten kick good	1-47	14 - 0
Coldwater	03:09	1	Andrew Feltz 57 yd interception	Troy Otten kick good	1-57	21 - 0
Coldwater	11:50	2	Adam Rammel 57 yd pass from Keith Wenning	Troy Otten kick good	2-54	28 - 0
Coldwater	07:00	2	Adam Rammel 49 yd pass from Keith Wenning	Troy Otten kick failed	7-72	34 - 0
Coldwater	09:34	3	Adam Rammel 9 yd pass from Keith Wenning	Troy Otten kick good	5-73	41 - 0
Parkway	07:42	3	Caleb Rodriguez 8 yd pass from Bryce Bedwell	Riley Bransteter kick good	2-21	41 - 7
Parkway	10:24	4	Bryce Bedwell 9 yd run	Riley Bransteter kick good	10-76	41 - 14
Coldwater	04:14	4	Drew Klosterman 8 yd run	Troy Otten kick good	5-23	48 - 14

LEY@HOMETOWNCABLE.NET

Individ	leuk	Static	tice
IIIQIVIQ	uai	่อเลแร	เมเร

	Coldw	<i>r</i> ater					I	Parkv	vay				
Rushing	<u>Att</u>	Yds	<u>TD</u>	Lg	Avg		Rushing	<u>Att</u>	Yds	<u>TD</u>	<u>Lg</u>	Avg	
Kurt Westerheide	3	11	0	12	3.7		Shawn Miller	17	40	0	9	2.4	
Ethan Bettinger	1	5	0	5	5.0		Taylor Feasel	2	8	0	7	4.0	
Aaron Rammel	3	12	0	11	4.0		Kris Hughes	1	1	0	1	1.0	
Drew Klosterman	8	30	1	8	3.8		Riley Bransteter	4	-14	0	-2 12	-3.5 2.4	
							Bryce Bedwell Logan Hunter	5 1	12 0	1 0	0	0.0	
Team	5	-21	0	-1	-4.2		Caleb Rodriguez	1	6	0	6	6.0	
ream	3	-21	U	-1	-7.2		Caleb Nouriguez		J	U	U	0.0	
Passing Keith Wenning Ethan Bettinger	<u>Att</u> 23 4	Cmp 18 1	<u>Int</u> 0 0	<u>Yds</u> 313 5	TD 5	Lng 57 5	<u>Passing</u> Bryce Bedwell	<u>Att</u> 31	Cmp 20	<u>Int</u> 3	<u>Yds</u> 166	<u>TD</u> <u>Lr</u>	<u>1g</u> 29
Receiving Reese Klenke Colin Paynter Jacob Pohl	<u>Cat</u> 2 3 1	<u>Yds</u> 16 58 12	TD 0 1 0	Lng 10 47 12	Avg 8.0 19.3 12.0		Receiving Taylor Feasel Logan Hunter Dillon Long	<u>Cat</u> 3 7 6	<u>Yds</u> 20 58 67	<u>TD</u> 0 0	Lng 11 29 15	6.7 8.3 11.2	
Kurt Schoenherr Adam Rammel Kurt Westerheide Andrew Feltz	6 5 1 1	83 139 5 5	0 4 0 0	50 57 5 5	13.8 27.8 5.0 5.0		Caleb Rodriguez	4	21	1	9	5.3	
Punting Keith Wenning	<u>No</u> 3	<u>Yds</u> 139	<u>Avg</u> 46.3	<u>Lng</u> 61	<u>Blk</u> 0		<u>Punting</u> Logan Hunter	No 6	<u>Yds</u> 167	<u>Avg</u> 27.8	<u>Lng</u> 35	<u>Blk</u> 0	
Kickoffs Kurt Schoenherr	<u>No</u> 7	<u>Yds</u> 315	<u>Avg</u>	<u>Lng</u> 51	Blk		<u>Kickoffs</u> Jonathon Fent	<u>No</u> 3	<u>Yds</u> 120	<u>Avg</u> 40	<u>Lng</u> 51	<u>Blk</u> 0	
Kyle Bergman	1	37	45 37	37	0		Jonathon Fent	3	120	40	31	U	
Punt Returns Ross Wermert	<u>No</u> 1	<u>Yds</u> 3	<u>TD</u> 0	<u>Lng</u> 3			<u>Punt Returns</u>	<u>No</u>	<u>Yds</u>	<u>TD</u>	<u>Lng</u>		
Kick Returns Adam Rammel Brady Otten	No 2 1	<u>Yds</u> 35 0	<u>TD</u> 0 0	<u>Lng</u> 18 0			Kick Returns Riley Bransteter Matt Dugan Brandon Moorman	No 5 1	<u>Yds</u> 84 10 8	<u>TD</u> 0 0	<u>Lng</u> 22 10 8		
Interceptions Andrew Feltz Reese Klenke	No 1 2	<u>Yds</u> 57 12	TD 1 0	Avg 57.0 6.0			<u>Interceptions</u>	<u>No</u>	Yds	<u>TD</u>	<u>Avg</u>		



By Chris Cron Coldwater Football Statistician

2009 Issue 7

October 12, 2009

Backyard Battle #37 Goes to Coldwater

The Coldwater Cavaliers won their 13th straight Backyard Battle with a 17 point shutout of the St. Henry Redskins.

It was a wet evening as over two days of rain left the field a soggy mess and a light drizzle only made it worse, the field degrading as the night wore on.

Both team struggled with footing and handling the ball. St. Henry struggle more though as they could only muster 92 yards of total offense on the night against a stingy Cavalier D who only allowed one yard

of rushing to the Redskins. Meanwhile the Cavs navigated the sloppy conditions to 271 yards of total offense.

Keith Wenning completed II of his 20 passes for 168 yards and one touchdown. He added another 79 yards on the ground to lead all rushers. Aaron Rammel had 31 yard rushing and along with Reese Klenke had 49 yards receiving.

Late in the first quarter, Coldwater drove 38 yards on 8 plays to a fourth down at the St. Henry 14 yard line. Despite the field conditions Coach John Reed put the outcome of this drive on the foot of Troy Otten and the sophomore converted a 21 yard field goal to give the Cavs a 3-0 lead with 1:22 left in the first.

Reese Klenke snagged a 14 yard TD pass in the second quarter and Wenning capped the scoring with a 7 yard run late in the third quarter to round out the scoring.

The rest of the game saw the teams trade 14 punts as they could not sustain long drives.

MAC Title On The Line At Delphos

After five weeks of MAC competition Coldwater and Delphos stand alone on top of the league with unblemished 5-0 records. Both team are also unbeaten over all at 7-0.

Coldwater is ranked #1 in the D5 poll and Delphos is #1 in D6 and is the reigning D6 champion.

Take all that and add two teams who are equally capable of putting up loads of points and defenses that shut it down and what more could you ask for? (except maybe a dry starry night) This one has all the makings of a MAC Classic.

Both teams should be able to handle their final two opponents so this game is probably for all the marbles, the winner having the inside track for an uncontested MAC title.

Coldwater leads the all-time series 21-13-1 and they have won their last 6 meetings including last seasons 51-7 victory.

Coldwater has some streaks that their fans would like to see continued. The have won 21 consecutive MAC games and 13 straight home games. They also have 25 consecutive regular season victories. Their last regular season road loss was a 12-10 decision at Versailles in 2003.

Of course all the players care about is playing well enough to win on Friday night.

Team Statistical Leaders

Car Yds

82 383

5 85

Rushing Yards

Wenning, Keith

Rammel, Aaron

Wermert, Ross

Rammel, Aaron	37	217
Westerheide, Kurt	22	101
Wermert, Ross	14	79
Pohl, Jacob	10	69
•		
Receiving	Cat	Yds
Receiving Paynter, Colin	Cat 21	<u>Yds</u> 389
	21	
Paynter, Colin	21 27	389

Passing
Wenning, Keith
115-169-1502 yds 18 TD, 5 INT

Scoring	Pts
Rammel, Aaron	42
Rammel, Adam	30
Otten, Troy	28
Wermert, Ross	24
Wenning, Keith	20
Schoenherr, Kurt	19

Week 6 Scores:

Minster	0
Anna	62
New Bremen	17
Marion Local	14
St. Henry	0
Coldwater	17
St. John's	42
Parkway	7
Versailles	27
Fort Recovery	0
Kenton	38
Celina	0
Ben Logan	21
Graham	47

Week 7 Schedule:

Anna @ New Bremen Coldwater @ St. John's Fort Recovery @ St. Henry Marion Local @ Versailles Parkway @ Minster Defiance @ Kenton Ben Logan @ Graham

MAC Standings

Team	MAC	COA	ST						
Coldwater	5-0	7-0	7W						
St. John's	5-0	7-0	7W						
Anna	4-1	6-1	2W						
St. Henry	3-2	5-2	2L						
New Bremen	3-2	4-3	3W						
Versailles	2-3	4-3	2W						
Fort Recovery	2-3	3-4	2L						
Marion Local	1-4	3-4	4L						
Minster	0-5	1-6	5L						
Parkway	0-5	0-7	7L						
Non-League									
Kenton	6-1	6W							
Ben Logan	0-7	7L							

Region 20 - Top Ten

- 1 Coldwater
- 2 West Liberty-Salem
- 3 St Henry
- 4 North Union
- 5 Anna
- 6 Miami East
- 7 Bishop Ready
- 8 West Jefferson
- 9 Badin
- 10 Columbus Academy

For complete game stats, photos and video checkout CavFootball.com



Coldwater vs St. Henry

October 9, 2009 at Cavalier Stadium - Coldwater Final Statistics



Score by Quarters

	1	2	3	4	Final
Coldwater	3	7	7	0	17
St. Henry	0	0	0	0	0

Team Statistics

		<u>Coldwater</u>	St. Henry
	First Downs	12	6
	by Run	4	1
	by Pass	7	5
Offensive	by Penalty	1	0
	Rushes - Yards	32-103	20-1
	Passes Comp - Att - Yds - Int	11-20-168-1	10-26-91-1
	Total Offensive Plays - Yards	52-271	46-92
	Punt Returns - Avg - Long	2-9-19	2-7-15
Kicking Game	Kickoff Returns - Avg - Long	1-17-17	4-14-18
Nicking Gaine	Field Goals Made - Att - Long	1-1-21	0-0-0
	Punts - Average - Long	6-38-48	8-41-47
	Interceptioned By	1	1
Turnovers	Fumbles - Lost	1-1	2-0
	Penalties - Yards	7-53	3-30

<u>Team</u>	<u>Time</u>	<u>Qtr</u>	Scoring Play	Conversion	PL-Yds	Score
Coldwater	01:22	1	Troy Otten 21 yd field goal		8-38	3 - 0
Coldwater	09:46	2	Reese Klenke 14 yd pass from Keith Wenning	Troy Otten kick good	6-60	10 - 0
Coldwater	02:11	3	Keith Wenning 7 yd run	Troy Otten kick good	10-75	#N/A

Individual Statistics

	Coldwater				St. Henry								
Rushing	Att	Yds	TD	Lg	Avg		Rushing	Att	Yds	TD	Lg	Avg	
Keith Wenning	13	79	1	14	6.1		Neil Schwieterman	4	2	0	3	0.5	
Aaron Rammel	14	31	0	9	2.2		Brad Stahl	9	-7	0	14	-0.8	
Jacob Pohl	1	-1	0	-1	-1.0		Dylan Schwieterman	1	-3	0	-3	-3.0	
Kurt Westerheide	1	6	0	6	6.0		Zach Fishbaugh	4	4	0	3	1.0	
Ross Wermert	2	2	0	2	1.0		Kyle Stahl	1	1	0	1	1.0	
Team	1	-14	0	-14	-14.0		Jason Hess	1	4	0	4	4.0	
<u>Passing</u> Keith Wenning	<u>Att</u> 20	<u>Cmp</u> 11	<u>Int</u> 1	<u>Yds</u> 168	<u>TD</u> 1	<u>Lng</u> 49	<u>Passing</u> Brad Stahl Kyle Stahl	Att 24 2	Cmp 10 0	<u>Int</u> 1 0	<u>Yds</u> 91 0	TD 0 0	Lng 14 0
Receiving	<u>Cat</u>	<u>Yds</u>	<u>TD</u>	<u>Lng</u>	<u>Avg</u>		Receiving	<u>Cat</u>	<u>Yds</u>	<u>TD</u>	<u>Lng</u>	<u>Avg</u>	
Ross Wermert	1	1	0	1	1.0		Tyler Bruns	5	45	0	14	9.0	
Reese Klenke	4	49	1	18	12.3		Zach Fishbaugh	2	19	0	14	9.5	
Adam Rammel	3	25	0	19	8.3		Vic Fortkamp	2	24	0	13		
Aaron Rammel	1	49	0	49	49.0		Dylan Schwieterman	1	3	0	3	3.0	
Kurt Schoenherr Jacob Pohl	1	41 3	0	41 3	41.0								
33555 T 6111		J	J	Ū	0.0								
Punting Keith Wenning	<u>No</u> 6		<u>Avg</u> 37.8	<u>Lng</u> 48	<u>Blk</u> 0		Punting Vic Fortkamp	<u>No</u> 8	<u>Yds</u> 326	<u>Avg</u> 40.8	<u>Lng</u> 47	Blk 0	
Kickoffs	<u>No</u>		<u>Avg</u>	_	Blk		Kickoffs	<u>No</u>		Avg	_	Blk	
Keith Wenning Kurt Schoenherr	1	40 117	40 39	40 46	0		Jon Speck	1	48	48	48	0	
Punt Returns	<u>No</u>			Lng	U		Punt Returns	<u>No</u>	<u>Yds</u>	TD	Lng		
Ross Wermert	2	17	0	19			Neil Schwieterman	2	14	0	15		
Kick Returns Colin Paynter	<u>No</u> 1	<u>Yds</u> 17	TD 0	<u>Lng</u> 17			Kick Returns Dylan Schwieterman Neil Schwieterman	No 2 1	<u>Yds</u> 32 18	TD 0 0	<u>Lng</u> 17 18		
Interceptions Colin Paynter	<u>No</u>	Yds 0	<u>TD</u> 0	<u>Avg</u> 0.0			Jim Schwieterman Interceptions	1 No 1	6 <u>Yds</u> 30	0 TD	6 Avg 30.0		
Collin Paynter	1	U	U	0.0			Dylan Schwieterman	Т	30	U	JU.U		



By Chris Cron Coldwater Football Statistician

2009 Issue 8

October 19, 2009

Turnovers And A Gadget Play Costly To Cavaliers

The tables were turned on the Coldwater Cavaliers Friday night as costly turnovers and a gadget play sparked the Delphos St. John Blue Jays to a 27-20 victory.

On paper the final statistics would lead one to believe that Coldwater won the game. After all, the Cavs who have averaged 2.5 turnovers per game, always seem to negate the impact of those miscues. Not this week and not against the defending D6 state champs.

Delphos jump to a 6-0 first quarter lead on a 38 yard pass play but a Keith Wenning to Ross Wermert 15 yard pass early in the second gave Coldwater a 7-6 lead. On the ensuing kickoff Jordan Bergfeld returned the kick 69 yards into Coldwater territory and 2 minutes later Delphos scored again for a 14-7 lead.

Coldwater answered again late in the second as Wenning hooked up with Resse Klenke on a 6 yard toss to make the score 14-13 as Troy Otten missed the PAT. But Delphos was again quick to respond as less that a minute later they scored on a 41 yard pass play to make the score 20-13 at halftime.

In the second half Coldwater's defense shut down the powerful Delphos offense. After allowing 99 yards rushing it the first half, they stopped the Jays with only 59 yards.

Meanwhile the Cavalier offense posted the only score of the third quarter as Wenning rambled for 18 yards to tie the score at 20-20 heading into the final quarter.

For most of the final stanza It appeared as if this classic MAC battle would require more than four quarters to decide.

Coldwater had a chance to score late in the quarter as they drove to the Delphos 35 yard line where they faced a forth and five

After calling a timeout the Cavs went to a play that had worked all night. On seven previous attempts, Wenning had found Klenke over the middle just behind the line backers for 134 yards but this time a Delphos linebacker reached high and knocked the ball down to end the threat with 1:57 to play.

From there the Jays ran 8 plays to reach the Cavalier 28 with 19 seconds to play. After a timeout the Jays ran what appeared to be a sweep around the right side by Jordan Leininger, but he suddenly pulled up and tossed a pass to a wide open Tanner Calvelage for the winning touchdown.

The Cavaliers ran one more play but their attempted at a hook-and-lateral was snuffed out by the Jays along with dreams of a 7th MAC title in the last nine seasons.

The win gave Delphos sole possession of first place in the MAC with a 6-0 mark. Coldwater falls to a second place tie with Anna at 5-1

The loss also snapped a couple of pretty nice steaks for Coldwater who had won 21 straight MAC and 25 straight regular season games.

Coldwater and Anna will need help from either St. Henry or

Delphos if they hope to catch a piece of first place.

Next week Coldwater faces Minster (0-6, 1-7) at Cavalier Stadium in the final regular season game at home where they have won their last 13 matchups.

Coldwater holds at 42-12 all time record in the series, 26-10 in MAC play. Last season Coldwater won 48-0.

Minster has not defeated Coldwater since 1993 which leaves John Reed led teams undefeated versus the Wildcats.

With two weeks left in the regular season Coldwater is a near lock for postseason competition as they retain first place in Region 20. St. Henry and Anna are in third and fourth place.

Team Statistical Leaders

Rushing Yards

Wenning, Keith

Rammel, Aaron

Car Yds

100 486

Westerheide, Kurt Wermert, Ross Pohl, Jacob	23 14 13	104 75 70
Receiving	Cat	Yds
Paynter, Colin	24	427
Rammel, Adam	34	435
Schoenherr, Kurt	25	319
Klenke, Reese	24	303
Rammel, Aaron	7	127
Wermert, Ross	12	124

Passing
Wenning, Keith
140-206-1852 yds 20 TD, 7 INT

Scoring	Pts
Rammel, Aaron	42
Rammel, Adam	30
Otten, Troy	30
Wermert, Ross	30
Wenning, Keith	26
Schoenherr, Kurt	19
Painter, Westerheide & Klenke	18

Week 7 Scores:

Anna	41
New Bremen	7
Coldwater	20
St. John's	27
Fort Recovery	16
St. Henry	49
Marion Local	26
Versailles	28
Parkway	17
Minster	15
Defiance	21
Kenton	40
Ben Logan	45
Greenon	6

Week 8 Schedule:

Marion Local @ Fort Recovery Minster @ Coldwater New Bremen @ Parkway St. John's @ St. Henry Versailles @ Anna Kenton @ Wapakoneta Ben Logan @ Northwestern

MAC Standings

<u>Team</u>	MAG	COA	<u>ST</u>			
St. John's	6-0	8-0	W8			
Coldwater	5-1	7-1	1L			
Anna	5-1	7-1	3W			
St. Henry	4-2	6-2	1W			
Versailles	3-3	5-3	3W			
New Bremen	3-3	4-4	1L			
Fort Recovery	2-4	3-5	3L			
Parkway	2-4	2-6	2W			
Marion Local	1-5	3-5	5L			
Minster	0-6	1-7	6L			
Non-League						

Kenton	7-1	7VV
Ben Logan	1-7	1W

Region 20 - Top Ten

- 1 Coldwater
- 2 North Union
- 3 St Henry
- 4 Anna
- 5 West Liberty-Salem
- 6 Badin
- 7 Miami East
- 8 Bishop Ready
- 9 Columbus Academy
- 10 West Jefferson

For complete game stats, photos and video checkout



Coldwater vs Delphos St. John October 16, 2009 at Stadium Park - Delphos Final Statistics



Score by Quarters

	1	2	3	4	Final
Coldwater	0	13	7	0	20
Delphos St. John	6	14	0	7	27

Team Statistics

		<u>Coldwater</u>	Delphos St. John
	First Downs	20	12
	by Run	7	8
	by Pass	12	4
Offensive	by Penalty	1	0
	Rushes - Yards	24-104	35-158
	Passes Comp - Att - Yds - Int	25-37-350-2	8-15-153-0
	Total Offensive Plays - Yards	61-454	50-311
	Punt Returns - Avg - Long	2-0-0	1-15-15
Kicking Game	Kickoff Returns - Avg - Long	3-14-17	4-30-69
Nicking Game	Field Goals Made - Att - Long	0-0-0	0-0-0
	Punts - Average - Long	3-31-43	6-38-54
	Interceptioned By	0	2
Turnovers	Fumbles - Lost	2-1	0-0
	Penalties - Yards	3-23	6-25

<u>Team</u>	<u>Time</u>	<u>Qtr</u>	Scoring Play	Conversion	PL-Yds	Score
Delphos St. John	01:03	1	Tyler Bergfeld 38 yd pass from Wes Ulm	Josh Rode kick failed	1-38	0 - 6
Coldwater	10:43	2	Ross Wermert 15 yd pass from Keith Wenning	Troy Otten kick good	7-65	7 - 6
Delphos St. John	08:50	2	Wes Ulm 9 yd run	Pass Completed	3-21	7 - 14
Coldwater	02:40	2	Reese Klenke 6 yd pass from Keith Wenning	Troy Otten kick failed	5-66	13 - 14
Delphos St. John	01:35	2	Jordan Leininger 41 yd pass from Wes Ulm	Josh Rode kick failed	3-43	13 - 20
Coldwater	07:21	3	Keith Wenning 18 yd run	Troy Otten kick good	9-85	20 - 20
Delphos St. John	00:10	4	Tanner Calvelage 28 yd pass from Jordan Leininger	Josh Rode kick good	8-65	20 - 27

Individual Statistics

					inaiv	iduai (Statistics						
	Coldv								St. Jol				
Rushing	<u>Att</u>	<u>Yds</u>	<u>TD</u>	<u>Lg</u>	<u>Avg</u>		Rushing	<u>Att</u>	Yds	<u>TD</u>	<u>Lg</u>		
Jacob Pohl	3	1	0	3	0.3		Jordan Leininger	18	106	0	18	5.9	
Aaron Rammel	2	-3	0	-1	-1.5		Wes Ulm	15	42	1	14	2.8	
Keith Wenning	18	103	1	19	5.7		Mitchell MacLennan	2	10	0	6	5.0	
Kurt Westerheide	1	3	0	3	3.0								
Passing		<u>Cmp</u>		<u>Yds</u>		<u>Lng</u>	<u>Passing</u>		<u>Cmp</u>		<u>Yds</u>	<u>TD</u>	<u>Lng</u>
Keith Wenning	37	25	2	350	2	41	Wes Ulm	14	7	0	125	2	41
							Jordan Leininger	1	1	0	28	1	28
Receiving	<u>Cat</u>	<u>Yds</u>	<u>TD</u>	<u>Lng</u>	<u>Avg</u>		Receiving	<u>Cat</u>	<u>Yds</u>	<u>TD</u>		<u>Avg</u>	
Ross Wermert	4	52	1	22	13.0		A.J Klausing	1	25	0	25	25.0	
Adam Rammel	7	82	0	25	11.7		Jordan Leininger	3	44	1	41	14.7	
Reese Klenke	8	134	1	41	16.8		Tyler Bergfeld	1	38	1		38.0	
Aaron Rammel	2	42	0	37	21.0		Nate Webb	1	8	0	8	8.0	
Colin Paynter Kurt Westerheide	3 1	38 2	0	16 2	12.7 2.0		Jay Clark Tanner Calvelage	1 1	10 28	0 1	10	10.0 28.0	
ran Wooldmoid	·	-	Ü	_	2.0		raimor carvolage	·	20	·	20	20.0	
Punting Keith Wenning	<u>No</u> 3	<u>Yds</u> 93	Avg 31	<u>Lng</u> 43	<u>Blk</u> 0		Punting Alex Recker	<u>No</u> 6	<u>Yds</u> 228	<u>Avg</u> 38	<u>Lng</u> 54	Blk 0	
Kickoffs Keith Wenning	<u>No</u> 4	<u>Yds</u> 168	Avg 42	<u>Lng</u> 50	Blk 0		<u>Kickoffs</u> Nate Webb	<u>No</u> 5	<u>Yds</u> 205	<u>Avg</u> 41	Lng 53	Blk 0	
Punt Returns Adam Rammel	<u>No</u> 2	<u>Yds</u> 0	<u>TD</u> 0	<u>Lng</u> 0			Punt Returns Tyler Bergfeld	<u>No</u> 1	<u>Yds</u> 15	<u>TD</u> 0	<u>Lng</u> 15		
Kick Returns Ross Wermert	<u>No</u> 2	<u>Yds</u> 33	<u>TD</u> 0	<u>Lng</u> 17			<u>Kick Returns</u> Jordan Bergfeld	<u>No</u> 2	<u>Yds</u> 81		Lng 69		
Adam Rammel	1	9	0	9			Evan Burgie	2	40	0	38		
<u>Interceptions</u>	<u>No</u>	<u>Yds</u>	<u>TD</u>	<u>Avg</u>			Interceptions Evan Burgie	<u>No</u>	<u>Yds</u> 7	0	Avg 7.0		
Ross Wermert Adam Rammel	2 1	33	0	17 9			Jordan Bergfeld Evan Burgie Interceptions	2	81 40 Yds	0 0 TD	69 38 Avg		



By Chris Cron Coldwater Football Statistician

2009 Issue 9

October 25, 2009

Cavaliers Rebound to Defeat Minster 35-0

The offensive got off to a slow start but not so the Cavalier defense. For the second time in three games the defense posted a goose egg on the opponents side of the scoreboard and Coldwater rebounded from last weeks defeat by a score of 35-0.

The Minster Wildcats were the victims this time as they could only manage 60 yards in 61 plays.

Ten of Minster's first eleven possession were 'three and out'. The other possession ended with a Ross Wermert interception.

The majority of Minster's yards came on their last possession of the game which consumed the final seven and a half minutes and covered over fifty yards. That drive ended on the Coldwater three yard line as time expired.

It should be noted that the Wildcats started a freshman at quarterback and many of the young men who started the season were no longer on the team having violated team rules a few weeks ago during Minster's Homecoming festivities. (their teammates deserved better)

The Coldwater offense appeared to have taken a less than enthusiastic approach to playing an outmanned opponent as they were unable to move the ball very well in the first quarter. So poor was their performance that halfway through the quarter Coach Reed pulled the first-team offense and sent in the JVs.

That move ignited the Cavaliers as they erupted for five touchdowns in the next 12 minutes. Jacob Pohl got it started with a 9 yard run as time expired in the

first quarter. Three minutes later, Keith Wenning hooked up with Adam Rammel for a 4 yard score. 89 seconds later, following Wermert's interception, Wenning tossed a 25 yarder to Reese Klenke to make the score 21-0.

Coldwater closed out the second quarter with Wenning running 18 yards for a score and hitting Rammel for another pass; 17 yards, to close out the scoring for the evening. The second half saw the JVs get some playing time under the lights.

Young Drew Klosterman led the rushing attack with 34 yard on 17 carries. Wenning totaled 30 yards, Brady Otten had 21 and Kurt Westerheide netted 20 yards.

Wenning finished the evening with 3 touchdown passes while completing 19 of his 29 passes for 225 yards.

The victory was the 16th straight for Coldwater over Minster and they have outscored the Cats 143-0 the past three seasons. It could well be a few years before these teams meet again as the MAC will re-align their schedules next season and at present Coldwater would drop Minster and pickup Ft. Recovery.

Next week Coldwater will close out the regular season with a visit to New Bremen to play the 5-4 Cardinals. The Cavaliers have clinched a spot in the Division 5 playoffs and will have to guard against looking ahead. The Cardinals have played some good football this season. Coldwater has won the last 11 meeting and 16 of the last 17. Last season Coldwater won 38-0.

Bits and Pieces

Congratulations to Keith Wenning as he has made a verbal commitment to attend Ball State University next year.

We don't often write about Coach Reed in this column, preferring to keep the focus on the team and outstanding individual performers. But...

Since arriving in 1995 the Cavaliers led by Coach Reed are...

- 163-20 (84% winning pct)
- 101-14 in the MAC (88%)
- 15 consecutive wining seasons (1995-2009)
- 31-11 playoff record
- 13 straight years in playoffs and 14 of 15 years overall

Including his years at Parkway, Coach Reed is 205-37-I making him the leading coach in MAC history.

Team Statistical Leaders

Rushing Yards

Wenning, Keith

Rammel, Aaron

Car Yds

102 516

40 216

Westerheide, Kurt	26	124	
Pohl, Jacob	14	79	
Wermert, Ross	14	75	
Receiving	Cat	Yds	
Rammel, Adam	43	546	
Paynter, Colin	26	453	
Klenke, Reese	29	368	
Schoenherr, Kurt	25	319	
Wermert, Ross	13	143	
Rammel, Aaron	7	127	

Passing
Wenning, Keith
159-235-2077 yds 23 TD, 8 INT

Scoring	Pts
Rammel, Aaron	42
Rammel, Adam	42
Otten, Troy	35
Wenning, Keith	32
Wermert, Ross	30
Klenke, Reese	24

Week 9 Scores: Marion Local Fort Recovery	34 20
Minster	0
Coldwater	35
New Bremen	14
Parkway	13
St. John's	28
St. Henry	6
Versailles	6
Anna	47
Kenton	34
Wapakoneta	14
Ben Logan	14
Northwestern	18

Week 10 Schedule:

Anna @ Marion Local Coldwater @ New Bremen Fort Recovery @ St. John Parkway @ Versailles St. Henry @ Minster St. Marys @ Kenton

MAC Standings

Standings	LW	LL	ow	OL	S
St. John's	7	0	9	0	9W
Coldwater	6	1	8	1	1W
Anna	6	1	8	1	4W
St. Henry	4	3	6	3	1L
New Bremen	4	3	5	4	1W
Versailles	3	4	5	4	1L
Marion Local	2	5	4	5	1W
Fort Recovery	2	5	3	6	11
Parkway	2	5	2	7	1L
Minster	0	7	1	8	7L
Non-League			w	L	s
Kenton			8	1	8W

Region 20 - Top Ten

- 1 Coldwater
- 2 West Liberty-Salem
- 3 North Union
- 4 Anna

Ben Logan

- 5 Bishop Ready
- 6 St Henry
- 7 West Jefferson
- 8 Columbus Academy
- 9 Miami East
- 10 Badin

For complete game stats, photos and video checkout



Coldwater vs Minster

October 23, 2009 at Memorial Stadium - Minster Final Statistics



Score by Quarters

	1	2	3	4	Final
Coldwater	7	28	0	0	35
Minster	0	0	0	0	0

Team Statistics

		<u>Coldwater</u>	<u>Minster</u>
	First Downs	17	8
	by Run	6	5
	by Pass	11	1
Offensive	by Penalty	0	2
	Rushes - Yards	20-122	39-39
	Passes Comp - Att - Yds - Int	19-31-225-1	3-22-21-1
	Total Offensive Plays - Yards	51-347	61-60
	Punt Returns - Avg - Long	6-16-44	3-8-12
Kicking Game	Kickoff Returns - Avg - Long	0-0-0	6-11-19
Nicking Game	Field Goals Made - Att - Long	0-0-0	0-0-0
	Punts - Average - Long	3-31-37	10-28-36
	Interceptioned By	1	1
Turnovers	Fumbles - Lost	1-1	1-0
	Penalties - Yards	13-84	5-29

<u>Team</u>	<u>Time</u>	Qtr	Scoring Play	Conversion	PL-Yds	Score
Coldwater	00:00	1	Jacob Pohl 9 yd run	Troy Otten kick good	6-39	7 - 0
Coldwater	08:29	2	Adam Rammel 4 yd pass from Keith Wenning	Troy Otten kick good	3-9	14 - 0
Coldwater	07:00	2	Reese Klenke 25 yd pass from Keith Wenning	Troy Otten kick good	3-36	21 - 0
Coldwater	02:57	2	Keith Wenning 18 yd run	Troy Otten kick good	6-75	28 - 0
Coldwater	01:17	2	Adam Rammel 17 vd pass from Keith Wenning	Troy Otten kick good	4-55	35 - 0

Ind	liv	idi	ıəl	Stat	istics
- 1110	IIV	топ	171	ыы	18116:8

	Coldw	ater						Mins	ter				
Rushing	<u>Att</u>	Yds	TD	<u>Lg</u>	Avg		Rushing	Att	Yds	<u>TD</u>	<u>Lg</u>	Avg	
Kurt Westerheide	3	20	0	18	6.7		Ross Wuebker	17	45	0	7	2.6	
Drew Klosterman	7	34	0	15	4.9		Lou Fullenkamp	11	18	0	7	1.6	
Jacob Pohl	1	9	1	9	9.0		Adam Niemeyer	7	-43	0	7	-6.1	
Aaron Rammel	1	2	0	2	2.0		Daniel Gusching	2	8	0	4	4.0	
Keith Wenning	2	30	1	18	15.0		Troy Kauffman	2	11	0	6	5.5	
Ethan Bettinger	3	3	0	5	1.0								
Brady Otten	2	21	0	17	10.5								
Austin Bruns	1	3	0	3	3.0								
Passing Keith Wenning Ethan Bettinger	<u>Att</u> 29 2	Cmp 19 0	<u>Int</u> 1 0	<u>Yds</u> 225 0	<u>TD</u> 3 0	<u>Lng</u> 28 0	<u>Passing</u> Adam Niemeyer	<u>Att</u> 22	<u>Cmp</u> 3	<u>Int</u> 1	<u>Yds</u> 21	<u>TD</u> 0	<u>Lng</u> 14
Receiving Adam Rammel Reese Klenke	<u>Cat</u> 9 5	<u>Yds</u> 111 65	<u>TD</u> 2	Lng 28 25	Avg 12.3 13.0		Receiving Devon Poeppelman Daniel Gusching	<u>Cat</u> 2	<u>Yds</u> 7 14	<u>TD</u> 0 0	<u>Lng</u> 4 14	Avg 3.5 14.0	
Ross Wermert	1	19	0	19	19.0								
Jacob Pohl	1	3	0	3	3.0								
Colin Paynter	2	26	0	22	13.0								
Kurt Westerheide	1	1	0	1	1.0								
<u>Punting</u> Keith Wenning Zach Dickman	No 2 1	<u>Yds</u> 61 32	Avg 30.5 32	Lng 37 32	Blk 0 0		<u>Punting</u> Devon Poeppelman	<u>No</u> 10	<u>Yds</u> 283	<u>Avg</u> 28.3	Lng 36	Blk 0	
Vielette	Na	Vda	A	lna	Blk		Kickoffs	Na	Vda	A.,	lna	Blk	
<u>Kickoffs</u> Keith Wenning Kyle Bergman	No 6 1		<u>Avg</u> 41.5 43	50 43	0 0		KICKOIIS	<u>No</u>	<u>rus</u>	<u>Avg</u>	LIIG	<u>DIK</u>	
Punt Returns Ross Wermert Adam Rammel	No 5 1	<u>Yds</u> 92 1	<u>TD</u> 0 0	<u>Lng</u> 44 1			<u>Punt Returns</u> Devon Poeppelman	<u>No</u> 3	<u>Yds</u> 23	<u>TD</u> 0	<u>Lng</u> 12		
<u>Kick Returns</u>	<u>No</u>	<u>Yds</u>	<u>TD</u>	Lng			<u>Kick Returns</u> Devon Poeppelman Ryan Hoying	No 5 1	<u>Yds</u> 63 3	TD 0 0	Lng 19 3		
Interceptions Ross Wermert	<u>No</u> 1	<u>Yds</u> 19	<u>TD</u> 0	<u>Avg</u> 19.0			<u>Interceptions</u> Lou Fullenkamp	<u>No</u> 1	<u>Yds</u> 7	<u>TD</u> 0	<u>Avg</u> 7.0		



By Chris Cron Coldwater Football Statistician

> 2009 Issue 10 November 1, 2009

Cavaliers Have No Trouble with New Bremen

The Coldwater Cavaliers got off to a fast start despite a light rain driven by 20-30 mph winds as they defeated the New Bremen Cardinals 47-6 in the final game of the regular season.

The victory leaves Coldwater with a 7-1 MAC record and coupled with Anna's loss to Marion Local gave the Cavs sole possession of second place as Delphos won the MAC title. Coldwater finished the regular season at 9-1.

Coldwater was led again by senior quarterback Keith Wenning who rushed for 46 yards on 6 carries and threw the football 13 times, completing 9 for 123 yards and two touchdowns.

Kurt Westerheide stated the scoring in the first quarter snagging a 7 yard pass from Wenning. On the ensuing kickoff, New Bremen had trouble handing the slippery pigskin and it squirted into the end zone where Reese Klenke recovered it for Coldwater's second touchdown in 10 seconds of play.

Jacob Pohl scored on a 20 yard scamper to close out the first quarter with Coldwater leading 20-

In the second Aaron Rammel scored on a 1 yard run and later Brady Otten intercepted a pass and ran it back 38 yards for another score and things were quickly getting out of hand for the Cardinals.

Coldwater closed out the second quarter with two more scores as Wenning found Adam Rammel for a 39 yard score and brother Aaron scored on a 13 yard run to set the halftime score at 47-0.

In the second half, Coldwater played their second team and the defensive unit did a good job of holding New Bremen in check. But with 1:37 remaining in the third quarter, the Cardinal's best player, Spencer Rohr broke loose around the right end and 78 yards later blew up the Cavalier bid for a second shut-out in as many weeks. Rohr lead all rushers carrying the ball 27 times for 140 yards. Rohr established himself as New Bremen's all time rushing leader.

It was another solid win for the Cavaliers and now they can turn their attention to the playoffs.

Individual Statistics

Rushing Yards	Car	Yds
Wenning, Keith	108	562
Rammel, Aaron	47	251
Westerheide, Kurt	28	137
Pohl, Jacob	16	101
Klosterman, Drew	24	86
Wermert, Ross	14	75
Bettinger, Ethan	15	42
Otten, Brady	7	31
Muhlenkamp, Troy	2	21
Schmackers, Eric	3	8
Gillis, Dustin	4	5
Bruns, Austin	- 1	3

Receiving	Cat	Yds
Rammel, Adam	45	590
Paynter, Colin	27	459
Klenke, Reese	34	434
Schoenherr, Kurt	25	319
Wermert, Ross	13	143
Rammel, Aaron	7	127
Feltz, Andrew	4	61
Westerheide, Kurt	9	52
Pohl, Jacob	5	26
Welsch, Craig	2	- 11

Passing
Wenning, Keith
168-248-2200 yds 25 TD, 8 INT
Bettinger, Ethan
2-9-22 yds, 0 TD, 11NT

Scoring	Pts
Rammel, Aaron	54
Rammel, Adam	48
Otten, Troy	40
Wenning, Keith	32
Klenke, Reese	30
Wermert, Ross	30
Westerheide, Kurt	24
Schoenherr, Kurt	19
Paynter, Colin	18
Pohl, Jacob	12
Feltz, Andrew	6
Klosterman, Drew	6
Otten, Brady	6
Westerheide, Kurt	6

Did You Know Coldwater...

Is 12-2 in Week II action.

Is 33-11 in Playoff games.

Has 15 consecutive winning seasons.

Has 14 straight home wins.

Has not lost a home playoff game.

Has never finished worse than third in the MAC under Coach Reed.

Week 10 Scores:

Anna	21
Marion Local	28
Coldwater	47
New Bremen	6
Fort Recovery	0
St. John's	62
Parkway	8
Versailles	48
St. Henry	42
Minster	7
St. Marys	6
Kenton	24
Indian Lake	14
Ben Logan	28

Final MAC Standings

Standings	LW	LL	ow	OL	S
St. John's	8	0	10	0	10W
Coldwater	7	1	9	1	2W
Anna	6	2	8	2	1L
St. Henry	5	3	7	3	1W
Versailles	4	4	6	4	1W
New Bremen	4	4	5	5	1L
Marion Local	3	5	5	5	2W
Fort Recovery	2	6	3	7	5L
Parkway	2	6	2	8	2L
Minster	0	8	1	9	8L

Delphos Wins the MAC

Congratulations to Delphos St. John on winning the MAC title this season. It is the seventh title for the Blue Jays since joining the MAC in 1982 and first since 2000.

With Marion Local's upset of Anna Coldwater gains sole possession of second place. To some that may sound bad but consider that since 1995 Coldwater has finished first or second every year except when they were third in 2000

Also, kudos to Kenton as they win the WBL title (and thanks for those computer points!).

Speaking of computer points it was good to see Ben Logan win their final game of the season. It was tough for them this season as they struggled to a 2-8 record.

Coldwater To Host Playoff Game

The Coldwater Cavaliers finished the 2009 as second place finishers in Region 20 of the Division 5 computer rankings. This earns them the right to host a first round playoff game against the number 7 team, the Rams of Hamilton Badin.

These teams have met once before in week 13 of the 2001 playoffs, a game Coldwater won 23-3. the playoffs. This is Badin's 17th playoff appearance

Badin is a member of the Greater Catholic League and their opponents are mostly D3 and D4 schools, although they did have one DI and a pair of D2 oppo-

This season marks the Cavaliers 13th consecutive playoff appearance and 15th overall. Coldwater owns four regional championships and two state runner up trophies. In 2005 and 2007 the Cavaliers won the D4 state title.

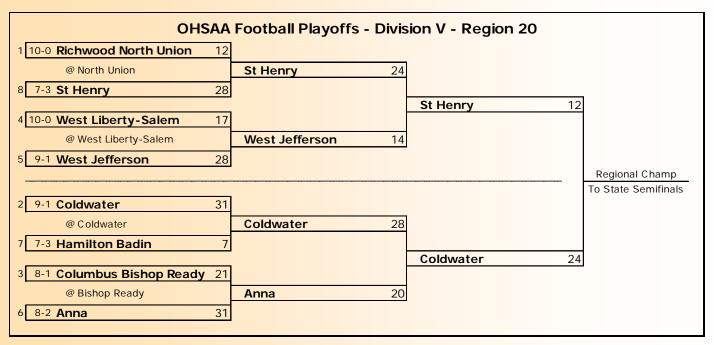
The MAC is sending five teams into the playoffs this year. Anna, Delphos, St. Henry and Marion Local join Coldwater in this years quest for state title glory.

For complete game stats, photos and video checkout



By Chris Cron Coldwater Football Statistician

> 2009 Issue 10 November 1, 2009



Above is the playoff bracket for the Region 20 Playoffs. The scores are predictions from the CalPreps website which has an 80% score in predicting Ohio football results this season. That said, these predictions mean nothing and are presented merely for entertainment purposes.

Hamilton Badin 2009 Results

Loc	Opponent		Score	Opp Div	Opp Rec
Н	Woodward	W	30-8	1	2-8
А	Taft	W	17-14	4	6-4
Н	Ross	W	14-7	2	6-4
Н	Archbishop Alter	L	7-27	4	10-0
А	Chaminade-Julienne	L	0-10	3	8-2
А	Purcell Marian	W	49-20	4	1-9
Н	Roger Bacon	W	33-6	3	2-8
Н	Bishop Fenwick	W	21-20	4	5-5
А	Carroll	L	24-27	2	6-4
А	Archbishop McNicholas	W	20-0	3	5-5

Statistical Comparison

	Coldwater	Badin
First Downs	157	111
Rushing	63	55
Passing	89	53
Penalty	5	3
Rushing Yards	1259	932
Attempts	277	309
Average	4.5	3.0
Passing Yards	2222	1415
Completions	170	101
Attempts	258	162
Average per Att	8.6	8.7
Average per Comp	13.1	14.0
Total Offensive Yards	3481	2347
Total Plays	535	471
Average per Play	6.5	5.0
Total Turnovers	18	12
Interceptions	9	12
Fumbles	13	n/a
Lost	9	n/a
Penalties	50	59
Yards	439	570



Coldwater vs New Bremen

October 30, 2009 at Cardinal Stadium - New Bremen Final Statistics



Score by Quarters

	1	2	3	4	Final
Coldwater	20	27	0	0	47
New Bremen	0	0	6	0	6

Team Statistics

		<u>Coldwater</u>	New Bremen
	First Downs	12	9
	by Run	7	5
	by Pass	5	3
Offensive	by Penalty	0	1
	Rushes - Yards	31-151	36-139
	Passes Comp - Att - Yds - Int	9-14-123-0	6-13-73-1
	Total Offensive Plays - Yards	45-274	49-212
	Punt Returns - Avg - Long	6-11-26	11-0
Kicking Game	Kickoff Returns - Avg - Long	1-0-0	8-14-22
Ricking Gaine	Field Goals Made - Att - Long	0-0-0	0-0-0
	Punts - Average - Long	4-36-39	6-33-41
	Interceptioned By	1	0
Turnovers	Fumbles - Lost	0-0	1-1
	Penalties - Yards	4-38	3-15

<u>Team</u>	<u>Time</u>	<u>Qtr</u>	Scoring Play	Conversion	PL-Yds	Score
Coldwater	07:11	1	Kurt Westerheide 7 yd pass from Keith Wenning	Troy Otten kick good	8-55	7 - 0
Coldwater	07:01	1	Reese Klenke fumble recovery in endzone	Troy Otten kick good	1-0	14 - 0
Coldwater	03:38	1	Jacob Pohl 20 yd run	Troy Otten kick failed	5-37	20 - 0
Coldwater	09:46	2	Aaron Rammel 1 yd run	Pass failed	9-53	26 - 0
Coldwater	08:29	2	Brady Otten 38 yd interception	Troy Otten kick good	1-38	33 - 0
Coldwater	06:26	2	Adam Rammel 39 yd pass from Keith Wenning	Troy Otten kick good	3-53	40 - 0
Coldwater	01:23	2	Aaron Rammel 13 yd run	Troy Otten kick good	5-41	47 - 0
New Bremen	01:37	3	Spencer Rohr 78 yd run	Clay Heitkamp kick blocked	1-78	47 - 6

Indiv	vidua	I Stat	ietice

Coldw	ater/						New Br	emen				
Att	Yds	TD	Lg	Avg		Rushing	Att	Yds	TD	Lg	Avg	
6	46	0	18	7.7		Spencer Rohr	27	140	1	78	5.2	
2	22	1	20	11.0		Alex Frideger	2	6	0	6	3.0	
7	35	2	13	5.0		Caleb Williams	4	-15	0	0	-3.8	
2	13	0	11	6.5		Calib Cox	2	8	0	5	4.0	
1	8	0	8	8.0		Nathan Skinner	1	0	0	0	0.0	
7	14	0	7	2.0								
6	13	0	4	2.2								
<u>Att</u> 13 1	Cmp 9 0	<u>Int</u> 0 0	<u>Yds</u> 123 0	<u>TD</u> 2 0	<u>Lng</u> 39 0	Passing Caleb Williams	<u>Att</u> 13	<u>Стр</u> 6	<u>Int</u> 1	<u>Yds</u> 73	TD 0	<u>Lng</u> 23
<u>Cat</u>	Yds	<u>TD</u>	<u>Lng</u>	Avg		Receiving	<u>Cat</u>	<u>Yds</u>	<u>TD</u>			
						_						
		_				•			_			
•	-								_			
1	6	U	6	6.0								
						·						
<u>No</u> 4	<u>Yds</u> 144	<u>Avg</u> 36	<u>Lng</u> 39	<u>Blk</u> 0		Punting Neven Frazee	<u>No</u> 6	<u>Yds</u> 198	<u>Avg</u> 33	<u>Lng</u> 41	<u>Blk</u> 0	
<u>No</u>				<u>Blk</u>		<u>Kickoffs</u>	<u>No</u>					
8	429	53.6	57	0		Clay Heitkamp	2	49	24.5	25	0	
<u>No</u> 3	<u>Yds</u> 18	<u>TD</u> 0				<u>Punt Returns</u> Alex Frideger	<u>No</u> 1	<u>Yds</u> -1	<u>TD</u> 0	<u>Lng</u> -1		
2	30	0	26			· ·						
1	16	0	16									
<u>No</u>	Yds		<u>Lng</u>			Kick Returns	<u>No</u>	Yds				
1	0	0	0			_						
						Jordan Gilberg	1	22	0	22		
<u>No</u> 1	<u>Yds</u> 38	<u>TD</u>	<u>Avg</u> 38.0			Interceptions	<u>No</u>	<u>Yds</u>	<u>TD</u>	<u>Avg</u>		
	Att 6 2 7 2 1 7 6 6	6 46 2 22 7 35 2 13 1 8 7 14 6 13 Att Cmp 13 9 1 0 Cat Yds 2 44 5 66 1 7 1 6 No Yds 8 429 No Yds 3 18 2 30 1 16 No Yds 1 0 No Yds 1 0	Att Yds TD 6 46 0 2 22 1 7 35 2 2 13 0 1 8 0 7 14 0 6 13 0 Att Cmp Int 13 9 0 1 0 0 2 44 1 5 66 0 1 7 1 1 6 0 1 7 1 4 144 36 No Yds Avq 4 429 53.6 No Yds TD 3 18 0 2 30 0 1 16 0 No Yds TD No Yds TD 0 0 0	Att Yds TD Lg 6 46 0 18 2 22 1 20 7 35 2 13 2 13 0 11 1 8 0 8 7 14 0 7 6 13 0 4 Att Cmp Int Yds 13 9 0 123 1 0 0 0 6 0 16 1 1 7 1 7 1 6 0 6 No Yds Avg Lng A 144 36 39 No 14 2 30 53.6 57 No 144 2 30 0 26 1 16 0 16 No 17 No 17 No 17 No 18 No 19 No 10 No 10	Att Yds TD Lg Avg 6 46 0 18 7.7 2 22 1 20 11.0 7 35 2 13 5.0 2 13 0 11 6.5 1 8 0 8 8.0 7 14 0 7 2.0 6 13 0 4 2.2 Att Cmp Int Yds TD 13 9 0 123 2 1 0 0 0 0 6 13 22.0 0 0 5 66 0 16 13.2 1 7 1 7 7.0 1 6 0 6 6.0 1 7 1 7 7.0 1 6 0 6 6.0 1 7 <td>Att Yds TD Lg Avg 6 46 0 18 7.7 2 22 1 20 11.0 7 35 2 13 5.0 2 13 0 11 6.5 1 8 0 8 8.0 7 14 0 7 2.0 6 13 0 4 2.2 Att Cmp Int Yds TD Lng 13 9 0 123 2 39 1 0 0 0 0 0 2 44 1 39 22.0 5 66 0 16 13.2 1 7 1 7 7.0 1 6 6.0 1 7 1 7 7.0 1 6 6.0 1 7 4 1 3</td> <td>Att Yds TD Lg Avg Rushing Spencer Rohr 2 22 1 20 11.0 Alex Frideger 7 35 2 13 5.0 Caleb Williams 2 13 0 11 6.5 Calib Cox 1 8 0 8 8.0 Nathan Skinner 7 14 0 7 2.0 Authan Skinner 6 13 0 4 2.2 Authan Skinner Att Cmp Int Yds TD Lng Authan Skinner 1 0 0 0 0 0 0 0 2 44 1 39 22.0 Alex Frideger Ben Chaney 1 7 1 7 7.0 Calib Cox Troy Williams 1 7 1 7 7.0 Calib Cox Troy Williams No Yds Avg Lng <td< td=""><td>Att Yds TD Lg Avg Rushing Att 6 46 0 18 7.7 Spencer Rohr 27 2 22 1 20 11.0 Alex Frideger 2 7 35 2 13 5.0 Caleb Williams 4 2 13 0 11 6.5 Calib Cox 2 1 8 0 8 8.0 Nathan Skinner 1 7 14 0 7 2.0 Alex Frideger 2 6 13 0 4 2.2 2 39 Caleb Williams 13 1 0 0 0 0 0 0 0 13 2 44 1 39 22.0 Alex Frideger 2 2 6 66 0 16 13.2 Ben Chaney 1 1 7 7.0 Calib Cox 2 1 1</td><td>Att Yds TD Lg Avg 6 46 0 18 7.7 Spencer Rohr 27 140 2 22 1 20 11.0 Alex Frideger 2 6 7 35 2 13 5.0 Caleb Williams 4 -15 2 13 0 11 6.5 Calib Cox 2 8 1 8 0 8 8.0 Nathan Skinner 1 0 7 14 0 7 2.0 Alex Frideger 2 8 13 9 0 123 2 39 Caleb Williams 13 6 2 44 1 39 22.0 Alex Frideger 2 4 2 8 5 66 0 16 13.2 Ben Chaney 1 23 1 7 1 7 7.0 Calib Cox 2 18 <td> Att Yds TD Lq Avg Spencer Rohr 27 140 TD </td><td>Att Yds TD Lq Avg Rushing Att Yds TD Lq 6 46 0 18 7.7 Spencer Rohr 27 140 1 78 2 22 1 20 11.0 Alex Frideger 2 6 0 6 0 6 0 6 0 6 0 6 0 6 0 6 0 6 0 6 0 6 0 6 0 0 0 0 0 0 0 0 0 0 0 0 0 0 0 0 0 0 0 0 0 0 0 0 0 0 0 0 0 0 0 0 0 0 0 0 0 0 0 0 0 0 0 0 0 0 0 0 0 0 0 0</td><td> Att Yds TD Lg Avg Spencer Rohr 27 140 1 78 5.2 </td></td></td<></td>	Att Yds TD Lg Avg 6 46 0 18 7.7 2 22 1 20 11.0 7 35 2 13 5.0 2 13 0 11 6.5 1 8 0 8 8.0 7 14 0 7 2.0 6 13 0 4 2.2 Att Cmp Int Yds TD Lng 13 9 0 123 2 39 1 0 0 0 0 0 2 44 1 39 22.0 5 66 0 16 13.2 1 7 1 7 7.0 1 6 6.0 1 7 1 7 7.0 1 6 6.0 1 7 4 1 3	Att Yds TD Lg Avg Rushing Spencer Rohr 2 22 1 20 11.0 Alex Frideger 7 35 2 13 5.0 Caleb Williams 2 13 0 11 6.5 Calib Cox 1 8 0 8 8.0 Nathan Skinner 7 14 0 7 2.0 Authan Skinner 6 13 0 4 2.2 Authan Skinner Att Cmp Int Yds TD Lng Authan Skinner 1 0 0 0 0 0 0 0 2 44 1 39 22.0 Alex Frideger Ben Chaney 1 7 1 7 7.0 Calib Cox Troy Williams 1 7 1 7 7.0 Calib Cox Troy Williams No Yds Avg Lng <td< td=""><td>Att Yds TD Lg Avg Rushing Att 6 46 0 18 7.7 Spencer Rohr 27 2 22 1 20 11.0 Alex Frideger 2 7 35 2 13 5.0 Caleb Williams 4 2 13 0 11 6.5 Calib Cox 2 1 8 0 8 8.0 Nathan Skinner 1 7 14 0 7 2.0 Alex Frideger 2 6 13 0 4 2.2 2 39 Caleb Williams 13 1 0 0 0 0 0 0 0 13 2 44 1 39 22.0 Alex Frideger 2 2 6 66 0 16 13.2 Ben Chaney 1 1 7 7.0 Calib Cox 2 1 1</td><td>Att Yds TD Lg Avg 6 46 0 18 7.7 Spencer Rohr 27 140 2 22 1 20 11.0 Alex Frideger 2 6 7 35 2 13 5.0 Caleb Williams 4 -15 2 13 0 11 6.5 Calib Cox 2 8 1 8 0 8 8.0 Nathan Skinner 1 0 7 14 0 7 2.0 Alex Frideger 2 8 13 9 0 123 2 39 Caleb Williams 13 6 2 44 1 39 22.0 Alex Frideger 2 4 2 8 5 66 0 16 13.2 Ben Chaney 1 23 1 7 1 7 7.0 Calib Cox 2 18 <td> Att Yds TD Lq Avg Spencer Rohr 27 140 TD </td><td>Att Yds TD Lq Avg Rushing Att Yds TD Lq 6 46 0 18 7.7 Spencer Rohr 27 140 1 78 2 22 1 20 11.0 Alex Frideger 2 6 0 6 0 6 0 6 0 6 0 6 0 6 0 6 0 6 0 6 0 6 0 6 0 0 0 0 0 0 0 0 0 0 0 0 0 0 0 0 0 0 0 0 0 0 0 0 0 0 0 0 0 0 0 0 0 0 0 0 0 0 0 0 0 0 0 0 0 0 0 0 0 0 0 0</td><td> Att Yds TD Lg Avg Spencer Rohr 27 140 1 78 5.2 </td></td></td<>	Att Yds TD Lg Avg Rushing Att 6 46 0 18 7.7 Spencer Rohr 27 2 22 1 20 11.0 Alex Frideger 2 7 35 2 13 5.0 Caleb Williams 4 2 13 0 11 6.5 Calib Cox 2 1 8 0 8 8.0 Nathan Skinner 1 7 14 0 7 2.0 Alex Frideger 2 6 13 0 4 2.2 2 39 Caleb Williams 13 1 0 0 0 0 0 0 0 13 2 44 1 39 22.0 Alex Frideger 2 2 6 66 0 16 13.2 Ben Chaney 1 1 7 7.0 Calib Cox 2 1 1	Att Yds TD Lg Avg 6 46 0 18 7.7 Spencer Rohr 27 140 2 22 1 20 11.0 Alex Frideger 2 6 7 35 2 13 5.0 Caleb Williams 4 -15 2 13 0 11 6.5 Calib Cox 2 8 1 8 0 8 8.0 Nathan Skinner 1 0 7 14 0 7 2.0 Alex Frideger 2 8 13 9 0 123 2 39 Caleb Williams 13 6 2 44 1 39 22.0 Alex Frideger 2 4 2 8 5 66 0 16 13.2 Ben Chaney 1 23 1 7 1 7 7.0 Calib Cox 2 18 <td> Att Yds TD Lq Avg Spencer Rohr 27 140 TD </td> <td>Att Yds TD Lq Avg Rushing Att Yds TD Lq 6 46 0 18 7.7 Spencer Rohr 27 140 1 78 2 22 1 20 11.0 Alex Frideger 2 6 0 6 0 6 0 6 0 6 0 6 0 6 0 6 0 6 0 6 0 6 0 6 0 0 0 0 0 0 0 0 0 0 0 0 0 0 0 0 0 0 0 0 0 0 0 0 0 0 0 0 0 0 0 0 0 0 0 0 0 0 0 0 0 0 0 0 0 0 0 0 0 0 0 0</td> <td> Att Yds TD Lg Avg Spencer Rohr 27 140 1 78 5.2 </td>	Att Yds TD Lq Avg Spencer Rohr 27 140 TD	Att Yds TD Lq Avg Rushing Att Yds TD Lq 6 46 0 18 7.7 Spencer Rohr 27 140 1 78 2 22 1 20 11.0 Alex Frideger 2 6 0 6 0 6 0 6 0 6 0 6 0 6 0 6 0 6 0 6 0 6 0 6 0 0 0 0 0 0 0 0 0 0 0 0 0 0 0 0 0 0 0 0 0 0 0 0 0 0 0 0 0 0 0 0 0 0 0 0 0 0 0 0 0 0 0 0 0 0 0 0 0 0 0 0	Att Yds TD Lg Avg Spencer Rohr 27 140 1 78 5.2



By Chris Cron Coldwater Football Statistician

> 2009 Issue 11 November 9, 2009

Cavaliers Defeat Outmanned Hamilton Badin

The Coldwater Cavaliers began their 2009 playoff quest as they dominated the Rams of Hamilton Badin 41-0 at Cavalier Stadium.

The victory moves Coldwater to 10-1 on the season and sets up a rematch with MAC foe Anna who came from behind to defeat Bishop Ready 20-17. This is the tenth straight season that Coldwater has had at least 10 victories.

The victories by Coldwater and Anna were part of a clean sweep by the five MAC teams involved in this seasons playoffs as St. Henry, St. John and Marion Local also won their matchups.

Hamilton Badin came to Coldwater small in numbers (there were 42 names on their roster though only about 30 appeared on the sidelines) but with some nice sized and athletic players. It was obvious from the get-to that Coldwater had the better football team though. The Cavalier offense get most of the headlines but it was the defense that shown in this game. The D allowed a total of 74 yards, negative 11 rushing and 85 passing yards, picked off two passes and forced seven punts.

Badin quarterback Patrick Coyne was hounded all night by the Coldwater front four. He was sacked five times and rushed for negative 48 yards. The Rams ran a total of 47 plays for 74 yards - or 1.6 yards per play.

Meanwhile the Coldwater offense lead by Ball State bound Keith Wenning was firing on all cylinders. 7 runners combined for 190 yards and passes were caught by nine receivers for 315 yards for a total of 505 yards of total offense. It was the most productive yardage night of the season.

Wenning led all rushers with 82 including a 58 yard draw play where the Badin safety was completing missing from his position. Ross Wermert added 47 yards and Aaron Rammel added 33 more.

Wenning was also 20 of 27 passing for 285 yards and 5 touchdowns. Seven receivers totaled at least 10 yards with Reese Klenke netting 63 yards along with Adam Rammel 53 and Ross Wermert 35 yards.

Kurt Schoenherr led all receivers with 114 yards on just 4 catches. It was Kurt's first game in four weeks as he had missed the last three games of the regular season due to illness.

The offense got off to a fast start again as they scored 34 points in the first half and then let the reserves bring home the victory.

Reese Klenke caught two touchdown passes of 27 and 17 yards. Ross Wermert had a 35 yard catch, Kurt Westerheide for 15, Andrew Feltz for 15 and Adam Rammel had a 5 yard pitch to round out the Coldwater scoring.

The victory moves Coldwater's play off record to 34-12 overall and 13-2 in week 11. The Cavs have never lost in week II at home (9-0).

Next up for Coldwater is Anna in a game to be played at Wapak

In week 5 Anna visited Cavalier Stadium and the Cavs prevailed 27-13. In that game both teams compiled 324 yards of total offense. Coldwater did it 42 plays but Anna required 63 plays. This stat is indicative of the contrasting styles between the Cavs and Rockets. Coldwater is a big play quick strike team and Anna is more adept at grinding it out on the ground and throwing in some medium range passes.

Look for the winner of this game to have less turnovers and win the

war in the trenches.

For complete game stats, photos and video checkout

CAVFOOTBALL.COM

Individual Statistics

Rushing Yards	Car	Yds
Wenning, Keith	113	644
Rammel, Aaron	53	284
Westerheide, Kurt	29	135
Wermert, Ross	24	122
Pohl, Jacob	16	101
Klosterman, Drew	33	97
Bettinger, Ethan	16	50
Otten, Brady	8	43
Muhlenkamp, Troy	2	21
Schmackers, Eric	3	8
Gillis, Dustin	4	5
Bruns, Austin	1	3
Receiving	Cat	Yds

Keceiving	Cat	zo i
Rammel, Adam	53	643
Klenke, Reese	38	497
Paynter, Colin	28	469
Schoenherr, Kurt	29	433
Wermert, Ross	14	178
Rammel, Aaron	7	127
Feltz, Andrew	5	76
Westerheide, Kurt	10	67
Pohl, Jacob	6	33
Kaup, Nate	- 1	3

Passing	
Wenning, Keith	
188-275-2485 vds 30 TD, 9 IN	١T

Bettinger, Ethan 3-10-25 yds, 0 TD, 1 INT

Scoring	Pts
Rammel, Aaron	54
Rammel, Adam	54
Klenke, Reese	44
Otten, Troy	43
Wermert, Ross	36
Wenning, Keith	32
Westerheide, Kurt	30
Schoenherr, Kurt	19
Paynter, Colin	18
Pohl, Jacob	12
Feltz, Andrew	12
Klosterman, Drew	(
Otten, Brady	(
Westerheide, Kurt	(

PAT Kicking	
Otten, Troy	40-46

Punting	Punts	-	A۷	erage
Wenning,	Keith		33 -	- 38.2

Kickoff	Kicks	- Ave	erage
Wenning, Ke			49.6
Schoenherr, I	Kurt	26 -	46.2

Region 20 Scores:

1 - North Union	3
8 - St. Henry	28
4 - West Liberty-Salem	3
5 - West Jefferson	0
2 - Coldwater	41
7 - Hamilton Badin	0
3 - Bishop Ready	17
6 - Anna	20
Also	
Arlington	0
Delphos St. John	56
Marion Local	24
Lehman Catholic	3

Week 12 Match Ups:

St. Henry W. Liberty Salem	@ Piqua
Coldwater Anna	@ Wapak
Delphos St. John Leipsic	@ Lima Senior
Covington Marion Local	@ Kettering
Clinton Massie Kenton	@ Troy

Coldwater All MAC:

Offensive Team First Team
Adam Rammel - Sr - Receiver
Keith Wenning - Sr - Punter
Eric Lefeld - Sr - Tackle
Keith Wenning - Sr - Quarterback

Defensive Team First Team

Keith Uhlenhake - Sr - End Eric Lefeld - Sr - End Kurt Westerheide - Jr - Lineman Jake Pohl - Sr - Linebacker Adam Rammel - Sr - Cornerback

Offensive Team Second Team

Adam Alig - Sr - Guard

Defensive Team Second Team

Aaron Rammel - Jr - Linebacker


Honorable Mention

Steve Muhlenkamp Brady Otten Colin Painter



By Chris Cron Coldwater Football Statistician

> 2009 Issue 11 November 9, 2009



Region 20 Playoff Bracket: Three of the four remaining contenders are from the Midwest Athletic Conference. According to CalPreps.com St. Henry is projected over West Liberty Salem 26-7 & Coldwater over Anna 28-20. Of course these projections mean nothing. If they did we wouldn't need to play the game!

Anna Rockets 2009 Results

Loc	Opponent		Score	Opp Div	Opp Rec
Н	Lehman Catholic	W	38-10	6	7-3
Α	Waynesfield-Goshen	W	28-13	6	9-1
Α	Fort Recovery	W	56-28	6	3-7
Н	Parkway	W	48-6	5	1-9
Α	Coldwater	L	13-27	5	9-1
Н	St Henry	W	14-0	5	7-3
Н	Minster	W	62-0	6	1-9
Α	New Bremen	W	41-7	6	5-5
Н	Versailles	W	47-6	5	6-4
Α	Marion Local	L	21-28	6	5-5
Α	Bishop Ready	W	20-17	5	8-1

Statistical Comparison

	Coldwater	Anna
First Downs	157	
Rushing	63	S
Passing	89	Sorry!
Penalty	5	
Rushing Yards	1259	Could not ocate Anna stats
Attempts	277	₫,
Average	4.5	<u>e</u>
Passing Yards	2222	oca
Completions	170	te /
Attempts	258	a a
Average per Att	8.6	a st
Average per Comp	13.1	ats
Total Offensive Yards	3481	an)
Total Plays	535	₹
Average per Play	6.5	ere
Total Turnovers	18	9
Interceptions	9	the
Fumbles	13	Ε̈́
Lost	9	anywhere on the internet
Penalties	50	et
Yards	439	



Coldwater vs Hamilton Badin

OHSAA Playoffs - Division 5 - Region 20 November 6, 2009 at Cavalier Stadium - Coldwater Final Statistics Score by Quarters



	1	2	3	4	Final
Coldwater	13	21	7	0	41
Hamilton Badin	0	0	0	0	0

Team Statistics

		<u>Coldwater</u>	Hamilton Badin
	First Downs	23	6
	by Run	11	2
	by Pass	11	4
Offensive	by Penalty	1	0
	Rushes - Yards	34-190	2311
	Passes Comp - Att - Yds - Int	22-29-315-1	11-24-85-2
	Total Offensive Plays - Yards	63-505	47-74
	Punt Returns - Avg - Long	3-1-4	0-0-0
Kicking Game	Kickoff Returns - Avg - Long	1-10-10	6-13-18
Nicking Game	Field Goals Made - Att - Long	0-1-0	0-0-0
	Punts - Average - Long	0-0-0	7-31-45
	Interceptioned By	2	1
Turnovers	Fumbles - Lost	1-0	0-0
	Penalties - Yards	3-15	4-20

<u>Team</u>	<u>Time</u>	Qtr	Scoring Play	Conversion	PL-Yds	Score
Coldwater	08:16	1	Ross Wermert 35 yd pass from Keith Wenning	Troy Otten kick good	5-70	7 - 0
Coldwater	02:21	1	Kurt Westerheide 15 yd pass from Keith Wenning	Troy Otten kick failed	3-60	13 - 0
Coldwater	07:36	2	Reese Klenke 27 yd pass from Adam Rammel	Pass failed	6-90	19 - 0
Coldwater	02:09	2	Andrew Feltz 15 yd pass from Keith Wenning	Pass Completed	7-58	27 - 0
Coldwater	00:13	2	Adam Rammel 5 yd pass from Keith Wenning	Troy Otten kick good	4-69	34 - 0
Coldwater	09:04	3	Reese Klenke 17 yd pass from Keith Wenning	Troy Otten kick good	10-74	41 - 0

ln.	۸i,	.ن.A.i	امر	Statistics
ını	nı,	/IAI	เลเ	STATISTICS

	Coldwater					Hamilton Badin							
Rushing	<u>Att</u>	Yds	TD	Lg	Avg		Rushing	Att	Yds	TD	Lg	Avg	
Brady Otten	1	12	0	12	12.0		Patrick Coyne	11	-48	0	4	-4.4	
Keith Wenning	5	82	0	58	16.4		Nate Snellgrove	10	27	0	5	2.7	
Aaron Rammel	6	33	0	14	5.5		Jeff Smith	1	3	0	3	3.0	
Kurt Westerheide	1	-2	0	-2	-2.0		Alex Rieman	1	7	0	7	7.0	
Ross Wermert	10	47	0	13	4.7								
Drew Klosterman	9	11	0	9	1.2								
Ethan Bettinger	1	8	0	8	8.0								
Team	1	-1	0	-1	-1.0								
<u>Passing</u>	<u>Att</u>	<u>Cmp</u>	<u>Int</u>	Yds	<u>TD</u>	<u>Lng</u>	<u>Passing</u>		<u>Cmp</u>	<u>Int</u>		<u>TD</u>	<u>Lng</u>
Keith Wenning	27	20	1	285	5	41	Patrick Coyne	23	11	2	85	0	19
Adam Rammel	1	1	0	27	1	27	Jeff Smith	1	0	0	0	0	0
Ethan Bettinger	1	1	0	3	0	3							
Receiving Adam Rammel	<u>Cat</u> 8	<u>Yds</u> 53	<u>TD</u> 1	<u>Lng</u> 15	<u>Avg</u> 6.6		Receiving Alex Rieman	<u>Cat</u> 5	<u>Yds</u> 44	<u>TD</u> 0	<u>Lng</u> 19	<u>Avg</u> 8.8	
Ross Wermert	1	35	1	35	35.0		Tyler Sanders	1	4	0	4	4.0	
Colin Paynter	1	10	0	10	10.0		David Korb	4	29	0	12	7.3	
Kurt Schoenherr	1	41	0	41	41.0		Nate Snellgrove	1	8	0	8	8.0	
Kurt Westerheide	1	15	1	15	15.0		. tate c.i.e.ig. c.e	-	Ū	ŭ	Ū	0.0	
Reese Klenke	4	63	2	27	15.8								
Andrew Feltz	1	15	1	15	15.0								
Kurt Schoenherr	3	73	0	35	24.3								
Jacob Pohl	1	7	0	7	7.0								
Nate Kaup	1	3	0	3	3.0								
<u>Punting</u>	<u>No</u>	<u>Yds</u>	<u>Avg</u>	<u>Lng</u>	<u>Blk</u>		Punting Patrick Coyne	<u>No</u> 7	<u>Yds</u> 216	Avg 30.9	<u>Lng</u> 45	<u>Blk</u> 0	
<u>Kickoffs</u> Keith Wenning	<u>No</u> 7		Avg 44.9	<u>Lng</u> 55	Blk 0		<u>Kickoffs</u> Johun Ryden	<u>No</u> 1	<u>Yds</u> 44	<u>Avg</u> 44	<u>Lng</u> 44	<u>Blk</u> 0	
Punt Returns Adam Rammel Ross Wermert	No 2 1	<u>Yds</u> 3 1	TD 0 0	Lng 4 1			Punt Returns	<u>No</u>	<u>Yds</u>	TD	Lng		
Kick Returns Ross Wermert	<u>No</u> 1	<u>Yds</u> 10	<u>TD</u> 0	<u>Lng</u> 10			Kick Returns David Guilford Corey Cramer David Korb	No 2 3 1	<u>Yds</u> 33 29 17	<u>TD</u> 0 0	Lng 18 16 17		
Interceptions Drew Klosterman Caleb Siefring	No 1	<u>Yds</u> 0 0	<u>TD</u> 0 0	Avg 0.0 0.0			Interceptions Corey Cramer	<u>No</u> 1	<u>Yds</u> 0	<u>TD</u> 0	<u>Avg</u> 0.0		



By Chris Cron Coldwater Football Statistician

> 2009 Issue 12 November 16, 2009

Cavaliers Shoot Down Rockets in Overtime Thriller

Around the state of Ohio the MAC has earned the reputation of being tough competitors in the playoffs because of the seasoning they get during the regular season. So what happens when two of the top three MAC teams in 2009 meet in week two of the playoffs?

In what could prove to be the most exciting, heart stopping, gut wrenching game in this season's Region 20 playoffs, the Coldwater Cavaliers scratched and clawed their way to a 28-21 overtime victory over the Anna Rockets in one of the regional semi-finals.

"Could be" because next up for the Cavaliers is league foe and next door neighbor St. Henry. The Redskins knocked out undefeated West Liberty Salem 42-14 to advance to the championship game of Region 20 against Coldwater. But more about that on page two.

For Coldwater, this game probably ranks up there with Alter and Mooney in 2007. The Cavs required three overtimes to beat Alter in the regional semifinal and blocked a game tying point after touchdown in the waning moments of the Division IV championship to defeat Mooney.

Those games were termed upsets because on paper Coldwater was not considered the superior team. But this season's second meeting between Coldwater and Anna found two equally matched teams who slugged it out for four quarters and still needed an overtime session to determine a winner.

Keith Wenning provided leadership for the Cavaliers as he ran for two touchdowns and caught a pass for another.

The first half saw both teams trade touchdowns as Wenning scored from 8 yards out followed by Anna scoring on a pass to close the first quarter. In the second quarter

Wenning again scored from 5 yards out and Anna responded with another touchdown pass.

But what proved to be the game changer occurred on the ensuing kickoff as Aaron Rammel received the ball on the six yard line, moved to the center of the field, found a crack and busted it to the right sidelines. Ninety four yards later the Cavaliers were back on top 21-14, a lead they took to the locker room at halftime.

The second half was a defensive struggle. The Rockets did manage to score on a one yard plunge with 8:28 left in the third. The rest of the half saw both teams threaten but the defenses stiffened and the stage was set for an exciting over-

Anna won the toss and choose to be on defense first. On second and 13 Coldwater did what they do in situations like this, they went off the script. Wenning threw a lateral pass to Sophomore Drew Klosterman who glanced down field and then look back to Wenning and threw the ball to him. Wenning followed four of his mates untouched into the end zone. The PAT kick set the score at 28-21.

Anna then became the victim of a fired up Cavalier D as they stuff a sweep for minus 10, defended an incomplete pass and Kurt Westerheide sacked the quarterback for another six yard loss. Then on fourth and 26, Adam Rammel knocked the final pass to the turf and the celebration began.

Coach Reed put it best when in the post game interviews he said, ""I just want to say that Anna didn't deserve to lose the game. They played like winners. That was a great high school football game."

'Nuff said.

Individual Statistics

Rushing Yards	Car	Yds
Wenning, Keith	132	763
Rammel, Aaron	57	297
Westerheide, Kurt	29	135
Wermert, Ross	24	122
Pohl, Jacob	16	101
Klosterman, Drew	33	97
Bettinger, Ethan	16	50
Otten, Brady	9	47
Muhlenkamp, Troy	2	21
Schmackers, Eric	3	8
Gillis, Dustin	4	5
Rammel, Adam	- 1	3
Bruns, Austin	1	3

Receiving	Cat	Yds
Rammel, Adam	54	645
Klenke, Reese	40	531
Paynter, Colin	30	481
Schoenherr, Kurt	34	468
Wermert, Ross	16	207
Rammel, Aaron	8	126
Feltz, Andrew	8	122
Westerheide, Kurt	- 11	71
Pohl, Jacob	6	33
Wenning, Keith	- 1	23
Welsch, Craig	2	- 11
Kaup, Nate	1	3

F	assing	
١	Venning, Keith	
7	05-302-2646 vds 30 TD. I	0 IN

Scoring	Pts
Rammel, Aaron	60
Rammel, Adam	54
Wenning, Keith	50
Otten, Troy	47
Klenke, Reese	44
Wermert, Ross	36
Westerheide, Kurt	30
Schoenherr, Kurt	19
Paynter, Colin	18
Feltz, Andrew	12
Pohl, Jacob	12
Klosterman, Drew	6
Otten, Brady	6
Westerheide, Kurt	6

PAT Kicking	
Otten, Troy	44-50

Punting	Punts	-	Average
Wenning,	Keith		35 - 37.8

Kickoff	Kicks	- Av	erage
Wenning, Ke	eith	39	- 49.6
Schoenherr,	Kurt	30	- 46.5

Region 20 Scores:

8 - St. Henry	42
4 - West Liberty-Salem	14
2 - Coldwater	28
6 - Anna	21
Also	
Delphos St. John	34
Leipsic	7
Covington	17
Marion Local	21
Clinton-Massie	30
Kenton	22

Division V Regional Finals

Cuyahoga Heights Youngstown Ursuline

Hamler Patrick Henry Defiance Tinora

Fredericktown West Lafayette Ridgewood

St. Henry Coldwater

Did You Know Coldwater...

Is 6-4 in Week 13 action?

Is 35-12 in Playoff games?

Has 15 consecutive winning seasons?

Has 15 straight home wins?

Has at least 10 victories the past 10 seasons?

Has scored 400 points this season, 317 in the first half?

Has allowed only 147 points this season?

Has 28 OB sacks this season?

Touchdowns have been scored by 12 different players?


Has returned two kickoffs for TDs in 2009?

For complete game stats, photos and video checkout



By Chris Cron Coldwater Football Statistician

> 2009 Issue 12 November 16, 2009



After two weeks eight teams are now just two. The MAC went 5-1 and the two left standing are MAC teams.

It's Coldwater & St. Henry in Region 20 Final

Prior to last weeks Anna game Coach Reed was asked how he felt about facing a MAC opponent in the playoffs. He said, "You'd much rather be playing somebody that's not familiar with who you are and what you do. I don't know if in football that's such a great thing to do; play someone twice." Well, for the second time this season and for the second game in a row, Coldwater will face a MAC foe in the state football playoffs. This time it's St. Henry.

St. Henry was nagged by injuries in the second half the regular season and lost three of their last five games. But they are healthier now and in the last two weeks have knocked out two undefeated teams in North Union and West Liberty Salem and stand at 9-3. Coldwater's only blemish was to league champ St. Johns and they sport an II-I record.

Although Anna may be a stronger team, St. Henry has something that Anna lacks, substantial history and playoff experience. Anna's seniors have seen just 3 playoff games. St. Henry's veterans have participated in seven playoff games. They won it all in in 2006 and are 2-0 so far this season. Take that experience, add the tradition of St. Henry football and their success in the last three weeks and the Redskins will provide a formidable challenge to the Cavaliers. So in many ways the Redskins are just where they need to be as they face Coldwater for a regional championship.

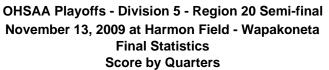
But, Coldwater has some experience and history too. Since 2006 Coldwater is 10-2 in the playoffs and also owns a state title. The Cavs have defeated St. Henry each season for 13 straight years and stand 26-10-1 all time against the Skins. The 13 year draught could prove to be the highest mountain for St. Henry. So catch your breath and get ready for another intense slobber-knocker as these to MAC powerhouses meet on the Harmon Field turf in Wapakoneta.

St. Henry Redskins 2009 Results

Loc	Opponent		Score	Opp Div	Opp Rec
Н	Marion Pleasant	W	28-7	4	6-4
Α	Eaton	W	44-21	3	8-2
Н	New Bremen	W	42-0	6	5-5
Α	Versailles	W	40-19	5	6-4
Н	Marion Local	W	10-7	6	5-5
Α	Anna	L	0-14	5	8-2
Α	Coldwater	L	0-17	5	9-1
Н	Fort Recovery	W	49-16	6	3-7
Н	St John's	L	6-28	6	10-0
Α	Minster	W	42-7	6	1-9
Α	North Union	W	28-3	5	10-0
Ν	West Liberty Saler	n W	42-14	5	10-0



Coldwater vs Anna





	1	2	3	4		Final
Coldwater	7	14	0	0	7	28
Anna	7	7	7	0		21

Team Statistics

		<u>Coldwater</u>	<u>Anna</u>
	First Downs	21	19
	by Run	10	5
	by Pass	9	13
Offensive	by Penalty	2	1
	Rushes - Yards	25-139	32-84
	Passes Comp - Att - Yds - Int	18-28-184-1	21-29-300-0
	Total Offensive Plays - Yards	53-323	61-384
	Punt Returns - Avg - Long	0-0-0	0-0-0
Kicking Game	Kickoff Returns - Avg - Long	4-26-94	4-15-23
Ricking Gaine	Field Goals Made - Att - Long	0-0-0	0-0-0
	Punts - Average - Long	2-33-33	2-48-48
	Interceptioned By	0	1
Turnovers	Fumbles - Lost	1-0	1-1
	Penalties - Yards	6-43	6-56

<u>Team</u>	<u>Time</u>	<u>Qtr</u>	Scoring Play	<u>Conversion</u>	PL-Yds	Score
Coldwater	05:16	1	Keith Wenning 8 yd run	Troy Otten kick good	6-69	7 - 0
Anna	01:06	1	Derek Billing 4 yd pass from Wes Hunsucker	Eric Terwilliger kick good	9-80	7 - 7
Coldwater	07:31	2	Keith Wenning 5 yd run	Troy Otten kick good	13-82	14 - 7
Anna	01:37	2	Alex Fogt 22 yd pass from Wes Hunsucker	Eric Terwilliger kick good	12-72	14 - 14
Coldwater	01:22	2	Aaron Rammel 94 yd kickoff return	Troy Otten kick good	1-94	21 - 14
Anna	08:28	3	Wes Hunsucker 1 yd run	Eric Terwilliger kick good	7-79	21 - 21
Coldwater	00:00	5	Keith Wenning 23 yd pass from Drew Klosterman	Troy Otten kick good	2-20	28 - 21

Inc	livi	اديية	Stat	istics
1110	11 V I	ппа	і этат	18116:8

	Coldw	ater						Anr	na				
Rushin <u>g</u>	<u>Att</u>	Yds	TD	<u>Lg</u>	Avg		Rushing	Att	Yds	<u>TD</u>	<u>Lg</u>	Avg	
Keith Wenning	19	119	2	18	6.3		Dan Stewart	1	1	0	1	1.0	
Aaron Rammel	4	13	0	9	3.3		Eddie Saunders	2	3	0	3	1.5	
Adam Rammel	1	3	0	3	3.0		Wes Hunsucker	8	15	1	8	1.9	
Brady Otten	1	4	0	4	4.0		Kameron Knight	18	58	0	37	3.2	
							Cole Furgason	3	7	0	5	2.3	
<u>Passing</u> Keith Wenning Drew Klosterman	<u>Att</u> 27 1	Cmp 17 1	<u>Int</u> 1 0	<u>Yds</u> 161 23	<u>TD</u> 0 1	<u>Lng</u> 26 23	<u>Passing</u> Wes Hunsucker	<u>Att</u> 29	<u>Cmp</u> 21	<u>Int</u> 0	<u>Yds</u> 300	<u>TD</u> 2	<u>Lr</u>
<u>Receiving</u> Andrew Feltz Colin Paynter	<u>Cat</u> 3 2	<u>Yds</u> 46 12	<u>TD</u> 0 0	Lng 26 6	<u>Avg</u> 15.3 6.0		Receiving Derek Billing Charles Williams	<u>Cat</u> 12 1	<u>Yds</u> 130 8	<u>TD</u> 1 0	<u>Lng</u> 22 8	<u>Avg</u> 10.8 8.0	
Kurt Schoenherr	5	35	0	21	7.0		Alex Fogt	4	50	1		12.5	
Kurt Westerheide	1	4	0	4	4.0		Cole Furgason	1	51	0		51.0	
Reese Klenke	2	34	0	26	17.0		Kameron Knight	2	57	0		28.5	
Ross Wermert	2	29	0	23	14.5			1	4	0	30 4		
Adam Rammel	1	29 2	0	23 2	2.0		Josh Hoying	Į	4	U	4	4.0	
	•		_										
Aaron Rammel	1	-1	0	-1	-1.0								
Keith Wenning	1	23	1	23	23.0								
<u>Punting</u> Keith Wenning	<u>No</u> 2	<u>Yds</u> 65	<u>Avg</u> 32.5	<u>Lng</u> 33	Blk 0		<u>Punting</u> Alex Hohlbein	<u>No</u> 2	<u>Yds</u> 95	<u>Avg</u> 47.5	<u>Lng</u> 48	<u>Blk</u>	
Kickoffs	<u>No</u>		Avg	_	<u>Blk</u>		<u>Kickoffs</u>	<u>No</u>		Avg	_		
Keith Wenning	4	195	48.8	54	0		Cody Bensman	2	114	57	64	0	
							Eric Terwilliger	2	51	25.5	29	0	
<u>Punt Returns</u>	<u>No</u>	<u>Yds</u>	<u>TD</u>	<u>Lng</u>			<u>Punt Returns</u>	<u>No</u>	<u>Yds</u>	<u>TD</u>	<u>Lng</u>		
Kick Returns	<u>No</u>	Yds	<u>TD</u>	Lng Ջ			<u>Kick Returns</u> Dan Stewart	<u>No</u>	<u>Yds</u> 46		Lng		
Colin Paynter	1	8	0	8				2		0	23		
	1	94	1	94			Kameron Knight	1	13	0	13		
	1	0	0	0			Dexter Bensman	1	1	0	1		
Kyle Post		_		0									
Aaron Rammel Kyle Post Josh Schlarman	1	0	0	U									
Kyle Post	1 <u>No</u>	0 Yds		<u>Avg</u>			Interceptions Wes Hunsucker	<u>No</u>	<u>Yds</u>	<u>TD</u>	<u>Avg</u> 0.0		



By Chris Cron Coldwater Football Statistician

2009 Issue 12

November 23, 2009

Cavaliers Prevail In Yet Another Classic Matchup

For the second week in a row, the Coldwater Cavaliers met a fellow MAC team, the St Henry Redskins, on the turf at Harmon Stadium in Wapak and once again four quarter were not enough to settle the issue at hand.

When the 'black dust' of the Field Turf cleared the two teams were battle worn and weary and the Cavaliers prevailed 47-41 after four overtime sessions.

Coldwater now stands 12-1 on the season and advances to the state semifinals versus Patrick Henry (13-0) next Friday in Findlay. St. Henry retires at 9-4.

The Cavaliers are 8-1 in overtime games four of which have been against St. Henry who defeated Coldwater in a 1996 overtime game. Coincidently that is the last time St. Henry defeated Coldwater who extended their win streak over the Skins to 14 games in 13 years.

Coldwater put their first touchdown on the board just five minutes into the game when Reese Klenke caught an 11 yard Keith Wenning pass.

St. Henry then took control of the game as they scored twice in the second period and took a 14-7 lead at halftime. The St. Henry defense controlled the game from the middle of the first quarter and when the offense scored again late in the third to set the score at 21-7, there did not seem to be enough time for the Cavaliers to crawl back into it.

But one needs to remember 2007 when the Cavaliers were down to Kettering Alter by 21 points TWICE and won in 5 overtimes. Also they were down 14-0 at half time to Cardinal Mooney in the state final and surprised the redbirds and captured a one point victory on a blocked PAT.

Keith Wenning remembers and he woke up the echoes and lead the Cavs to victory.

Wenning hooked up again with Klenke on a 16 yard pass to pull within a touchdown at 14-7. But St. Henry loosed their grip ever so slightly and Coldwater pushed across the tying score with :55 seconds remaining to play as Wenning pushed his way in from the I yard line.

The teams traded touchdowns in the first over time but both missed their extra points and the score stood at 27-27. Both teams scored again in the second and third OTs. St. Henry drove to a fourth and goal in the fourth overtime and elected to kick a field goal which missed the mark. Wenning then ran the ball once for 19 yards and the QB sneak from the one capped off another exciting Coldwater playoff victory.

The game was as close on paper as it was on the scoreboard. St. Henry racked up 406 yards and Coldwater 401. Turnovers did not directly decide the game, but St. Henry lost 2 fumbles and threw one interception. Coldwater did not turn the ball over at all.

Wenning lead all rushers with 132 yards on 32 carries and four touchdowns. He completed 23 of 35 passes for 251 yards and 3 touchdowns.

Reese Klenke rebounded from a MCL strain last week to catch 7 passes for 112 yards and 2 scores. Adam Rammel caught 5 passes for 68 yard and another score.

So for the second week in a row Coldwater has prevailed in an overtime matchup with an MAC foe. Will the battle scares prove too much to overcome as they face undefeated Patrick Henry? If your heart can take it, we'll see you next Friday in Findlay!

For complete game stats, photos and video checkout

CAVFOOTBALL.COM

Individual Statistics

Rushing Yards	Car	Yds
Wenning, Keith	164	895
Rammel, Aaron	62	297
Westerheide, Kurt	30	140
Wermert, Ross	24	122
Pohl, Jacob	19	109
Klosterman, Drew	33	97
Bettinger, Ethan	16	50
Otten, Brady	9	47
Muhlenkamp, Troy	2	21
Schmackers, Eric	3	8
Rammel, Adam	2	8
Gillis, Dustin	4	5
Bruns, Austin	1	3

Receiving	Cat	Yds
Rammel, Adam	59	713
Klenke, Reese	47	643
Paynter, Colin	33	519
Schoenherr, Kurt	39	497
Wermert, Ross	16	207
Rammel, Aaron	9	124
Feltz, Andrew	8	122
Westerheide, Kurt	12	74
Pohl, Jacob	7	36
Wenning, Keith	- 1	23
Welsch, Craig	2	- 11
Kaup, Nate	- 1	3

Passing	
Wenning, Keith	
228-337-2897 yds 33 TD, I	0 IN

Scoring	<u>Pts</u>
Wenning, Keith	74
Rammel, Aaron	60
Rammel, Adam	60
Klenke, Reese	56
Otten, Troy	52
Wermert, Ross	36
Westerheide, Kurt	30
Schoenherr, Kurt	19
Paynter, Colin	18
Feltz, Andrew	12
Pohl, Jacob	12
Klosterman, Drew	6
Otten, Brady	6
Westerheide, Kurt	6

PAT Kicking	
Otten, Troy	49-56

Punting	Punts	-	Αv	erage
Wenning, Ke	eith		38 -	38.1

Kickoff	Kicks	- Av	erage
Schoenherr,	Kurt	39 -	- 45.6
Wenning, Ke	eith	34 -	47.0

Division V Regional Scores:

Youngstown Ursuline	47
Cuyahoga Heights	28
W. Lafayette Ridgewood Fredericktown	21 14
Patrick Henry	28
Defiance Tinora	21
Coldwater	47
St. Henry	41

Division V Semi-finals

Youngstown Ursuline W. Lafayette Ridgewood

Hamler Patrick Henry Coldwater

Winners to Canton Dec 4, 3pm

Northwest District Honors

Co-Offensive Player of the Year Keith Wenning - Quarterback

First Team Offense Adam Rammel - Receiver Eric Lefeld - Lineman

First Team Defense Keith Uhlenhake - End

Second Team Defense Kurt Westerheide - Lineman Jacob Pohl - Linebacker

Honorable Mention Adam Alig - Offensive Lineman Aaron Rammel - Linebacker

Did You Know Coldwater...

Is 3-3 in Week 14 action?

Is 36-12 in Playoff games?

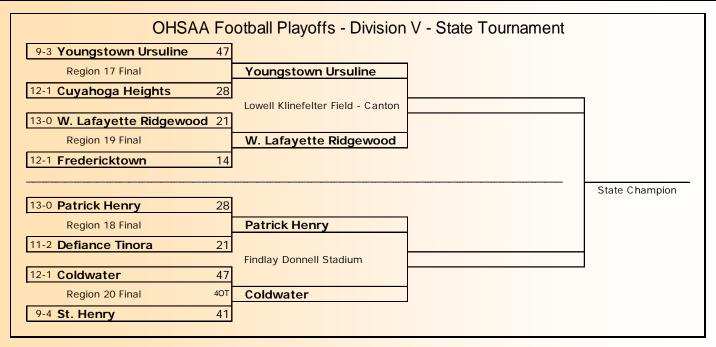
Is 8-1 in overtime games?





By Chris Cron Coldwater Football Statistician

> 2009 Issue 12 November 23, 2009



Coldwater In the Final Four for Third Time in Five Seasons

Coldwater will meet Northwest Conference power Patrick Henry in a state final game Findlay Donnell Stadium. The other semifinal match will feature Youngstown Ursuline and West Lafayette Ridgewood. The winners will advance to the Division V State Championship at Canton Fawcett Stadium on Dec 4.

The Patriots of Patrick Henry are 13-0 and feature a high powered offense that has averaged 41 points per game. Their defense only allows 12 points per game.

The Patriots features running back Justin Buenger (5-11, 180) who shares Northwest District Division V Co-Offensive Player of the Year with Coldwater's Keith Wenning. During the regular season he rushed 145 times for 1428 yards and scored 26 touchdowns.

Patrick Henry does not throw the ball much as quarterback Luke George (5-11, 180) only completed 94 passes for 928 yards and nine touchdowns but he only tossed one interception. What he doesn't do with his arm he does with his feet as he gained 838 yards and scored 11 touchdowns.

The offensive line features Brad Yarnell (6-0, 260) at tackle and the defense is lead by Xavier Dye who stands just 5-9 - 170 at nose tackle. He compiled 58 tackles and 2 sacks. Defensive end Aaron George has 37 tackles and two sacks. Linebacker Joe Imbrock (5-9, 175) is the main stopper tallying 102 tackles and 7 tackles for loss.

Patrick Henry 2009 Results

Loc	Opponent	S	core	Opp Div	Opp Rec
Н	Leipsic	W	45-14	6	9-1
Н	Swanton	W	47-0	4	2-8
Α	Montpelier	W	48-6	5	0-10
Α	Liberty Center	W	41-24	5	7-3
Н	Evergreen	W	48-7	4	4-6
Α	Delta	W	52-10	5	3-7
Н	Bryan	W	28-21	3	8-2
Α	Archbold	W	34-13	5	6-4
Α	Eastwood	W	35-0	4	8-2
Н	Wauseon	W	41-7	4	5-5
Н	Northwood	W	41-14	5	8-4
N	Jeromesville Hillsdale	W	41-19	5	9-3
Ν	Defiance Tinora	W	28-21	5	11-2

Playoff Experience

Playoff Appearances: 1977, 1996, 1997, 2000, 2002, 2003

2004, 2005, 2006, 2007, 2008

State Semifinals: 1977, 2004, 2007

State Finals 2005

State Championships 2005



Coldwater vs St. Henry

OHSAA Playoffs - Division 5 - Region 20 Final November 20, 2009 at Harmon Field, Wapakoneta Final Statistics Score by Quarters



	1	2	3	4				F	inal	
Coldwater	7	0	0	14	6	7	7	6	47	
St. Henry	0	14	7	0	6	7	7	0	41	

Team Statistics

		<u>Coldwater</u>	St. Henry
	First Downs	22	22
	by Run	10	6
	by Pass	11	14
Offensive	by Penalty	1	2
	Rushes - Yards	42-150	36-90
	Passes Comp - Att - Yds - Int	23-35-251-0	27-44-316-1
	Total Offensive Plays - Yards	77-401	80-406
	Punt Returns - Avg - Long	1-0-0	3-7-11
Kicking Game	Kickoff Returns - Avg - Long	4-17-20	4-19-24
Ricking Game	Field Goals Made - Att - Long	0-0-0	0-2-0
	Punts - Average - Long	3-41-44	1-34-34
	Interceptioned By	1	0
Turnovers	Fumbles - Lost	0-0	2-2
	Penalties - Yards	4-50	7-46

<u>Team</u>	<u>Time</u>	Qtr	Scoring Play	Conversion	PL-Yds	Score
Coldwater	07:00	1	Reese Klenke 11 yd pass from Keith Wenning	Troy Otten kick good	7-43	7 - 0
St. Henry	09:03	2	Neil Schwieterman 1 yd run	Jon Speck kick good	6-42	7 - 7
St. Henry	01:18	2	Jason Westgerdes 35 yd pass from Brad Stahl	Jon Speck kick good	13-98	7 - 14
St. Henry	01:38	3	Jason Westgerdes 39 yd pass from Brad Stahl	Jon Speck kick good	8-69	7 - 21
Coldwater	08:05	4	Reese Klenke 16 yd pass from Keith Wenning	Troy Otten kick good	14-74	14 - 21
Coldwater	00:55	4	Keith Wenning 1 yd run	Troy Otten kick good	8-53	21 - 21
Coldwater	00:00	5	Keith Wenning 1 yd run	Troy Otten kick blocked	3-20	27 - 21
St. Henry	00:00	5	Vic Fortkamp 5 yd pass from Brad Stahl	Jon Speck kick failed	5-20	27 - 27
St. Henry	00:00	6	Neil Schwieterman 8 yd pass from Brad Stahl	Jon Speck kick good	4-20	27 - 34
Coldwater	00:00	6	Adam Rammel 20 yd pass from Keith Wenning	Troy Otten kick good	1-20	34 - 34
Coldwater	00:00	7	Keith Wenning 2 yd run	Troy Otten kick good	6-20	41 - 34
St. Henry	00:00	7	Neil Schwieterman 4 yd pass from Brad Stahl	Jon Speck kick good	7-20	41 - 41
Coldwater	00:00	8	Keith Wenning 1 yd run		2-20	47 - 41

			1	01-		
ına	αıν	IO	แลเ	Stat	tist	ICS

	Coldw	/ater				iauai	Ş	St. He	enrv			
Rushing	Att	Yds	TD	Lg	Avg		Rushing	Att	Yds	TD	Lg	Avg
Kurt Westerheide	1	<u>- 45</u>	0	<u>= 9</u> 5	5.0		Zach Fishbaugh	19	50	0	8 <u>=9</u>	2.6
Aaron Rammel	5	0	0	2	0.0		Brad Stahl	14	26	0	11	1.9
Keith Wenning	32	132	4	19	4.1		Neil Schwieterman	2	7	1	6	3.5
Jacob Pohl	3	8	0	11	2.7		Bryce Hoyng	1	7	0	7	7.0
Adam Rammel	1	5	0	5	5.0		, , , ,					
<u>Passing</u> Keith Wenning	<u>Att</u> 35	<u>Cmp</u> 23	<u>Int</u> 0	<u>Yds</u> 251	<u>TD</u> 3	<u>Lng</u> 26	<u>Passing</u> Brad Stahl	<u>Att</u> 44	<u>Cmp</u> 27	<u>Int</u> 1	<u>Yds</u> 316	<u>TD</u> <u>L</u>
Receiving Kurt Westerheide Kurt Schoenherr Colin Paynter Reese Klenke Jacob Pohl	Cat 1 5 3 7 1	Yds 3 29 38 112 3	TD 0 0 0 2 0	Lng 3 17 19 26 3	Avg 3.0 5.8 12.7 16.0 3.0		Receiving Zach Fishbaugh Vic Fortkamp Neil Schwieterman Jason Westgerdes Tyler Bruns	Cat 6 7 6 7	Yds 52 102 40 119 3	TD 0 1 2 2 0	Lng 13 31 11 39 3	8.7 14.6 6.7
Adam Rammel Aaron Rammel	5 1	68 -2	1	20 -2	13.6 -2.0							
<u>Punting</u> Keith Wenning	<u>No</u> 3	<u>Yds</u> 122	<u>Avg</u> 40.7	<u>Lng</u> 44	Blk 0		<u>Punting</u> Vic Fortkamp	<u>No</u> 1	<u>Yds</u> 34	<u>Avg</u> 34	<u>Lng</u> 34	Blk 0
<u>Kickoffs</u> Keith Wenning	<u>No</u> 4	<u>Yds</u> 202	Avg 50.5	<u>Lng</u> 52	Blk 0		<u>Kickoffs</u> Jon Speck		<u>Yds</u> 215			Blk 0
Punt Returns Ross Wermert	<u>No</u> 1	<u>Yds</u> 0	<u>TD</u> 0	<u>Lng</u> 0			Punt Returns Ryan Siefring Neil Schwieterman	No 1 2	<u>Yds</u> 9 13	<u>TD</u> 0 0	<u>Lng</u> 9 11	
Kick Returns Aaron Rammel	<u>No</u> 4	<u>Yds</u> 69	TD 0	<u>Lng</u> 20			<u>Kick Returns</u> Jason Westgerdes Zach Fishbaugh	No 2 2	<u>Yds</u> 29 48	TD 0 0	Lng 17 24	
Interceptions Reese Klenke	<u>No</u> 1	<u>Yds</u> 0	<u>TD</u> 0	<u>Avg</u> 0.0			<u>Interceptions</u>	<u>No</u>	<u>Yds</u>	<u>TD</u>	<u>Avg</u>	



By Chris Cron Coldwater Football Statistician

2009 Issue 14

November 30, 2009

We're Going To Canton! Cavs Advance to D5 Final

The Coldwater Cavaliers advanced to the Division 5 State Championship game on the strength of a 35-24 victory over the Patriots of Patrick Henry.

As the final minute expired off the fourth quarter clock the Coldwater stands began the traditional refrain heard all around the west side of the state of Ohio at this time of year;

M-A-C, M-A-C, M-A-C!

Also, Delphos St. John defeated Marion Local to advance to the Division 6 State Championship game as well. So the MAC chant will be heard in Stark County one again.

This was the first ever meeting between the Coldwater and PH and the fifth time PH has met an MAC school. They have yet to defeat an MAC team.

After two difficult over time games to Anna and St. Henry many wondered if the Cavaliers had any gas left to face the AP #I Patriots. The defenses controlled most of the first half but both teams capitalized on turnovers to start the scoring.

With just under three minutes remaining in the first quarter Coldwater's Keith Wenning hit is favorite target of late, Reese Klenke with an 11 yard strike to give the Cavs a 7-0 lead.

Patrick Henry responded less than 3 minutes later as Luke George dove in from 2 yards to knot the score at 7-7.

The teams battled the rest of the quarter, but Patrick Henry was able to use up the last 6 minutes of the second quarter to drive 61 yards in 15 plays and kick a 25 yard field goal to take a 10-7 lead going into the half time break.

In the Anna and St. Henry games Coldwater was rather sluggish during the first three quarters. But this team, which has played in 12 playoff games in the past three seasons, know how to kick it in when the have to.

This week they did not wait until the fourth quarter (or overtime) to assert themselves and take control of the game. This time they started on the first play of the second half as Wenning found Klenke on a 46 yard pass over the middle to move the ball to the Patriots 27 hard line. On the next play Wenning hit Adam Rammel with a 27 yard pass to give the Cays the lead.

Later Aaron Rammel scored from the 2 to make the score 21-10 after three quarters.

On the first play of the final quarter Wenning found Kurt Schoenheer on the right side and after a nifty move Kurt outran Luke George for a 47 yard score. Kurt caught another pass on Coldwater's next possession this time for a 30 yard score.

Patrick Henry responded to both of those touchdowns with scores of their own, but they were just playing catch up. Final score Coldwater 35 Patrick Henry 24.

Wenning has another big night going 26 of 35 for 325 yards and four touchdowns. Klenke caught 6 balls for 108 yards, Schoenherr snagged five for 93 yards and Adam Rammel added another 84 yards on 9 receptions.

Of Wenning Patrick Henry coach Bill Inselmann said, "That Wenning, he's a load. With great players who make great plays, you're going to win.

The Cavalier defense contained Northwest District co-player of the year Justin Buenger allowing him to rush for only 23 yards. He and been averaging over 100 yards per game.

Luke George was the standout performer for PH. He rushed for III yards and added another 188 through the air.

Individual Statistics

Rushing Yards	Car	<u>Y ds</u>
Wenning, Keith	176	959
Rammel, Aaron	68	313
Westerheide, Kurt	30	140
Wermert, Ross	24	122
Pohl, Jacob	19	109
Klosterman, Drew	33	97
Bettinger, Ethan	16	50
Otten, Brady	10	47
Muhlenkamp, Troy	2	21
Schmackers, Eric	3	8
Rammel, Adam	2	8
Gillis, Dustin	4	5
Bruns, Austin	- 1	3
Klenke, Reese	2	-3

Receiving	Cat	Yds
Rammel, Adam	68	797
Klenke, Reese	53	75 I
Schoenherr, Kurt	44	590
Paynter, Colin	35	533
Wermert, Ross	16	207
Rammel, Aaron	10	130
Feltz, Andrew	8	122
Westerheide, Kurt	13	81
Pohl, Jacob	8	38
Wenning, Keith	I	23
Otten, Brady	2	20
Welsch, Craig	2	-11
Kaup, Nate	1	3

Passing
Wenning, Keith
254-368-3222 yds 37 TD, 11 INT

Scoring	Pts
Wenning, Keith	74
Rammel, Aaron	66
Rammel, Adam	66
Klenke, Reese	62
Otten, Troy	57
Wermert, Ross	36
Westerheide, Kurt	36
Schoenherr, Kurt	31
Paynter, Colin	18
Feltz, Andrew	12
Pohl, Jacob	12
Klosterman, Drew	6
Otten, Brady	6

PAT Kicking	
Otten, Troy	54-61

Punting	Punts	- A	verage
Wenning, K	eith	39	9 - 38.0

Kickoff	Kicks	- Average
Schoenherr,	Kurt	39 - 45.6
Wenning, Ke	ith	40 - 46.9

Bits and Pieces:

- ♦ Keith Wenning has been racking up the stats and honors this season. He needs 41 yards to achieve 1000 yards rushing. His 37 touchdown passes rank 17th all time in the state of Ohio. His 3222 yard passing are 27th all time in Ohio. He was voted first team all MAC at quarterback and punter, is the D5 Northwest District Co-Player of the Year. Look for Keith to appear on the All-Ohio honors to be released on December 2nd.
- ♦ Coach Reed's career record now stands at 283-125-1. His next victory will put him in a 11th place tie with St. Mary's legend Skip Baughman in the Ohio high school football record book.
- ♦ Since 2000 no team in Ohio has won more games than Coldwater which has 122 victories and two state titles.
- ♦ As you know, Coach Reed will begin his cancer treatments on December 7. I will be sending out email updates on how he is doing to those who want to be included. You can email me at chris.cron@thecrons.net if you want to be included.
- ♦ This will be the last Cavalier Weekly for the 2009 season. Thanks again to all of you who read and pass along these pages. You can see all of this seasons Cavalier Weekly on the CavFootball.com website. Thanks to Mike Spriggs for posting our stats there each week too!

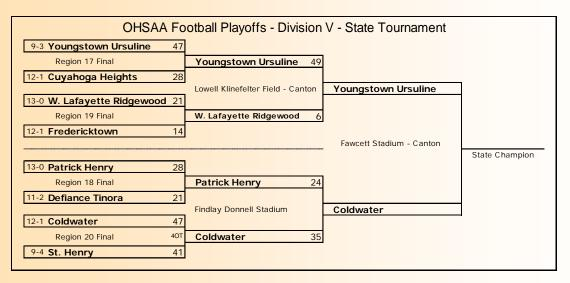


For complete game stats, photos and game video highlights checkout



By Chris Cron Coldwater Football Statistician

> 2009 Issue 14 November 30, 2009



Its Coldwater vs Youngstown Ursuline

The Coldwater Cavaliers will represent the Midwest Athletic Conference at the OHSAA State Football Finals for the fifth time in school history. Their opponent will be a familiar one too. Once again Coldwater will a team from Youngstown, the Irish of Ursuline.

These two teams will provide book ends to the first decade of the 21st century as they last met on a snowy afternoon in the 2000 state final which Ursuline won 49-37. The Cavaliers will hope to avenge that game and win their third state title in five tries.

Ursuline has made 3 state final appearances and won it all in 2000 and 2008. Coldwater is two for four as they won titles in 2006 and 2007.

Through twelve games this season, Ursuline has complied these stats. Paul Kempe is 90 of 165 passing for 1621 yards good for 13 touchdowns with 8 interceptions. Their leading rusher is Allen Jones who has 2006 on 243 carries and 27 touchdowns. Ursuline is primarily a rushing team as 15 other rushers have complied just over 1300 yards and 18tds. Kempe passes have found Akise Teague for 779 yards and 5 TDs, Chris Collins (428-4) and Nico Irizarry (174-2). Trevor Smith leads the defense with 111 tackles and 2 sacks. Dawalyn Harper (86), Jesse Curry (85) and Greg Demario (66) are the other leading defenders.

Statistical Comparison

	Coldwater	Urusline
Rushing Yards	1815	3362
Attempts	399	475
Average	4.5	7.1
Passing Yards	3297	1641
Completions	259	91
Attempts	382	167
Average per Att	8.6	9.8
Average per Comp	12.7	18.0
Total Offensive Yards	5112	5003
Total Plays	781	642
Average per Play	6.5	7.8
Total Turnovers	22	8
Interceptions	12	8
Fumbles	16	n/a
Lost	10	n/a

Youngstown Urusine Irish - 2009 Results

Loc	Opponent	Sc	ore	Opp Div	Opp Rec
Α	Columbus St. Charles	W	46-22	6	5-5
Н	Central Catholic (Pittsburgh, PA)	L	22-49	4	7-2
Α	Mentor Lake Catholic	L	21-35	5	9-1
Α	Bedford	W	42-13	5	2-8
Α	Aquinas (Louisville, OH)	W	50-7	4	3-7
Н	Canton Central Catholic	W	47-19	5	2-8
Н	Akron Buchtel	W	35-0	3	7-3
Α	Cardinal Mooney	L	22-27	5	10-0
Н	St. Vincent-St. Mary	W	38-24	4	6-4
Α	Garfield Heights Trinity	W	28-0	4	7-3
Α	Columbiana Crestview	W	48-14	5	9-1
Α	Cuyahoga Heights	W	47-28	5	10-0
Α	Ridgewood	W	48-6	5	10-0



Coldwater vs Patrick Henry

November 27, 2009 at Donnell Stadium - Findlay Final Statistics



Score by Quarters

	1	2	3	4	Final
Coldwater	7	0	14	14	35
Patrick Henry	0	10	0	14	24

Team Statistics

		<u>Coldwater</u>	Patrick Henry
	First Downs	18	18
	by Run	5	9
	by Pass	13	9
Offensive	by Penalty	0	0
	Rushes - Yards	21-77	36-133
	Passes Comp - Att - Yds - Int	26-32-325-1	16-29-207-1
	Total Offensive Plays - Yards	53-402	65-340
	Punt Returns - Avg - Long	2-4-7	0-0-0
Kicking Game	Kickoff Returns - Avg - Long	5-7-12	6-15-19
Ricking Gaine	Field Goals Made - Att - Long	0-0-0	1-1-25
	Punts - Average - Long	1-36-36	3-32-35
	Interceptioned By	1	1
Turnovers	Fumbles - Lost	1-1	2-1
	Penalties - Yards	4-20	3-21

<u>Team</u>	<u>Time</u>	Qtr	Scoring Play	Conversion	PL-Yds	Score
Coldwater	02:54	1	Reese Klenke 11 yd pass from Keith Wenning	Troy Otten kick good	12-57	7 - 0
Patrick Henry	11:07	2	Luke George 2 yd run	Luke Creager kick good	6-37	7 - 7
Patrick Henry	00:04	2	Luke Creager 25 yd field goal		15-86	7 - 10
Coldwater	10:50	3	Adam Rammel 27 yd pass from Keith Wenning	Troy Otten kick good	2-63	14 - 10
Coldwater	06:17	3	Aaron Rammel 2 yd run	Troy Otten kick good	9-65	21 - 10
Coldwater	11:48	4	Kurt Schoenherr 47 yd pass from Keith Wenning	Troy Otten kick good	9-89	28 - 10
Patrick Henry	09:54	4	Justin Buenger 33 yd pass from Luke George	Luke Creager kick good	6-65	28 - 17
Coldwater	07:31	4	Kurt Schoenherr 30 yd pass from Keith Wenning	Troy Otten kick good	7-73	35 - 17
Patrick Henry	03:43	4	Luke George 9 yd run	Luke Creager kick good	11-75	35 - 24

Individual	Statistics
------------	-------------------

C	oldw	otor					Statistics	Patrick	Honry	,			
Rushing	Att	Yds	TD	La	Avg		Rushing		Yds	TD	l a	Avg	-
Reese Klenke	2	-3	0	<u>Lg</u> -1	-1.5		Luke George	<u>Att</u> 22	111	2	<u>-9</u> 14	5.0	
Keith Wenning	12	64	0	11	5.3		Justin Buenger	13	23	0	13	1.8	
Aaron Rammel	6	16	1	5	2.7		Team	13	-1	0	-1	-1.0	
Brady Otten	1	0	0	0	0.0		i C aiii	,	- 1	U	- 1	-1.0	
Drady Otteri	ļ	Ü	Ü	Ü	0.0								
<u>Passing</u> Keith Wenning	<u>Att</u> 32	Cmp 26	<u>Int</u> 1	<u>Yds</u> 325	<u>TD</u> 4	<u>Lng</u> 47	<u>Passing</u> Luke George Kasey Spence	<u>Att</u> 25 4	Cmp 14 2	<u>Int</u> 1 0	<u>Yds</u> 188 19	TD 1 0	43
Receiving	<u>Cat</u>	<u>Yds</u>	<u>TD</u>	<u>Lng</u>	Avg		Receiving	<u>Cat</u>	<u>Yds</u>	<u>TD</u>	<u>Lng</u>	Avg	
Kurt Schoenherr	5	93	2	47	18.6		Justin Buenger	5	85	1	43	17.0	
Reese Klenke	6	108	1	46	18.0		Kasey Spence	3	42	0	23	14.0	
Colin Paynter	2	14	0	10	7.0		Dylan Tonjes	4	44	0	16	11.0	
Kurt Westerheide	1	7	0	7	7.0		Aaron George	2	17	0	9	8.5	
Adam Rammel	9	84	1	27	9.3		Luke George	2	19	0	10	9.5	
Jacob Pohl	1	2	0	2	2.0								
Aaron Rammel	1	6	0	6	6.0								
Brady Otten	2	20	0	12	10.0								
Punting Keith Wenning	<u>No</u> 1	<u>Yds</u> 36	<u>Avg</u> 36	<u>Lng</u> 36	Blk 0		<u>Punting</u> Greg Smith	<u>No</u> 3	<u>Yds</u> 97	<u>Avg</u> 32.3	<u>Lng</u> 35	Blk 0	
<u>Kickoffs</u> Keith Wenning	<u>No</u> 6	<u>Yds</u> 278	<u>Avg</u> 46.3	<u>Lng</u> 54	Blk 0		<u>Kickoffs</u> Luke Creager	<u>No</u> 5	<u>Yds</u> 156	<u>Avg</u> 31.2	<u>Lng</u> 42	Blk 0	
Punt Returns Ross Wermert	<u>No</u> 1	<u>Yds</u> 7	<u>TD</u> 0	<u>Lng</u> 7			Punt Returns	<u>No</u>	<u>Yds</u>	<u>TD</u>	<u>Lng</u>		
Adam Rammel	1	0	0	0									
Kick Returns Ross Wermert	<u>No</u> 2	<u>Yds</u> 21	<u>TD</u> 0	<u>Lng</u> 12			Kick Returns Bill Miller	<u>No</u> 4	<u>Yds</u> 72	<u>TD</u> 0	<u>Lng</u> 19		
Kyle Post	2	15	0	10			Justin Buenger	1	14	0	14		
Steve Muhlenkamp	1	0	0	0			Lucas Rosebrook		5	0	5		
Interceptions Aaron Rammel	<u>No</u> 1	<u>Yds</u> 0	<u>TD</u> 0	<u>Avg</u> 0.0			<u>Interceptions</u> Luke George	<u>No</u> 1	<u>Yds</u> 2	<u>TD</u> 0	<u>Avg</u> 2.0		



By Chris Cron Coldwater Football Statistician

2009 Issue 15

August 15, 2010

Special Edition: 2009 Wrap Up

Now that we have had a few days to recover from a disappointing trip to Canton which saw the Cavaliers run into a buzz saw called Youngstown Ursuline, we decided to take a few moments and look back on what has been a fantastic football season at Coldwater.

First, despite the final score there were a few good things that happened at Canton. Quarterback Keith Wenning 414 passing yards ranks fifth all time in all divisions for a championship game. With 3636 total yards, Keith ranks 17th all time in Ohio for passing yards in a season and his 40 touchdown passes puts him in a tie for 13th plays in the TDs per season list.

Adam Rammel caught 14 passes which places him first among all receivers in Division V for receptions in a championship game.

And the 80 points scored by Coldwater and Ursuline now ranks first all time for a Division V championship game.

Looking back at a entire season that saw 820 teams compete in football only 12 teams finished with 13 or more wins including Coldwater

Soon a State Finalist banner will be hung in The Palace, it will be Coldwater's 49th such banner.

The 18 members of the Class of 2010 are among Coldwater's finest. In four years they compiled a record of 50-5 including 31-2 in the MAC.

This season marks the end of the first decade of the 21st century. It also saw the Cavaliers achieve 123 wins which is the most victories among any Ohio school. The Cavs were only defeated 15 times in the last 10 years too. Also Coldwater is the only program to record at least 10 victories in each season of the decade.

The Cavaliers have been the the playoffs for 13 straight seasons and 14 of the last 15.

All of this success can be traced back to the standout leadership of Coach John Reed. He just completed is 15 season at the helm and his record here stands at 168-31 which is an average of II wins per season. He leads all MAC coaches with 9 league titles.

Coach Reed is 2 for 5 in state finals and has a overall playoff record of 37-12. And finally his career record is 283-126-1.

Coach Reeds spread offense has averaged 33 points per game, been shutout only twice and held to 7 points or less just 9 times.

One key to Coldwater's long history of success has been the job Coach Tim Hoying has done as defensive coordinator. In the past 15 seasons the Cavalier defense has only given up an average of 13 points per game, posted 41 shutouts and held opponents to 7 points or less 92 times.

We finish with a look at all this seasons individual stats.

Individual Statistics

Rushing	Car	Yds
Wenning, Keith	193	1012
Rammel, Aaron	69	315
Westerheide, Kurt	30	140
Wermert, Ross	24	122
Pohl, Jacob	20	111
Klosterman, Drew	36	100
Otten, Brady	12	56
Bettinger, Ethan	16	50
Muhlenkamp, Troy	2	21
Rammel, Adam	3	15
Schmackers, Eric	3	8
Gillis, Dustin	4	5
Bruns, Austin	- 1	3
Klenke, Reese	2	-3
Receiving	Cat	Yds
Rammel, Adam	82	925

Receiving	Cat	Yds
Rammel, Adam	82	925
Klenke, Reese	61	834
Schoenherr, Kurt	54	713
Paynter, Colin	37	550
Wermert, Ross	16	207
Rammel, Aaron	12	150
Feltz, Andrew	8	122
Westerheide, Kurt	13	8
Pohl, Jacob	- 11	66
Otten, Brady	3	28
Wenning, Keith	I	23
Welsch, Craig	2	- 11
Kaup, Nate	ı	3

Passing
Wenning, Keith
294-424-3629 yds 40 TD, 12 INT
Bettinger, Ethan
3-10-25 yds INT
Rammel, Adam
I-2-27 yds ITD, I INT
Klosterman, Drew
I-I-23 yds, ITD
Paynter, Colin
0-1-0 yds

Scoring	Pts
Wenning, Keith	74
Wenning, Keith	80
Rammel, Adam	72
Klenke, Reese	68
Rammel, Aaron	66
Otten, Troy	58
Schoenherr, Kurt	37
Wermert, Ross	36
Westerheide, Kurt	36
Paynter, Colin	18
Feltz, Andrew	12
Pohl, Jacob	12
Klosterman, Drew	6
Otten, Brady	6

Individual Statistics

Tackles	Total		oss Sacks
Jacob Pohl	144	7	4.5
Brady Otten	107	4	
Keith Uhlenhake	102	16	11.5
Kurt Westerheide	100	14	8.0
Aaron Rammel	97	6	3.0
Steve Muhlenkamp	65	4	4.5
Eric Lefeld	58	8	3.0
Ross Wermert	56	- 1	
Reese Klenke	53	- 1	
Adam Rammel	40		
Josh Schlarman	37	5	2.5
Kyle Post	34		0.5
Andrew Feltz	33		
Keith Wenning	30	- 1	
Colin Paynter	29		
Dustin Gillis	23	4	2.5
Jordan Chapin	21		
Kurt Schoenherr	14		
Adam Alig	- 11	- 1	1.0
Brad Sanning	10	- 1	
Brad Gilliland	9		
Ryan Seas	9	- 1	
Drew Klosterman	7	- 1	1.0
Eric Schmackers	6		
Nick Gilliland	6		
Aaron Mestemaker	. 4		
Caleb Siefring	4		
Alex Pax	3		
Alex Stammen	3		
Cody Homan	3		
Craig Welsch	3		
Jordan Klosterman	2	- 1	
Keith Buening	2	Ĺ	
Mark Brunet	2		
Nate Kaup	2		
Zach Gerlach	2	- 1	1.0
Brandon Berger	ī	•	
Isaac Dippold	i		
isaac Dippoid			
PAT Kicking			
Otten, Troy		54-61	
Schoenherr		2-1	
Field Goals			
	2 for 21	vards	

Schoennerr	2-1
Field Goals	
Otten, Troy	I-2 for 21 yards

runts	runts	 Average
Wenning, Kei	41 - 38.6	
Dickman, Zac	3 - 24.7	
Kickoffs	Kicks	- Average
Schoenherr, K	39 - 45.6	
Wenning, Kei	th	45 - 46.7

Bergman, Kyle

For complete game stats, photos and game video highlights checkout





Game Results

Kenton	W	29	-	26	
@ Benjamin Logan	W	41	-	7	
Versailles	W	25	-	14	
@ Marion Local	W	42	-	19	
Anna	W	27	-	13	
@ Parkway	W	48	-	14	
St. Henry	W	17	-	0	
@ St. Johns	L	20	-	27	
Minster	W	35	-	0	
@ New Bremen	W	47	-	6	
Hamilton Badin	W	41	-	0	
Anna	W	28	-	21	1 OT
St. Henry	W	47	-	41	4 OT
Patrick Henry	W	35	-	24	
Youngstown Ursuline	L	25	-	55	

Team Statistics

Score by Quarters	<u>1</u>	<u>2</u>	<u>3</u>	<u>4</u>	<u> </u>	<u>Total</u>	<u>Avg</u>
Coldwater	152	192	68	62	33	507	33.8
Opponents	19	98	62	68	20	267	17.8

	Cold	water	<u>Oppo</u>	<u>nents</u>
<u>Offensive</u>	<u>Season</u>	<u>Average</u>	<u>Season</u>	<u>Average</u>
First Downs	272	18	212	14
Rushing	105	7	88	6
Passing	156	10	109	7
Penalty	11	1	15	1
Rushing Yards	1891	126	1585	106
Attempts	424	28	478	32
Average	4.5	4.5	3.3	3.3
Passing Yards	3704	247	2370	158
Completions	299	20	211	14
Attempts	438	29	394	26
Interceptions	14	0.9	14	0.9
Average per Att	8.5	8.5	6.0	6.0
Average per Comp	12.4	12.4	11.2	11.2
Total Offensive Yards	5595	373	3955	264
Total Plays	862	57	872	58
Average per Play	6.5	6.5	4.5	4.5
<u>Turnovers</u>				
Total Turnovers	25	2.1	25	2.3
Interceptions	14	0.9	14	0.9
Fumbles	17	1.1	22	1.5
Lost	11	0.7	11	0.7
Penalties	72	5	71	5
Yards	601	40	569	38





Individual Statistics

Rushing	Att	Yds	TD	Lng	Avg	Punts	No	Yds	Avg	Lng	<u>Blk</u>
1 Schmackers, Eric	3	8	0	3	2.7	5 Wenning, Keith	41	1581	38.6	61	0
3 Rammel, Aaron	69	315	7	68	4.6	33 Dickman, Zach	3	74	24.7	32	0
5 Wenning, Keith	193	1012	12	75	5.2	Totals	44	1655	37.6	61	0
6 Rammel, Adam	3	15	0	7	5.0						
8 Wermert, Ross	24	122	3	31	5.1	<u>Kickoffs</u>	No	<u>Yds</u>	Avg	<u>Lng</u>	
11 Bruns, Austin	1	3	0	3	3.0	4 Schoenherr, Kurt	39	1777	45.6	60	
12 Bettinger, Ethan	16	50	0	19	3.1	5 Wenning, Keith	45	2102	46.7	57	
17 Muhlenkamp, Troy	2	21	0	18	10.5	62 Bergman, Kyle	2	80	40	43	
21 Klenke, Reese	2	-3	0	-1	-1.5	Totals	86	3959	46	60	
22 Pohl, Jacob	20	111	2	28	5.6						
31 Otten, Brady	12	56	0	17	4.7	Punt Returns		<u>No</u>	<u>Yds</u>	<u>TD</u>	<u>Lng</u>
34 Klosterman, Drew	36	100	1	15	2.8	4 Schoenherr, Kurt		0	0	0	0
42 Gillis, Dustin	4	5	0	3	1.3	6 Rammel, Adam		9	34	0	26
47 Westerheide, Kurt	30	140	2	35	4.7	8 Wermert, Ross		22	189	0	44
Totals	415	1955	27	75	4.7	16 Paynter, Colin		3	25	0	16
						Totals		34	248	0	44
<u>Passing</u>	<u>Att</u>	<u>Cmp</u>	<u>Int</u>	<u>Yds</u>	<u>TD</u>						
5 Wenning, Keith	424	294	12	3629	40	Kick Returns		No	Yds	<u>TD</u>	<u>Lng</u>
6 Rammel, Adam	2	1	1	27	1	1 Schmackers, Eric		1	21	0	21
12 Bettinger, Ethan	10	3	1	25	0	3 Rammel, Aaron		10	226	1	94
16 Paynter, Colin	1	0	0	0	0	4 Schoenherr, Kurt		1	20	0	20
34 Klosterman, Drew	1	1	0	23	1	5 Wenning, Keith		1	5	0	5
Totals	438	299	14	3704	42	6 Rammel, Adam		5	76	0	19
						8 Wermert, Ross		11	214	1	95
Receiving	<u>Cat</u>	<u>Yds</u>	<u>TD</u>	<u>Lng</u>	<u>Avg</u>	16 Paynter, Colin		5	90	0	24
3 Rammel, Aaron	12	150	1	49	12.5	22 Pohl, Jacob		1	0	0	0
4 Schoenherr, Kurt	54	713	6	50	13.2	28 Schramm, Christian		1	20	0	20
5 Wenning, Keith	1	23	1	23	23.0	31 Otten, Brady		1	0	0	0
6 Rammel, Adam	82	925	14	57	11.3	34 Klosterman, Drew		2	13	0	8
8 Wermert, Ross	16	207	2	35	12.9	54 Post, Kyle		3	15	0	10
14 Kaup, Nate	1	3	0	3	3.0	55 Muhlenkamp, Steve		1	0	0	0
16 Paynter, Colin	37	550	3	85	14.9	Totals		43	700	2	95
20 Feltz, Andrew	8	122	1	35	15.3						
21 Klenke, Reese	61	834	10	46	13.7	<u>Interceptions</u>		<u>No</u>	<u>Yds</u>	<u>TD</u>	<u>Avg</u>
22 Pohl, Jacob	11	66	0	16	6.0	3 Rammel, Aaron		2	0	0	0.0
31 Otten, Brady	3	28	0	12	9.3	5 Wenning, Keith		2	22	0	11.0
47 Westerheide, Kurt	13	81	4	15	6.2	8 Wermert, Ross		1	19	0	19.0
81 Welsch, Craig	2	11	0	6	5.5	10 Pax, Alex		1	7	0	7.0
Totals	301	3713	42	85	12.3	16 Paynter, Colin		1	0	0	0.0
		_				20 Feltz, Andrew		1	57	1	57.0
		Ts.		eld Goa		21 Klenke, Reese		3	12	0	4.0
Kicking		Cmp		Made		31 Otten, Brady		1	38	1	38.0
18 Otten, Troy	64	55	2	1	21	34 Klosterman, Drew		1	0	0	0.0
4 Schoenherr, Kurt	2	1				43 Siefring, Caleb		1	0	0	0.0
Totals	66	56	2	1	21	Totals		14	155	2	11.1





Individual Scoring

Name	TDs Run	TDs Rec	TDs Kick	TDs Punt	TDs INT	TDs Fum	PATs (2)	PATs (1)	FGs	Safety	Totals
Wenning, Keith	12	1					1				80
Rammel, Adam		12									72
Klenke, Reese		10				1	1				68
Rammel, Aaron	6	4	1								66
Otten, Troy								55	1		58
Schoenherr, Kurt		6						1			37
Wermert, Ross	3	2	1								36
Westerheide, Kurt	2	4									36
Paynter, Colin		3									18
Feltz, Andrew		1			1						12
Pohl, Jacob	2										12
Klosterman, Drew	1										6
Otten, Brady					1						6
											0
											0
Totals	26	43	2	0	2	1	2	56	1	0	507





Individual Defensive Statistics

<u>Tackles</u>	1st Hit	2nd Hit	Total Tackles	For Loss	QB Sack	Caused Bad Pass	Broke-up Pass	Caused Fumble	Recovered Fumble	Blocked Kick
Jacob Pohl	87	57	144	7	4.5	2	1	3		
Brady Otten	52	55	107	4			2	1	1	
Keith Uhlenhake	60	42	102	16	11.5	2	1	1	1	
Kurt Westerheide	66	34	100	14	8.0	5	5	1		
Aaron Rammel	63	34	97	6	3.0	2	6	2		
Steve Muhlenkamp	41	24	65	4	4.5		1	1	2	
Eric Lefeld	39	19	58	8	3.0	5	1	1		
Ross Wermert	38	18	56	1			2	1		
Reese Klenke	33	20	53	1			5	1		
Adam Rammel	34	6	40				22	1		
Josh Schlarman	20	17	37	5	2.5		2		1	
Kyle Post	17	17	34		0.5	1	1		1	
Andrew Feltz	21	12	33				5			
Keith Wenning	21	9	30	1			1		1	
Colin Paynter	22	7	29				4		1	
Dustin Gillis	15	8	23	4	2.5					
Jordan Chapin	15	6	21							
Kurt Schoenherr	10	4	14			1				
Adam Alig	6	5	11	1	1.0	1				
Brad Sanning	3	7	10	1						
Brad Gilliland	6	3	9					1		
Ryan Seas	5	4	9	1						
Drew Klosterman	6	1	7	1	1.0				1	
Eric Schmackers	5	1	6							
Nick Gilliland	1	5	6							
Aaron Mestemaker	3	1	4				1			
Caleb Siefring	3	1	4							
Alex Pax	3		3				1			
Alex Stammen	1	2	3							
Cody Homan	2	1	3			1				
Craig Welsch	2	1	3							
Jordan Klosterman	1	1	2	1						
Keith Buening	1	1	2	1						
Mark Brunet	2		2							
Nate Kaup	1	1	2				1			
Zach Gerlach	1	1	2	1	1.0					
Brandon Berger		1	1							
Isaac Dippold		1	1							
Seth Meyer		1	1							





Post Season Honors

All MAC

Offensive Team First Team

Sr Adam Rammel Receiver
Sr Keith Wenning Punter
Sr Eric Lefeld Tackle
Sr Keith Wenning Quarterback

Defensive Team First Team

Sr Keith Uhlenhake End
Sr Eric Lefeld End
Jr Kurt Westerheide Lineman
Sr Jake Pohl Linebacker
Sr Adam Rammel Cornerback

Offensive Team Second Team Sr Adam Alig Guard

Defensive Team Second Team

Jr Aaron Rammel Linebacker

Honorable Mention

Steve Muhlenkamp Brady Otten Colin Painter

All Northwest District

Co-Offensive Player of the Year

Sr Keith Wenning Quarterback

First Team Offense

Sr Adam Rammel Receiver Sr Eric Lefeld Lineman

First Team Defense

Sr Keith Uhlenhake End

Second Team Defense

Jr Kurt Westerheide Lineman Sr Jacob Pohl Linebacker

Honorable Mention

Sr Adam Alig Offensive Lineman
Jr Aaron Rammel Linebacker

All Ohio Division 5

Offensive Team First Team

Sr Adam Rammel End
Sr Keith Wenning Quarterback
Sr Eric Lefeld Lineman

Defensive Team First Team

Sr Keith Uhlenhake Lineman
Co-Offensive Player of the Year

Sr Keith Wenning Quarterback

Dayton Daily News All Area Team D5 & D6

Offensive Team First Team

Sr Keith Wenning Quarterback
Sr Adam Rammel Receiver
Sr Eric Lefeld Lineman

Defensive Team First Team

Sr Keith Uhlenhake Lineman Jr Kurt Westerheide Lineman Sr Jake Pohl Linebacker

JJ Huddle & Ohio High Magazine

Offensive Player of the Year

Sr Keith Wenning Quarterback

First Team Offense

Sr Keith Wenning Quarterback

Special Mention

Sr Adam Rammel Receiver

Co-Coach of the Year

John Reed

Other Items of Interest



This yearbook is a culmination of items gathered during the season represented.

As with any work, errors are possible but unintentional.

Should you discover errors of consequence which would warrant correction please contact the author at chris.cron@thecrons.net.

Be sure to include the title of this document, the page number on which the error appears and a description of the error.

If the error is one of a factual nature, it would be appreciated if factual documentation were provided.